



## Loyalty KPI Dashboard



Number of Customer  
Registered in CY23

1000

No. of Transactions  
Unit in FY23

5508

Total Points Earned  
Everyday Rewards

874K

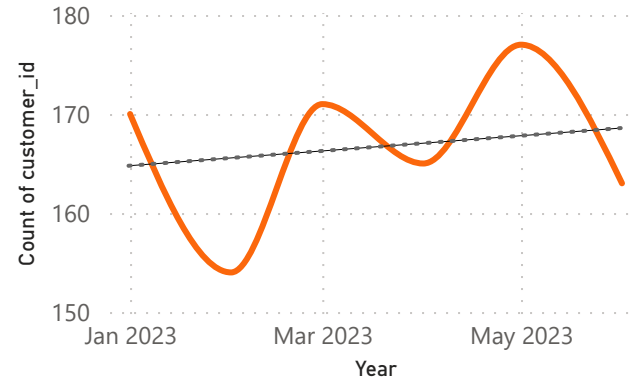
Total Points Redeemed  
Everyday Rewards

42K

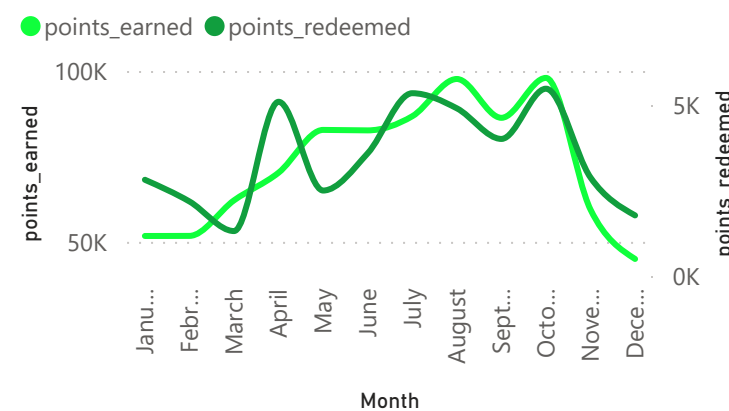
Transaction Amount  
in AUD

876K

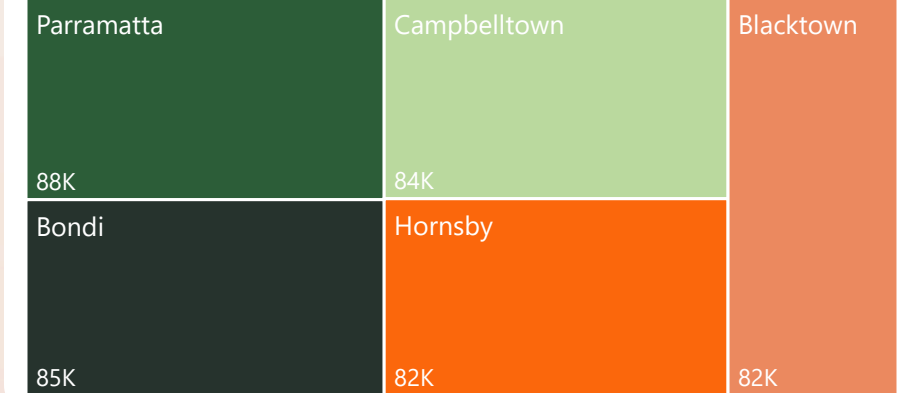
### Customer Registration



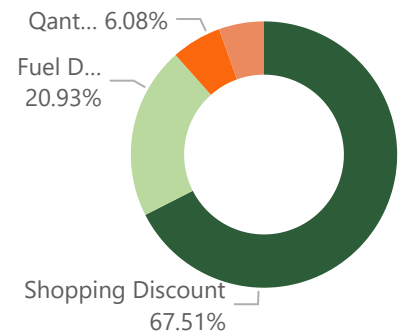
### Points By Time



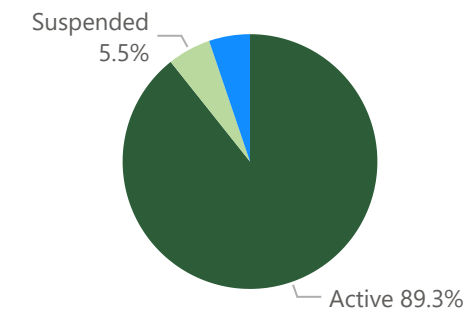
### Points Earned By Store Location



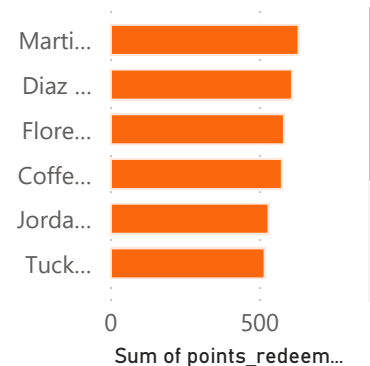
### Points Redeemed Type



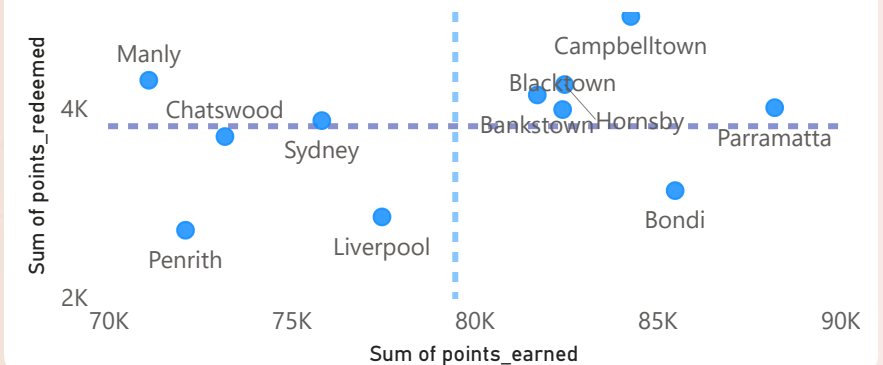
### Customer Membership Status



### Top 10 Redeemer's



### Point Earned Vs Point Redeemed





## Loyalty KPI Dashboard

# Campbelltown



% of Point Redeemed

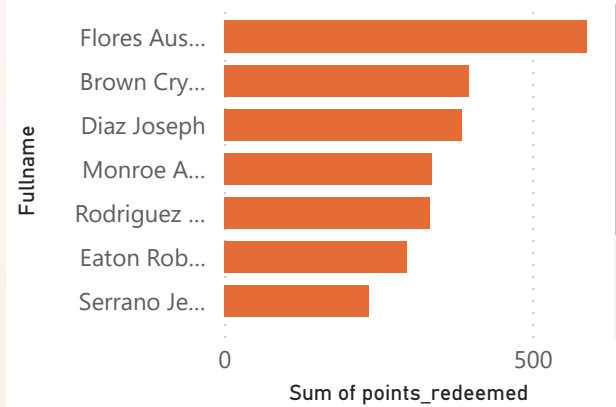
5.90%✓

Goal: 4.79% (+23.1%)

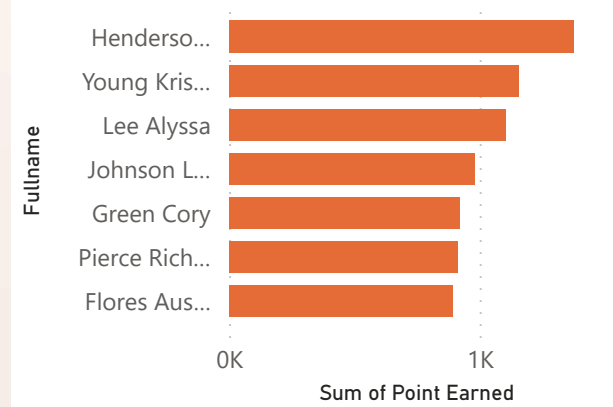
4.79%

Point redemption threshold

Sum of Point Redeemed



Sum of Point Earned



In this store, [Campbelltown](#), [Henderson John](#) is the highest point earner. [Flores Austin](#) has redeemed the most points.

The this store has [great](#) redemption compared to all the store in the country.

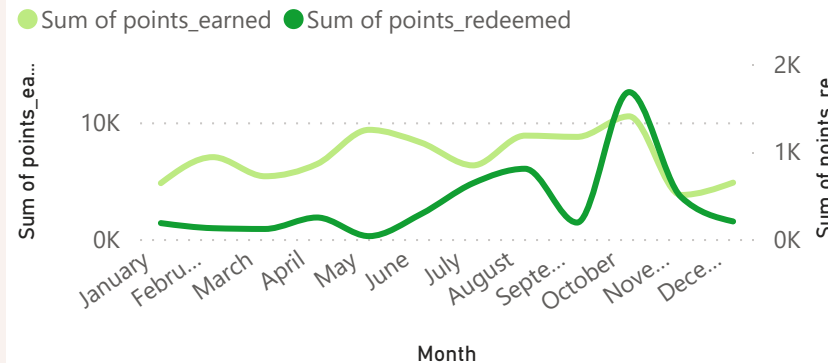
9.62%

Market Share of the Point Earned

11.87%

Market Share of the Point Redeemed

Points Earned and Redeemed





## Loyalty KPI Dashboard



# Henderson John

Total Points Earned

1670

% of Point Redeemed

12.87%

Registration Date

Tuesday, 10  
January  
2023

The favorite type of redemption for **Henderson John** is **Shopping Discount**. The highest number of points redeemed is in the month of **February 2024**. The number of store visited are **10**.

Total points Redeemed

215

Threshold points redeemed

4.79%

Redemption Type



Shopping Discount  
100%

Locationwise Transactions

Store Location	Transaction Count
Campbelltown	4
Chatswood	2
Parramatta	2
Blacktown	1
Hornsby	1

Points Earned and Redeemed Over Time

