

Chandan Co-Operative Thrift & Credit Society Ltd: - 2025-2026

File Master Transaction Accounts Statement Reports Open Windows Backup Admin Exit New Year Test

Member's Details

General Photo & Opening Balance Monthly Deduction

Opening Balance

Share 0 Dr

CD 0 Dr

Bank Details

Name

Payable At

Account No.

Status

Date

Photo & Signature

Member Photo

Member Signature

Load Picture Load Signature

Save Close Clear Print

admin

Chandan Co-Operative Thrift & Credit Society Ltd: - 2025-2026

File Master Transaction Accounts Statement Reports Open Windows Backup Admin Exit New Year Test

Member's Details

General Photo & Opening Balance Monthly Deduction

Deductions

Share 0

Withdrawal 0

G Loan Instalment 0

E Loan Instalment 0

Photo & Signature

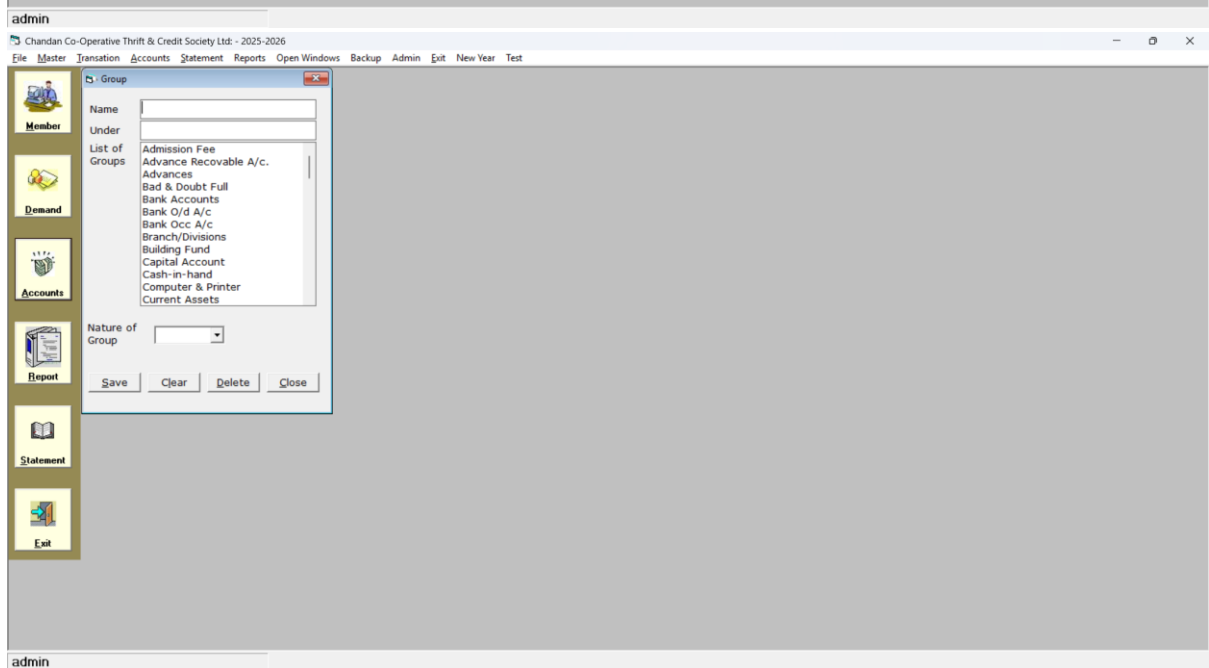
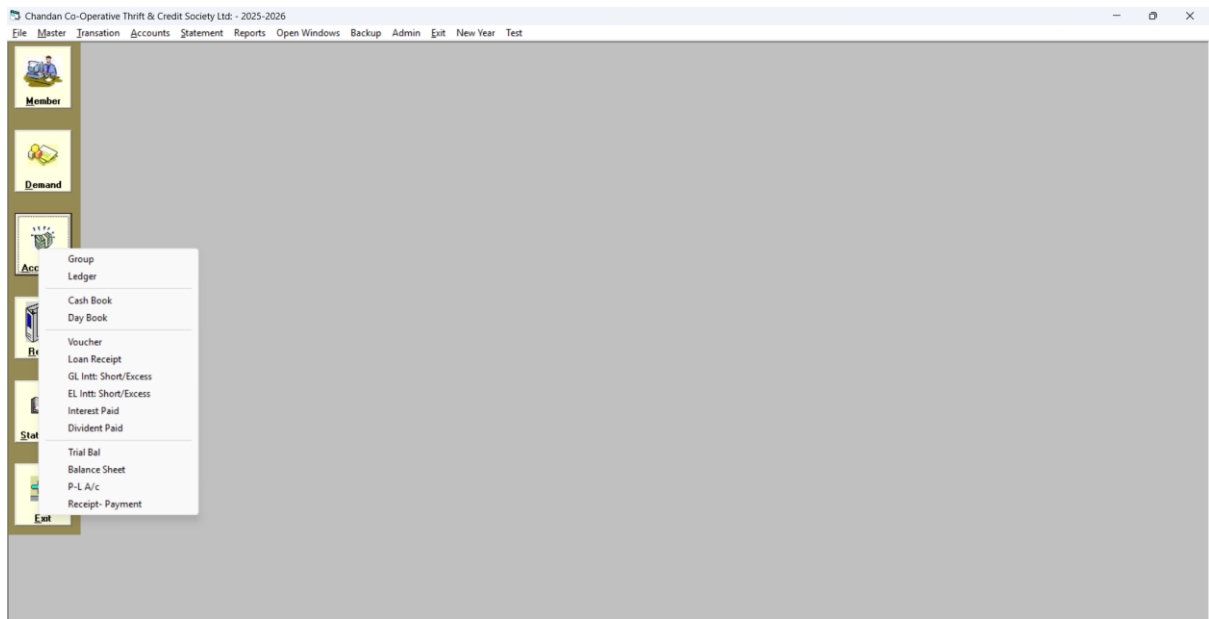
Member Photo

Member Signature

Load Picture Load Signature

Save Close Clear Print

[illegible]



The screenshot displays the 'Cash Book' window of the Chandan Co-Operative Thrift & Credit Society Ltd. software. The window title is 'Cash Book'. It features a 'Date' input field at the top left. Below it is a table with the following columns: 'Voc No.', 'Voc Type', 'Particulars', 'Debit', 'Credit', and an empty column. The table has multiple rows for data entry. At the bottom of the window, there are three buttons: 'Refresh', 'Close', and 'rEport'. On the left side of the main window, there is a vertical sidebar with icons and labels for 'Member', 'Demand', 'Accounts', 'Report', 'Statement', and 'Exit'. The top of the application window shows the title bar 'admin' and the menu bar with options: 'File', 'Master', 'Transaction', 'Accounts', 'Statement', 'Reports', 'Open Windows', 'Backup', 'Admin', 'Exit', 'New Year', and 'Test'.

The image shows a screenshot of a software application window titled "Voucher Creation". The window is part of the "Chandaan Co-Operative Thrift & Credit Society Ltd. - 2025-2026" application. On the left side, there is a vertical menu with icons and labels: "Member", "Demand", "Accounts", "Report", "Statement", and "Exit". The main area of the window contains the following elements:

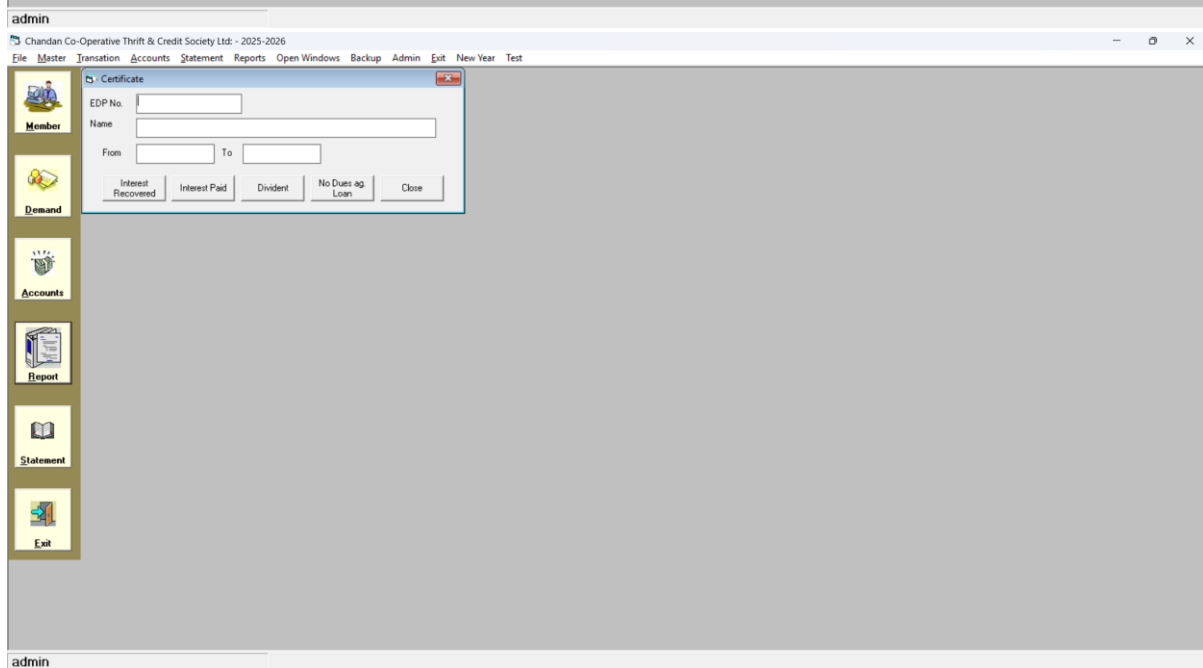
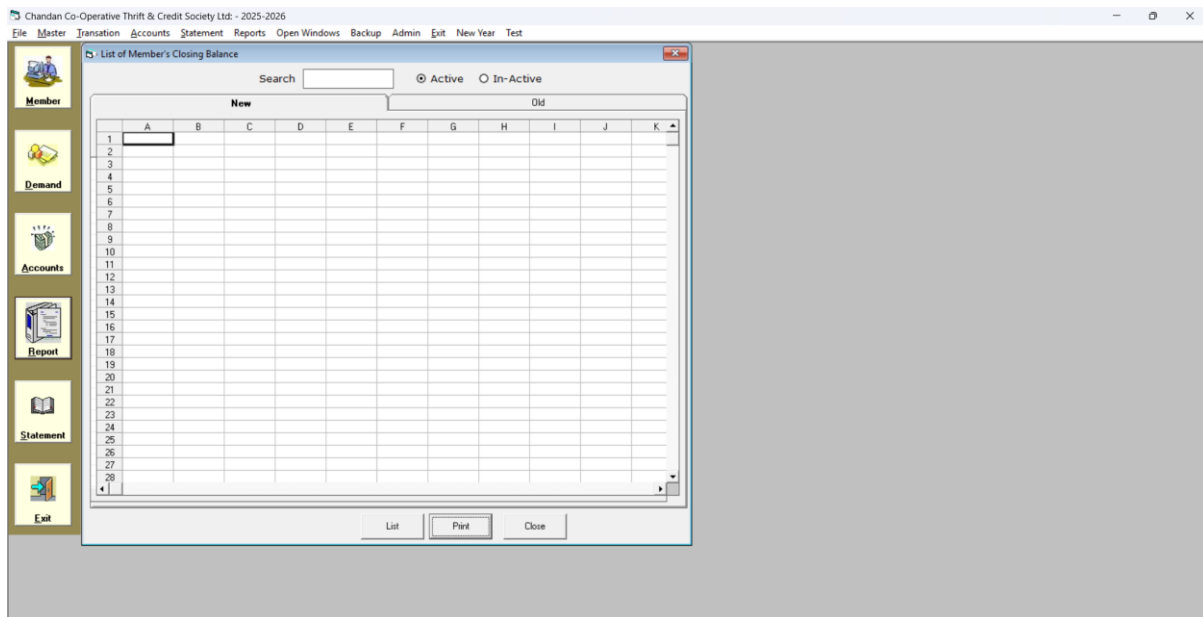
- Voucher Type**: A dropdown menu showing "17-Aug-2025".
- Date**: A text box containing "17-Aug-2025".
- No.**: A text box for the voucher number.
- Table**: A table with three columns: "Particulars", "Debit", and "Credit". It has multiple rows for data entry.
- Db/Cr**: A dropdown menu.
- Particulars**: A text box for the description of the transaction.
- lbidbc**: A text box with "0" and buttons "Add" and "Clear".
- Total**: Two text boxes, both containing "0".
- Ch No.**: A text box for the chapter number.
- Date**: A text box for the date.
- Narration**: A text box for the narration.
- Remarks**: A text box for remarks.
- Pass Date**: A text box for the pass date.
- Buttons**: "Reverse", "Save", "Print", "Delete", "New", and "Close".

[illegible]

The screenshot shows the 'Interest Paid' window in the Chandan Co-Operative Thrift & Credit Society Ltd. software. The window title is 'Interest Paid'. It features a date field set to '31-Mar-2025' and a 'Last Int Paid on' field. Below these, there are radio buttons for 'All' and 'Individual'. A table with columns 'S', 'EDP No.', 'Name', 'NwD', 'Wd', and 'Total' is present. The table is currently empty. To the right of the table, there is a 'Label3' field. At the bottom of the window, there are buttons for 'Save', 'Interest', 'Post', 'Close', and 'Print'. The status 'Records completed' is displayed on the left side of the window.

[illegible]

[illegible]



The screenshot shows a web-based application interface. At the top, there's a navigation bar with the title "Chandan Co-Operative Thrift & Credit Society Ltd. - 2025-2026" and several menu items: File, Master, Transaction, Accounts, Statement, Reports, Open Windows, Backup, Admin, Exit, New Year, and Test. On the left side, there's a vertical sidebar with icons and labels for different modules: Member, Demand, Accounts, Report, Statement, and Exit. The main area displays a window titled "Excess Paid by Society: WD and NWD". Inside this window, the title "Excess Paid by Society" is at the top. Below it is a table with four columns: "EDP No.", "Name", "OD", and "CD". The table has multiple rows, most of which are empty. To the right of the table, there are three buttons stacked vertically: "Load", "Print", and "Close". At the bottom of the table, there are two small input fields, each containing the number "0".

The screenshot shows a software application window titled 'admin'. The top menu bar includes 'File', 'Master', 'Transaction', 'Accounts', 'Statement', 'Reports', 'Open Windows', 'Backup', 'Admin', 'Exit', 'New Year', and 'Test'. The main area displays a report titled 'Unpaid Divident'. On the left, there is a vertical sidebar with icons and labels for 'Member', 'Demand', 'Accounts', 'Report', 'Statement', and 'Exit'. The report itself has a 'Status' dropdown menu set to 'All'. Below this is a large table with 28 columns labeled A through O and an additional column for totals. The rows are numbered 1 to 28. The table is currently empty. At the bottom right of the report area is a 'Close' button. The window title bar also shows standard OS controls (minimize, maximize, close) on the right.

The screenshot displays the 'Advance Intt. to be recovered' window within the Chandaan Co-Operative Thrift & Credit Society Ltd. software. The window features a sidebar on the left with icons for 'Member', 'Demand', 'Accounts', 'Report', 'Statement', and 'Exit'. The main area contains a table for recording interest recovery. The table has columns for 'S. No.', 'EDP No.', 'Name', 'Recoverable', 'Recovered', 'Total', 'M.', 'EDP...', 'R...', 'R...', and 'Dtt.'. The table is currently empty. Below the table, there are buttons for 'Interest', 'Close', and 'Print'. The window title bar indicates the software is 'Chandaan Co-Operative Thrift & Credit Society Ltd. - 2025-2026' and the menu bar includes 'File', 'Master', 'Transaction', 'Accounts', 'Statement', 'Reports', 'Open Windows', 'Backup', 'Admin', 'Exit', 'New Year', and 'Test'.

The screenshot displays the 'Ledger Vouchers' window of the Chandan Co-Operative Thrift & Credit Society Ltd. software. The window title is 'Ledger Vouchers'. At the top, there are input fields for 'From' and 'To' dates, and a 'Load' button. Below these is a large table with multiple rows and columns for recording transactions. The table has columns for Date, Particulars, and Amount. The interface includes a menu bar with options like File, Master, Transaction, Accounts, Statement, Reports, Open Windows, Backup, Admin, Exit, New Year, and Test. A sidebar on the left contains icons for Member, Demand, Accounts, Report, Statement, and Exit.

[illegible]