

My Finance Dashboard

₹ 1.84M

Income

65%

Expense %

35%

Saving %

₹ 642.5K

Net Worth Generated

All Time

₹ 1.84M

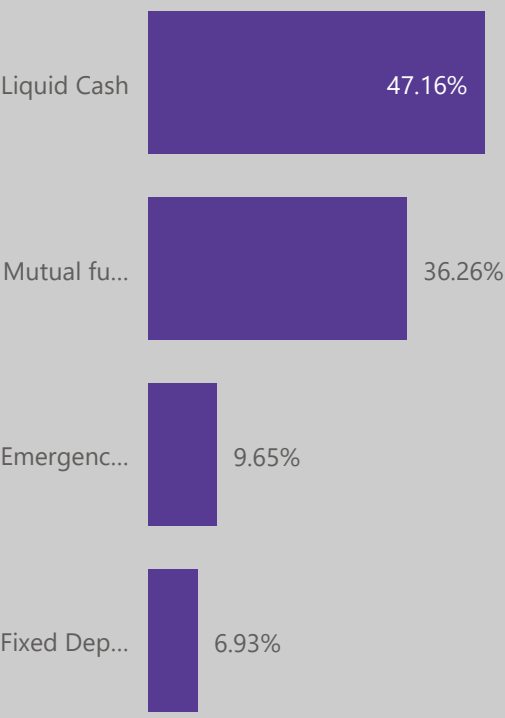
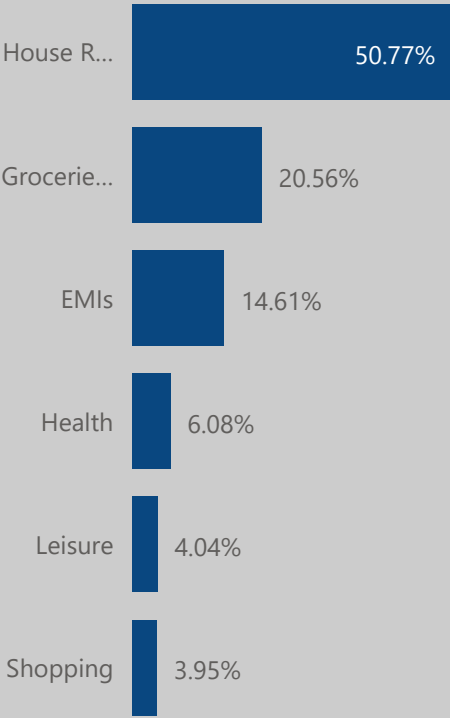
65%

35%

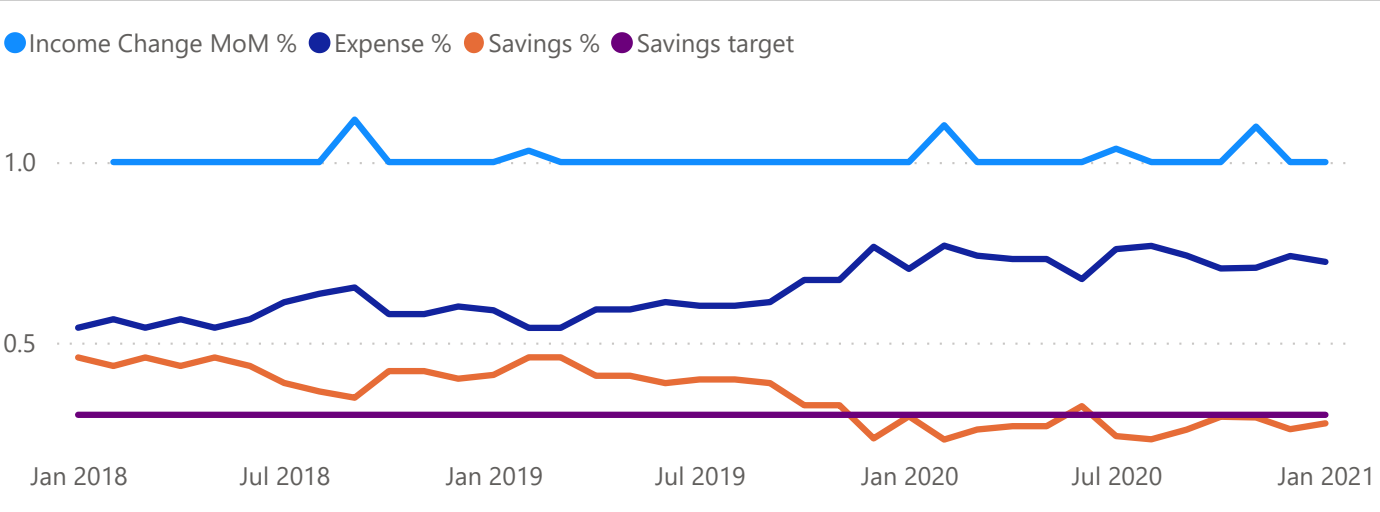
₹ 642.5K

Where / How do I spend?

Where / How do I Save?



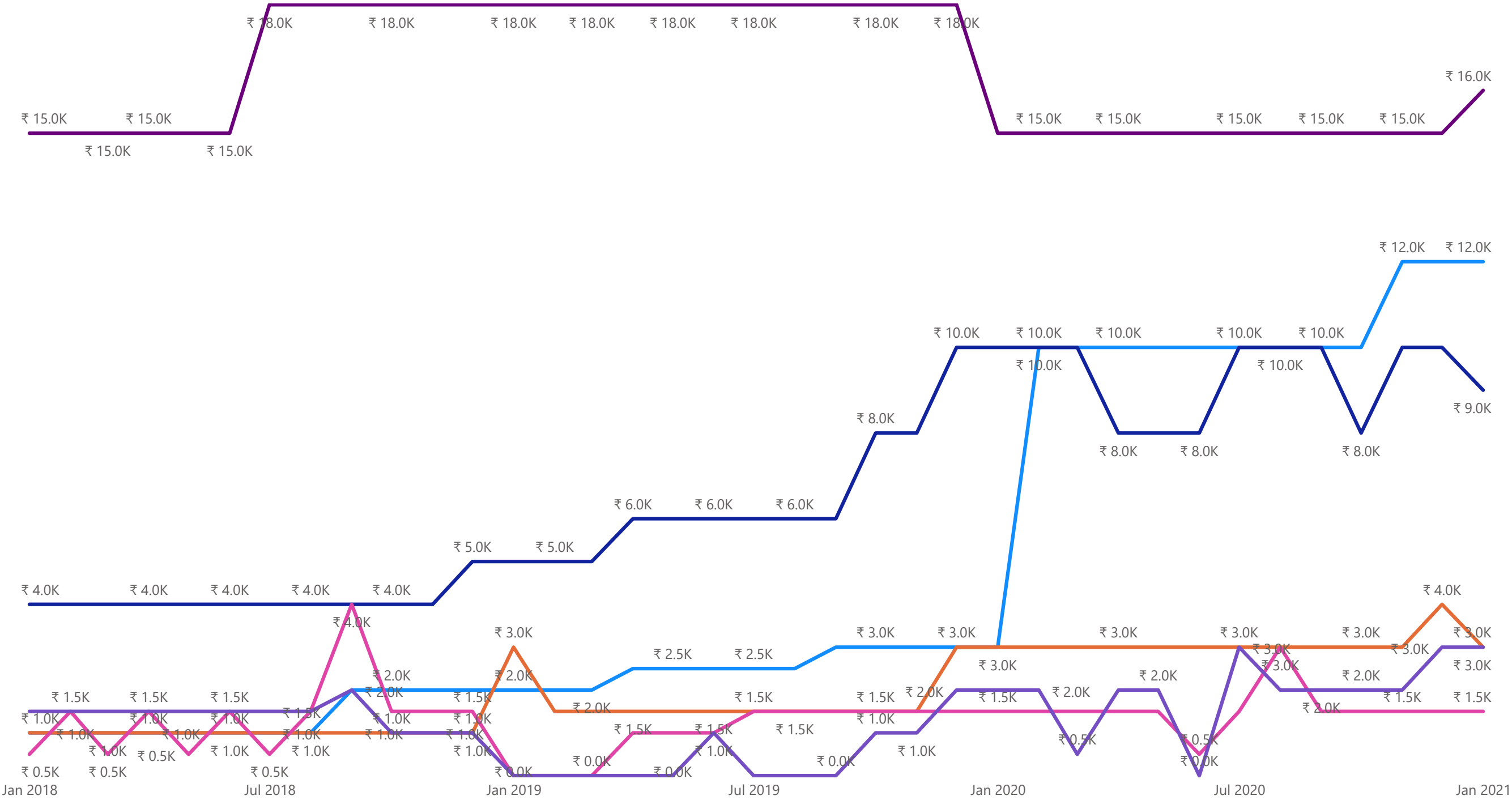
Do I spend / save according to what I earn?



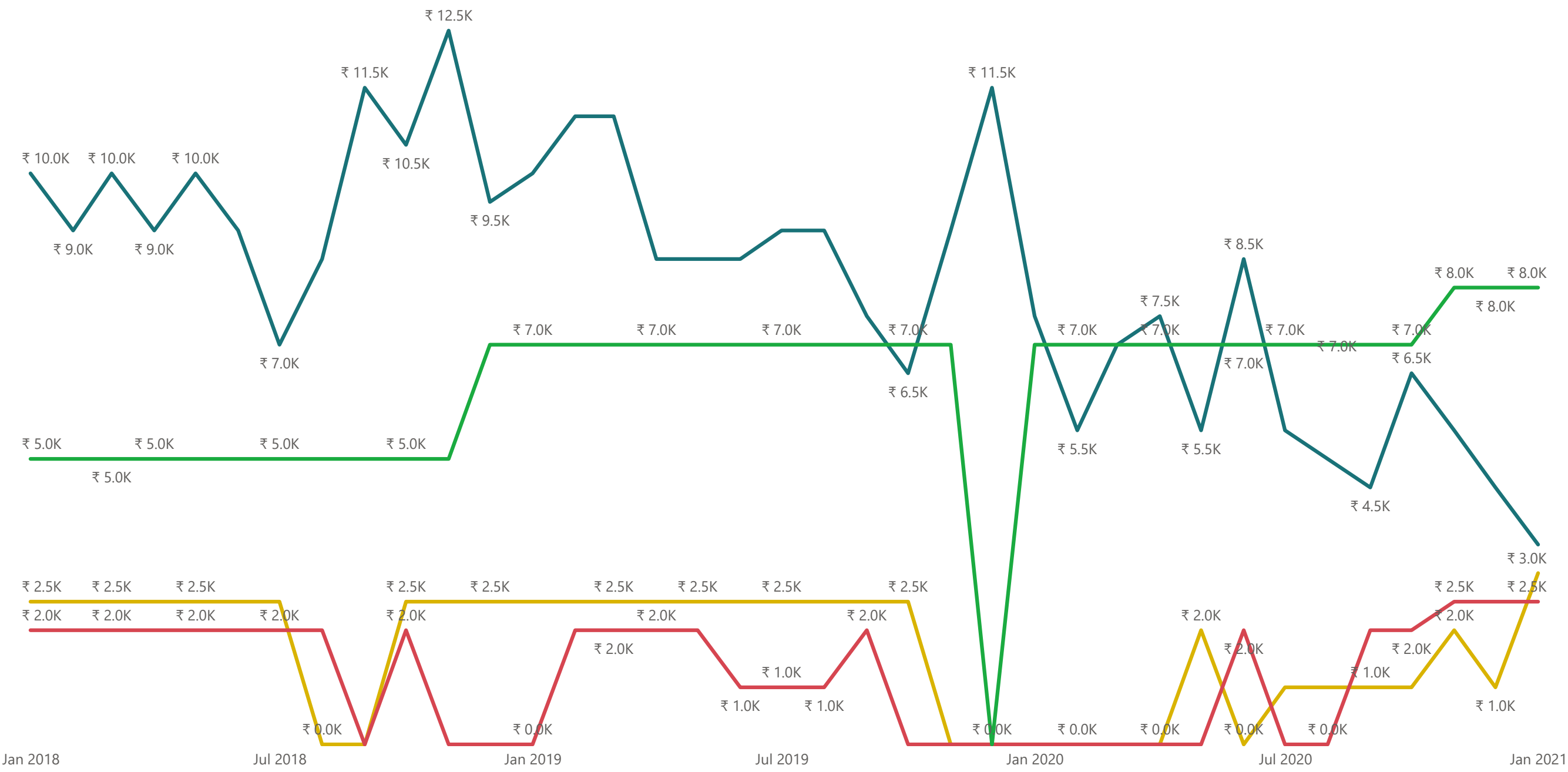
Detailed Statement

Type	2018	2019	2020	2021	Total
<div>Income</div>	₹ 5,30,000.00	₹ 5,86,500.00	₹ 6,66,000.00	₹ 61,500.00	₹ 18,44,000.00
Salary	₹ 5,00,000.00	₹ 5,40,000.00	₹ 6,06,000.00	₹ 55,500.00	₹ 17,01,500.00
Source 2	₹ 30,000.00	₹ 46,500.00	₹ 60,000.00	₹ 6,000.00	₹ 1,42,500.00
<div>Savings</div>	₹ 2,21,500.00	₹ 2,25,000.00	₹ 1,79,000.00	₹ 17,000.00	₹ 6,42,500.00
Emergency Fund	₹ 25,000.00	₹ 25,000.00	₹ 9,000.00	₹ 3,000.00	₹ 62,000.00
Fixed Deposit	₹ 18,000.00	₹ 13,000.00	₹ 11,000.00	₹ 2,500.00	₹ 44,500.00
Liquid Cash	₹ 1,16,500.00	₹ 1,10,000.00	₹ 73,000.00	₹ 3,500.00	₹ 3,03,000.00
Mutual funds	₹ 62,000.00	₹ 77,000.00	₹ 86,000.00	₹ 8,000.00	₹ 2,33,000.00
<div>Expense</div>	₹ 3,08,500.00	₹ 3,61,500.00	₹ 4,87,000.00	₹ 44,500.00	₹ 12,01,500.00
EMIs	₹ 16,000.00	₹ 30,500.00	₹ 1,17,000.00	₹ 12,000.00	₹ 1,75,500.00
Groceries & Food	₹ 49,000.00	₹ 77,000.00	₹ 1,12,000.00	₹ 9,000.00	₹ 2,47,000.00
Health	₹ 12,000.00	₹ 21,000.00	₹ 37,000.00	₹ 3,000.00	₹ 73,000.00
House Rent	₹ 1,98,000.00	₹ 2,16,000.00	₹ 1,80,000.00	₹ 16,000.00	₹ 6,10,000.00
Total	₹ 10,60,000.00	₹ 11,73,000.00	₹ 13,32,000.00	₹ 1,23,000.00	₹ 36,88,000.00

Component EMI's Groceries & Food Health House Rent Leisure Shopping



Component ● Emergency Fund ● Fixed Deposit ● Liquid Cash ● Mutual funds



My Net Worth Trend

