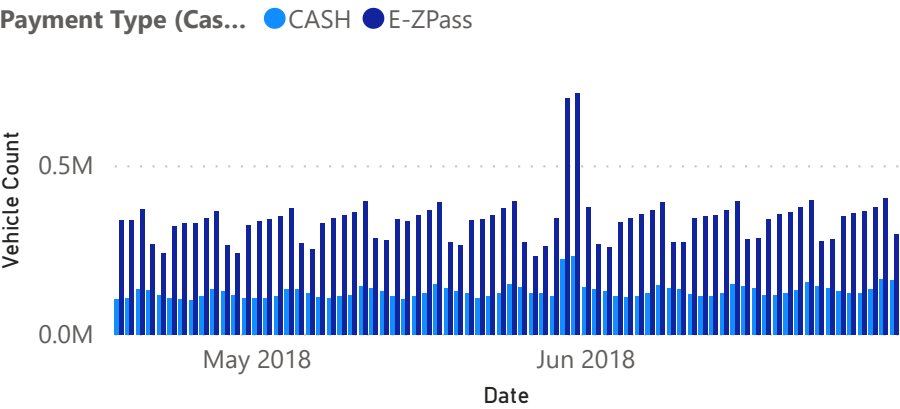
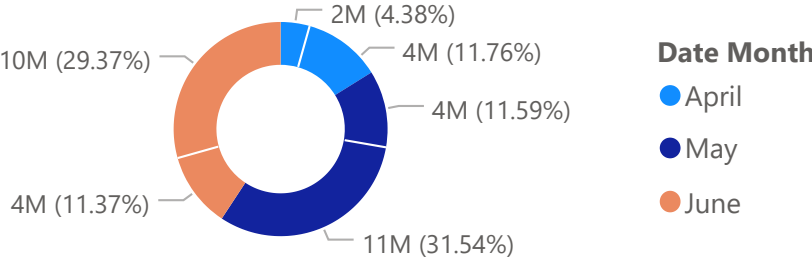


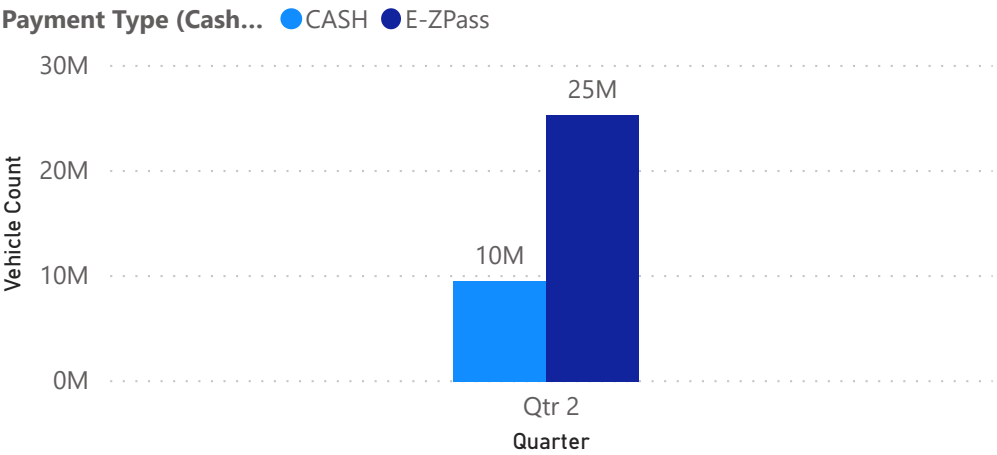
Vehicle Count by Date and Payment Type (Cash or E-ZPass)



Vehicle Count by Month and Payment Type (Cash or E-ZPass)



Vehicle Count by Quarter and Payment Type (Cash or E-ZPass)



New York State Thruway Toll Status Q2 2018

35M

Vehicle Count

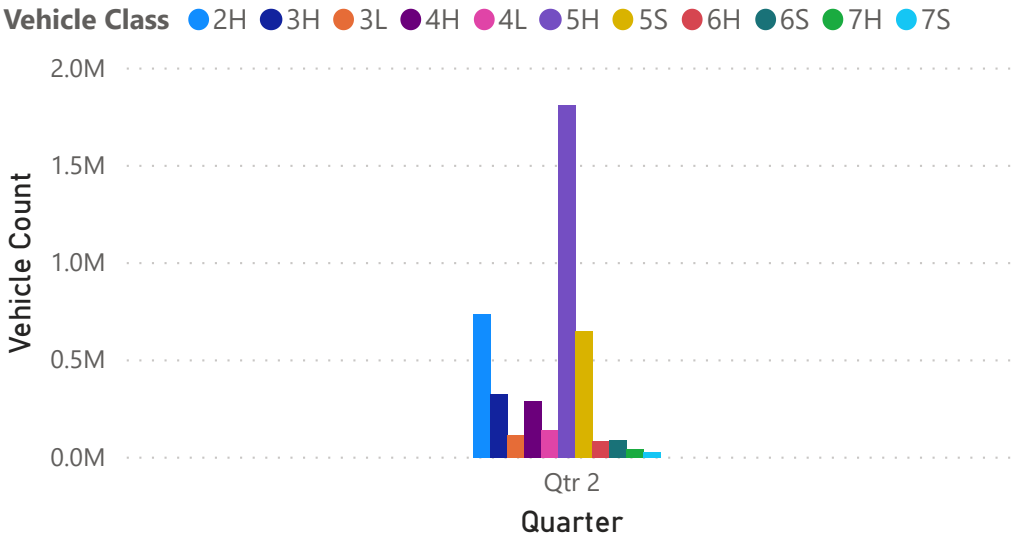
CASH
9527253
Vehicle Count

E-ZPass
25321007
Vehicle Count

Vehicle Count by Class

Vehicle Class	Vehicle Count
2L	30533660
5H	1813143
2H	738434
5S	649438
3H	325254
4H	288358
4L	139613
3L	117940
6S	87585
6H	83383
7H	42602
7S	28850
Total	34848260

Vehicle Count by Quarter and Vehicle Class



Most used Toll Gates

Entrance	Vehicle Count	Exit	Vehicle Count
24	2919100	24	3072956
50	2181459	50	2250093
55	1890558	55	2147459
15	1792189	15	1663285
25	1634322	25	1590513
45	1477943	45	1521800
17	1392160	17	1425357
23	1150759	23	1138542
Total	14438490	Total	14810005