

Revenue

Sales Qty

By year

By Months

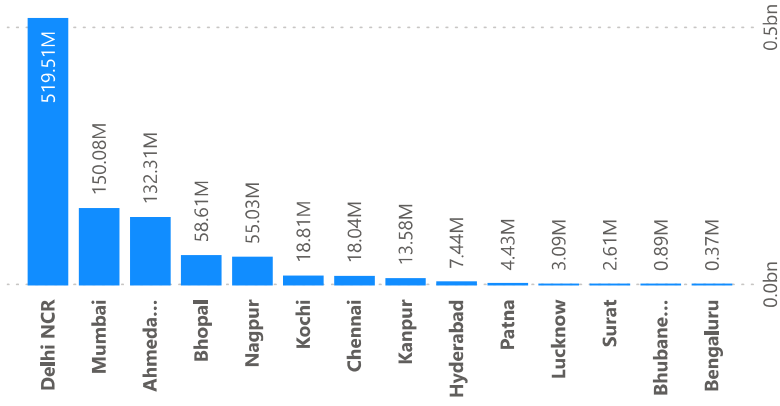
2017	2019
2018	2020

Jun 17	Aug 17	Oct 17	Dec 17	Feb 18	Apr 18	Jun 18	Aug 18	Oct 18	Dec 18	Feb 19
Jul 17	Sep 17	Nov 17	Jan 18	Mar 18	May 18	Jul 18	Sep 18	Nov 18	Jan 19	Mar 19

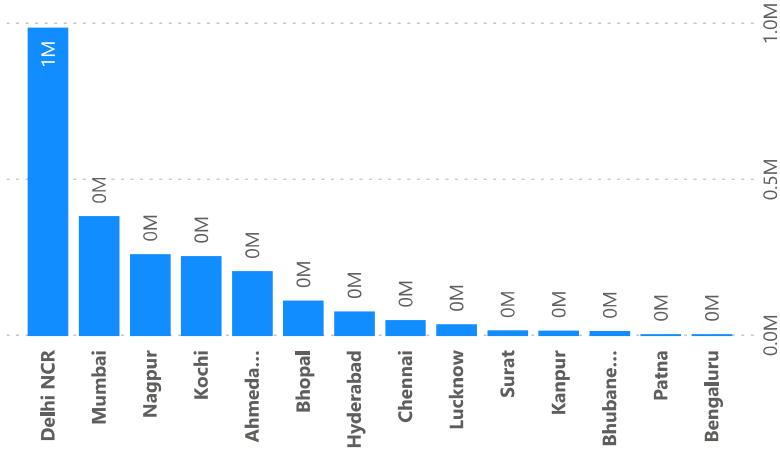
984.81M

2M

Revenue by Markets



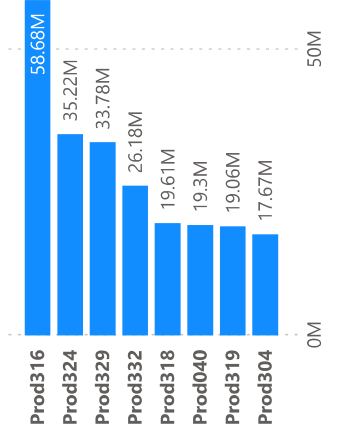
Sales Qty by Markets



Revenue Trend



Top 5 Products



Top 5 Customers

