



Country-Level Macroeconomic and Health Data Analysis

Last sync 30-06-2025 10.53.00 AM

Select allGermany

AustraliaIndia

BrazilJapan

CanadaRussia

ChinaUS

Health Expenditure

Inflation

Unemployment

Japan is the Top Ranked Country based on filters

20102023

Total Population in 2023

3813.2M

Average Life expectancy at birth, total (years) in 2010 to 2023

77.7

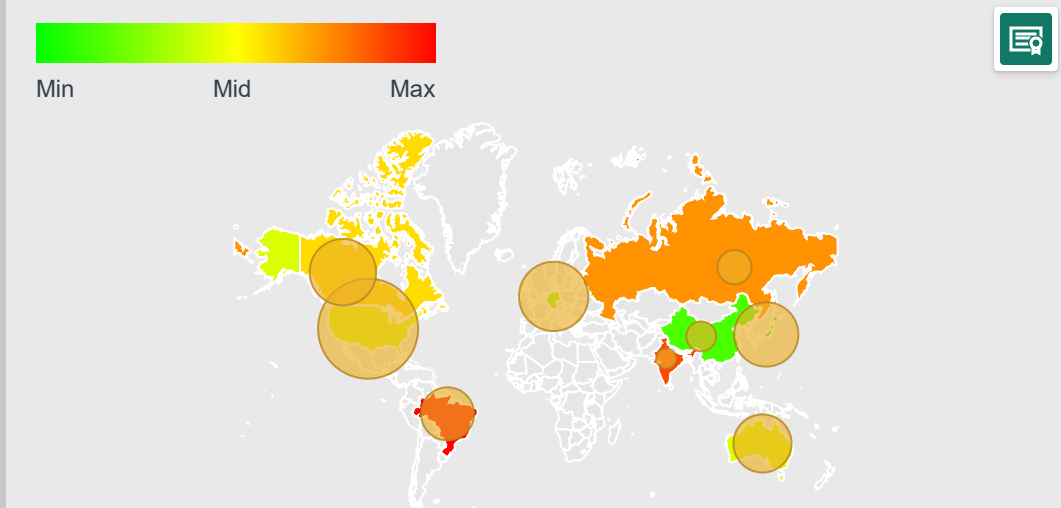
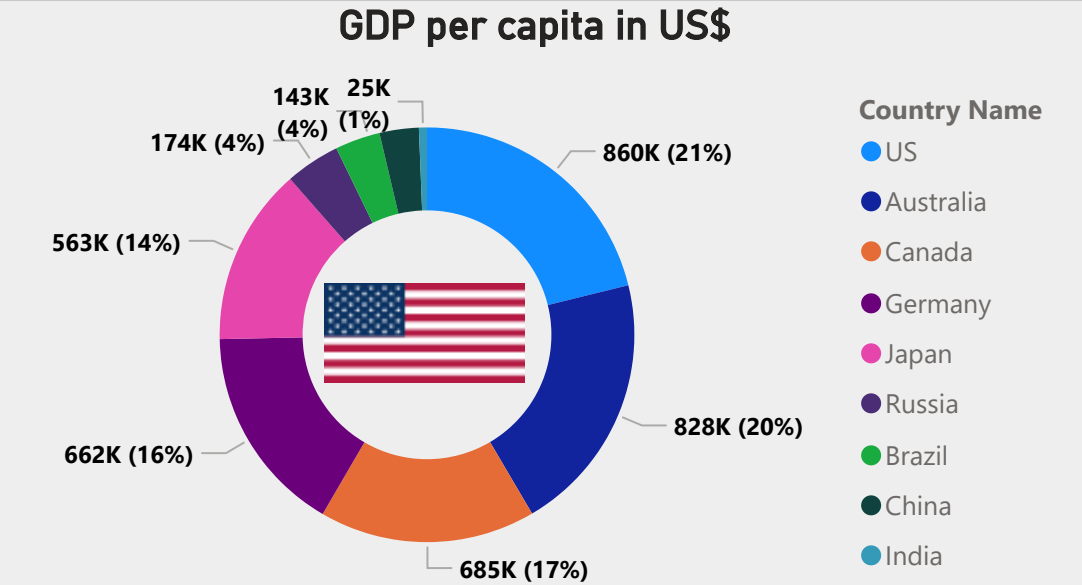
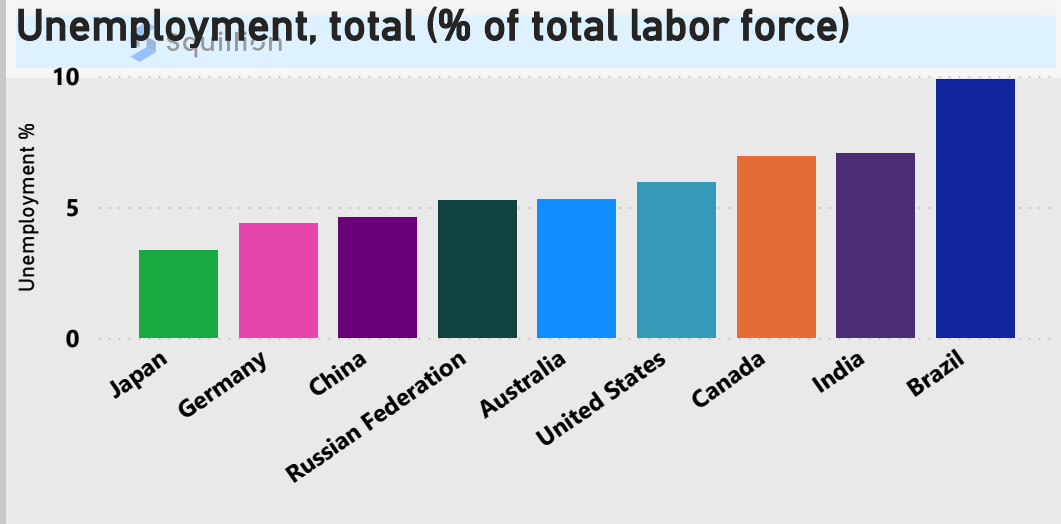


table Rank Based on Indicators							
Country	Overall	GDP	Health Expenditure	Inflation	Life Expectancy	Population	Unemployment
Japan	1	5	6	1	1	6	1
China	2	8	2	3	6	1	3
Germany	3	4	8	2	4	7	2
Australia	4	2	5	6	2	9	5
US	4	1	9	5	5	3	6





Country-Level Macroeconomic and Health Data Analysis

Last sync 30-06-2025 10.53.00 AM

- Select allGermany
- AustraliaIndia
- BrazilJapan
- CanadaRussia
- ChinaUS

- Health Expenditure
- Inflation
- Unemployment

Japan is the Top Ranked Country based on filters

20102023

Total Population in 2023

3813.2M

Average Life expectancy at birth, total (years) in 2010 to 2023

77.7

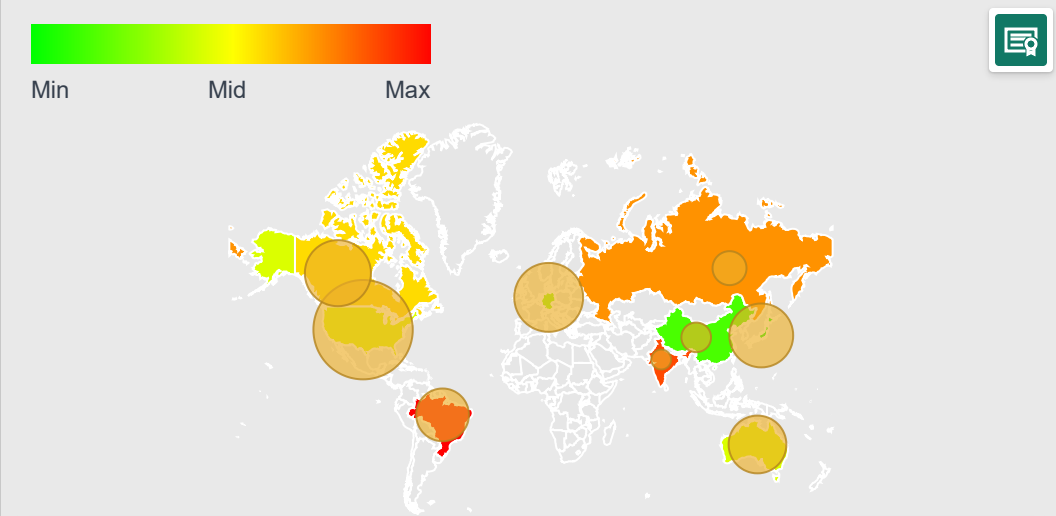
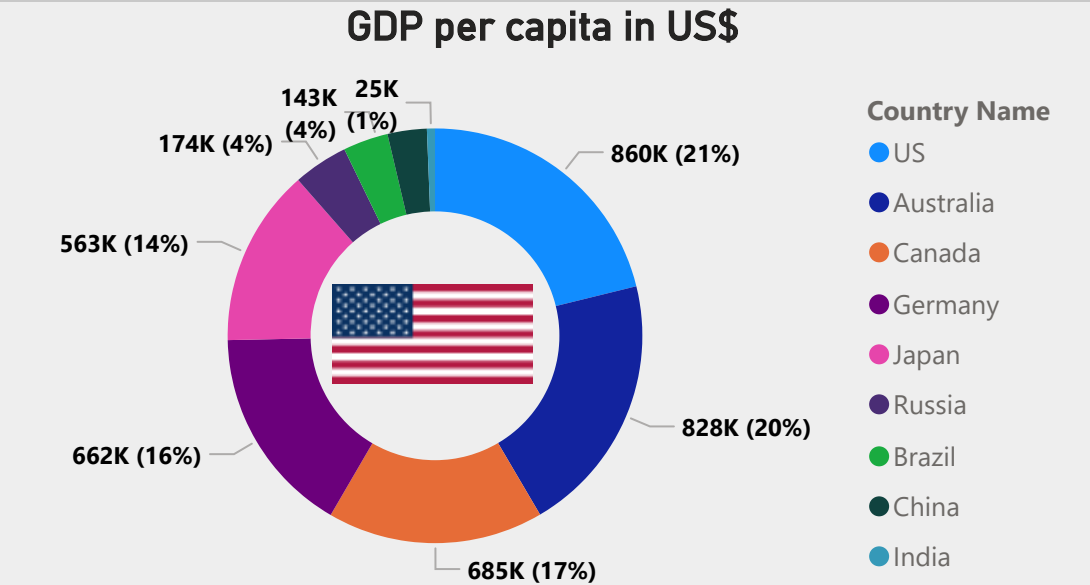
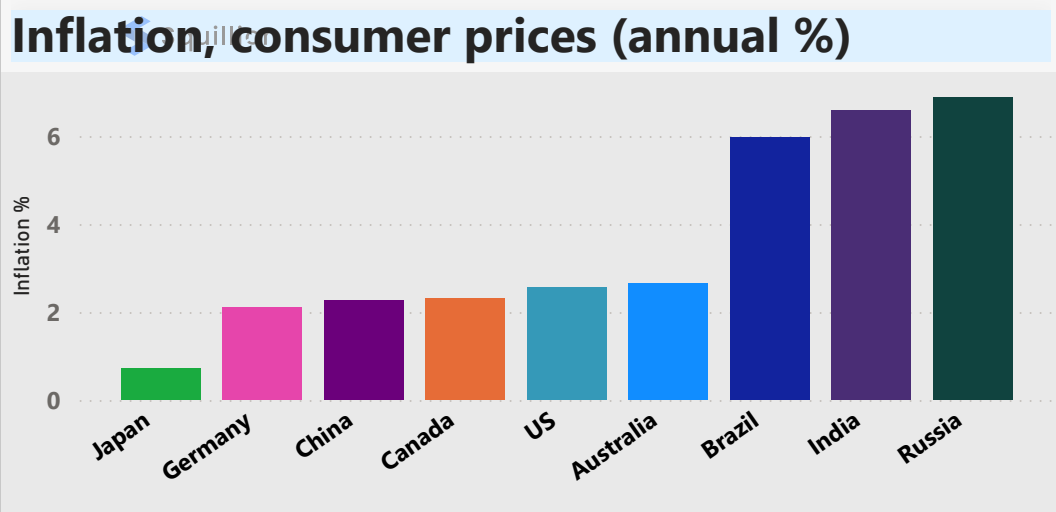


table Rank Based on Indicators

Country	Overall	GDP	Health Expenditure	Inflation	Life Expectancy	Population	Unemployment
Japan	1	5	6	1	1	6	1
China	2	8	2	3	6	1	3
Germany	3	4	8	2	4	7	2
Australia	4	2	5	6	2	9	5
US	4	1	9	5	5	3	6





Country-Level Macroeconomic and Health Data Analysis

Last sync 30-06-2025 10.53.00 AM


- Select allGermany
- AustraliaIndia
- BrazilJapan
- CanadaRussia
- ChinaUS

Health Expenditure

Inflation

Unemployment

Japan is the Top Ranked Country based on filters



Total Population in 2023

3813.2M

Average Life expectancy at birth, total (years) in 2010 to 2023

77.7

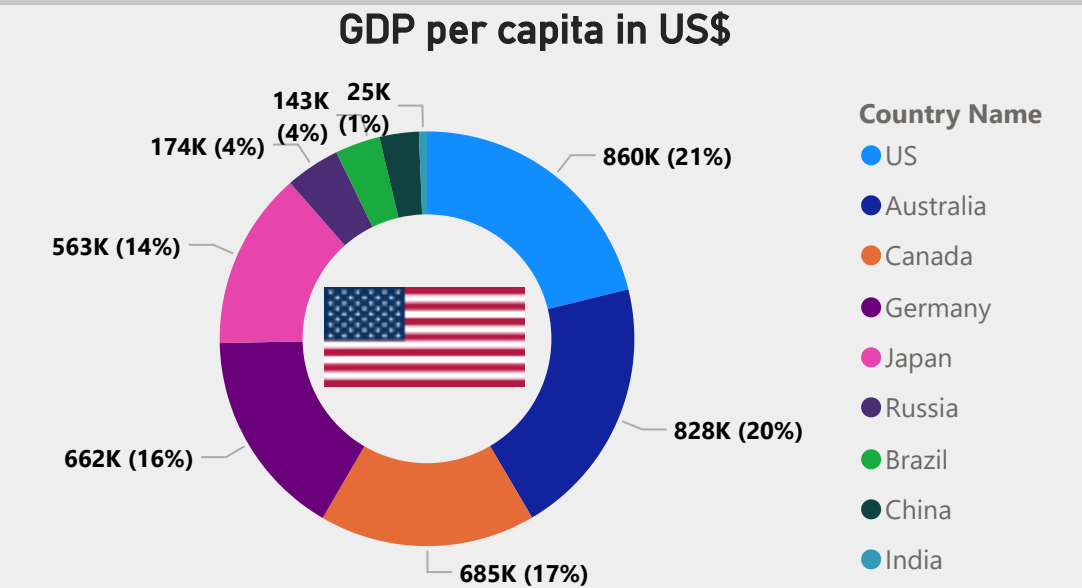


table Rank Based on Indicators

Country	Overall	GDP	Health Expenditure	Inflation	Life Expectancy	Population	Unemployment
Japan	1	5	6	1	1	6	1
China	2	8	2	3	6	1	3
Germany	3	4	8	2	4	7	2
Australia	4	2	5	6	2	9	5
US	4	1	9	5	5	3	6

