


3.7.3 My Sold Notes

User should have ability for identify his/her sold notes from this tab. For Paid notes, once seller will acknowledge payment completion – notes will be seen over here.




User also should have ability for viewing the note information, download the notes again (if they want to).

My Sold Notes

SR NO.	NOTE TITLE	CATEGORY	BUYER	SELL TYPE	PRICE	DOWNLOADED DATE/TIME	
1	Data Science	Science	testing123@gmail.com	Paid	\$250	27 Nov 2020, 11:24:34	 <div>Download Note</div>
2	Accounts	Commerce	testing123@gmail.com	Free	\$0	27 Nov 2020, 11:24:34	
3	Social Studies	Social	testing123@gmail.com	Free	\$0	27 Nov 2020, 11:24:34	
4	AI	IT	testing123@gmail.com	Paid	\$158	27 Nov 2020, 11:24:34	
5	Lorem ipsum	Lorem	testing123@gmail.com	Free	\$0	27 Nov 2020, 11:24:34	
6	Data Science	Science	testing123@gmail.com	Paid	\$555	27 Nov 2020, 11:24:34	
7	Accounts	Commerce	testing123@gmail.com	Free	\$0	27 Nov 2020, 11:24:34	
8	Social Studies	Social	testing123@gmail.com	Free	\$0	27 Nov 2020, 11:24:34	
9	AI	IT	testing123@gmail.com	Paid	\$250	27 Nov 2020, 11:24:34	
10	Lorem ipsum	Lorem	testing123@gmail.com	Free	\$115	27 Nov 2020, 11:24:34	

<
1
2
3
4
5
>

Copyright © TatvaSoft All rights reserved.

- ✓ Clicking on Title Link / View Icon
It should open Note Details Page (same as [2.2.2](#))
- ✓ Download Notes
It should Actual download notes attachments over the browser.

Grid columns should be as per the design. Default order for result is Downloaded Date DESC. Pagination and sorting should work same as others page. User should search the record based on Note Title, Category, Buyer name & Price. “No record found” message should be displayed if grid is blank.