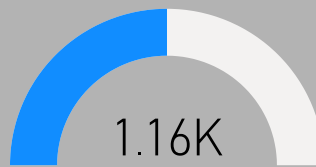


5 YEARS OF ETHEREUM-USD ANALYTICS

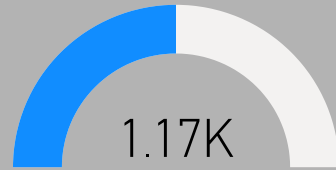


ethereum

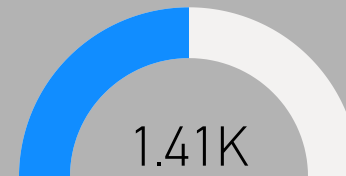
Avg Open



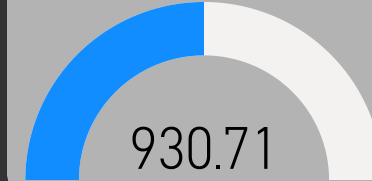
Avg Close




Avg High



Avg Low

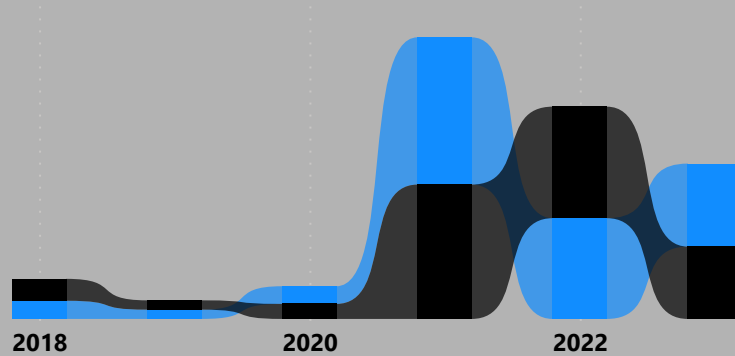


Avg Volume



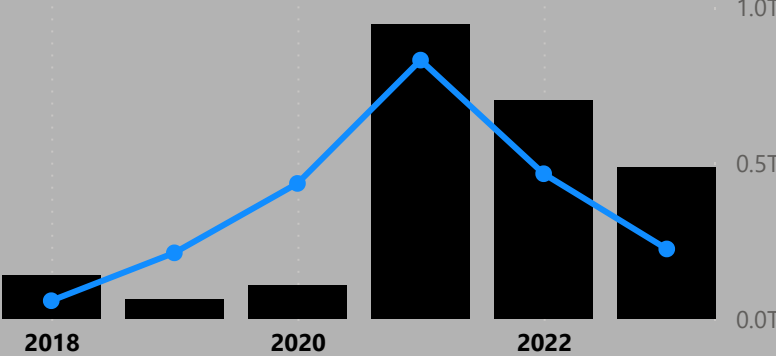
Avg Close and Avg Open by Year

● Avg Close ● Avg Open



Avg High and Avg Volume by Year

● Avg High ● Avg Volume



3/1/2018



2/1/2023



Avg Volume by Year

2024

2022

2020

2018



Avg Close by Year and Month

