

# Sales Dashboard (for 2-years)

Region

Central

East

South

West

Total Profit

59K

Total Sales

445K

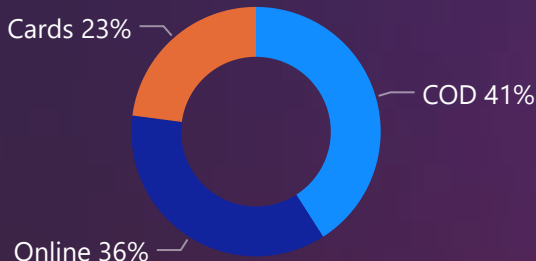
Total Quantity

6402

Average Delivery


103

Sales by Payment Mode

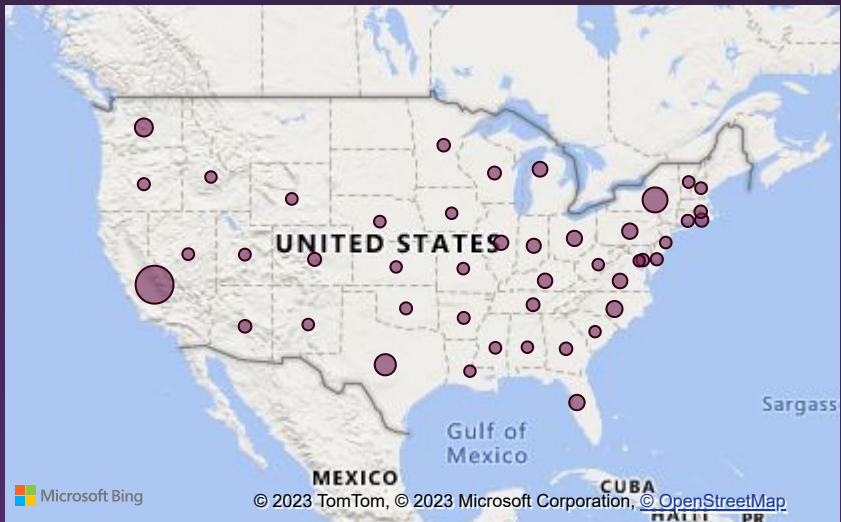


Monthly Sales by YoY

Year ● 2019 ● 2020



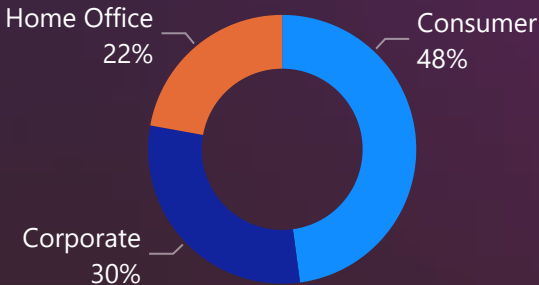
Sales and Profit by State



Sales by Category




Sales by Segment

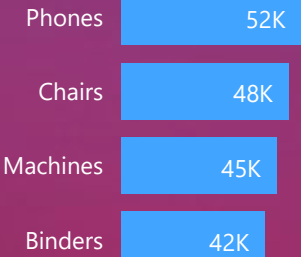


Monthly Profit by YoY

Year ● 2019 ● 2020



Sales by Sub-Category



Sales by Ship Mode

