

2011

2018

Select all

Australia

Canada

Germany

Japan

Mexico

Nigeria

USA

Select all

Abbas

Aliqui

Barba

Currus

Fama

Leo

Natura

Palma

Pirum

Pomum

Quibus

Total Revenue

\$15.72M

Total Units

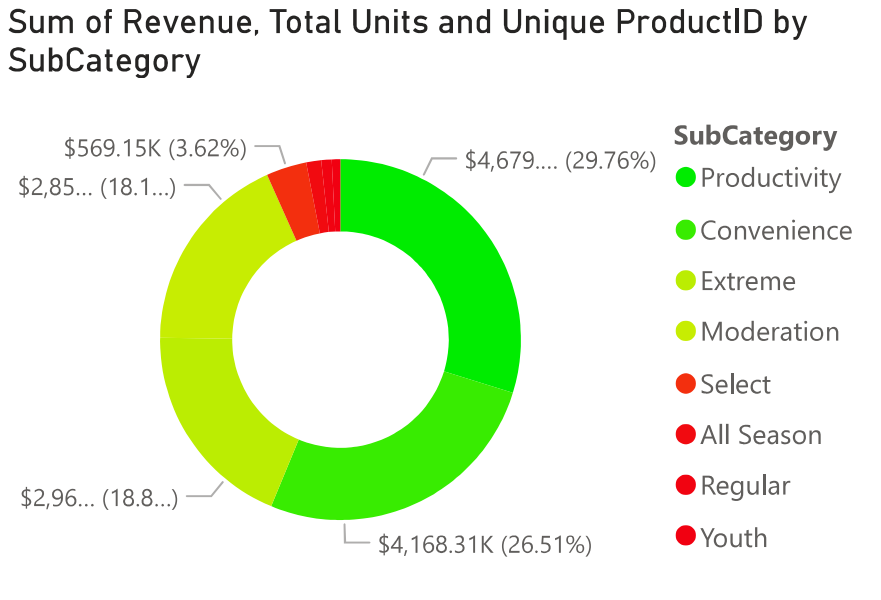
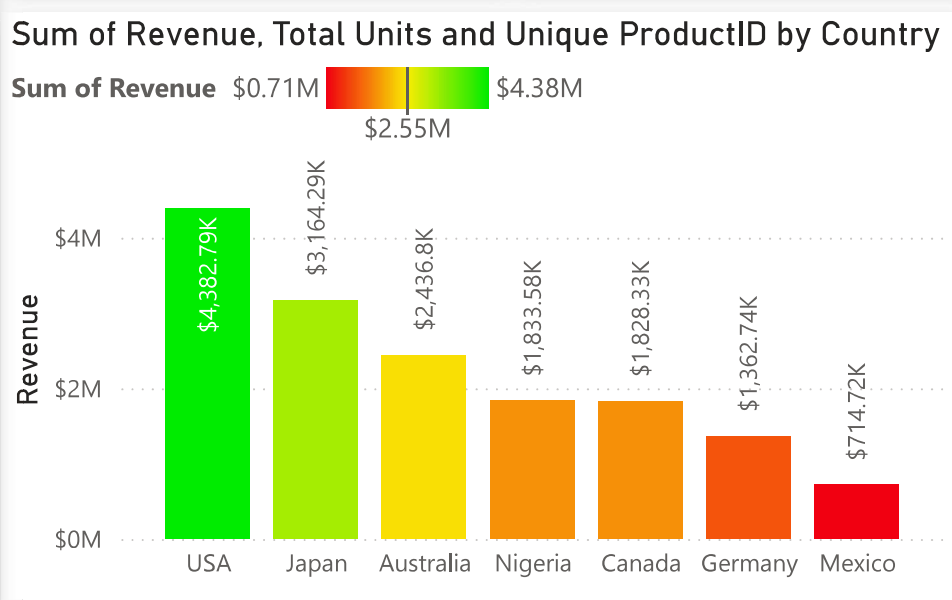
53.26K

Total # Product

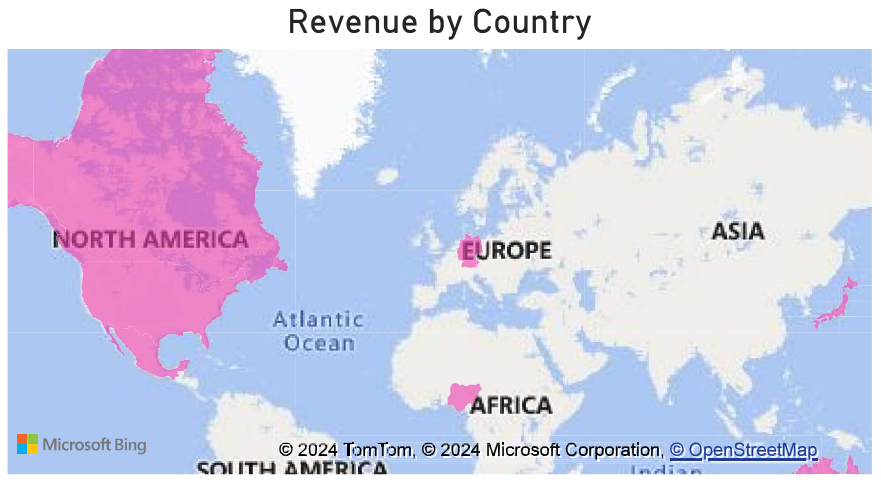
2412

Product Sold

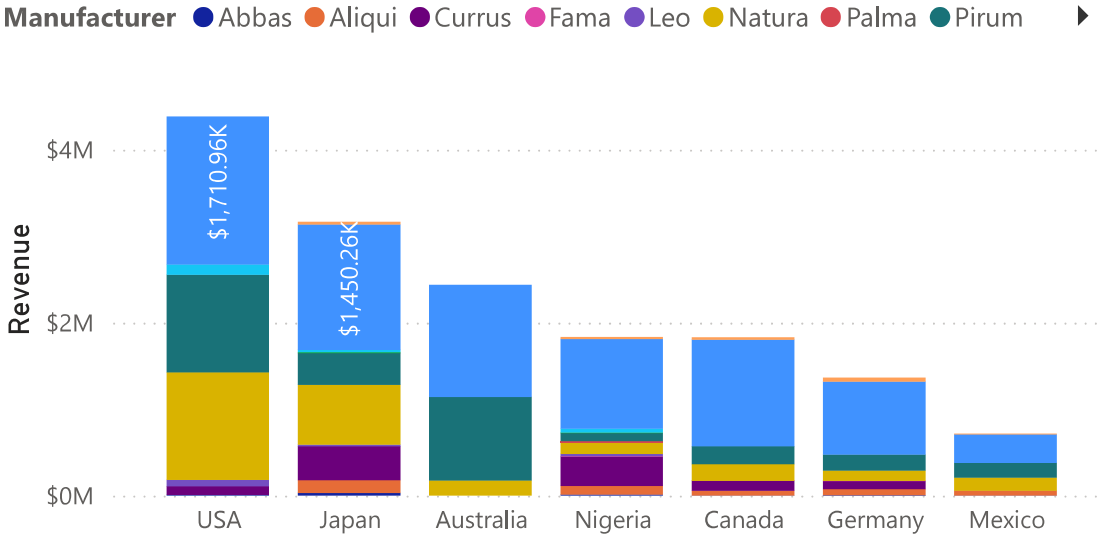
739



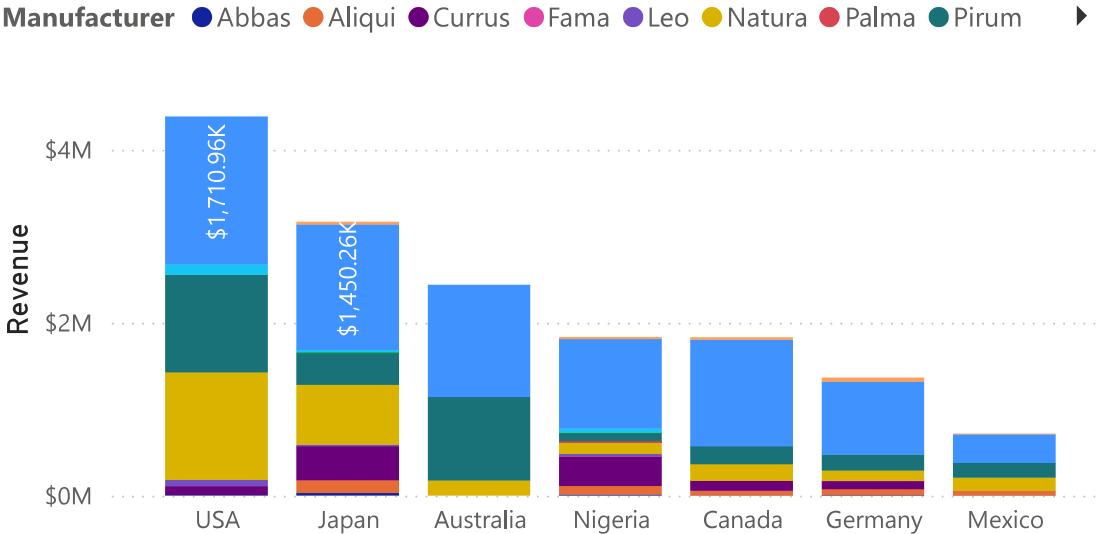
Country	Revenue	Units	%GT of Revenue	%GT Units
USA	\$4,382,791.664999861	15633	27.87%	29.35%
Japan	\$3,164,290.184999975	10283	20.12%	19.31%
Australia	\$2,436,797.42250004	10254	15.50%	19.25%
Nigeria	\$1,833,580.369999979	5170	11.66%	9.71%
Canada	\$1,828,326.675000035	5193	11.63%	9.75%
Germany	\$1,362,737.089999965	3626	8.67%	6.81%
Mexico	\$714,724.1299999923	3101	4.55%	5.82%
Total	\$15,723,247.53749985	53260	100.00%	100.00%



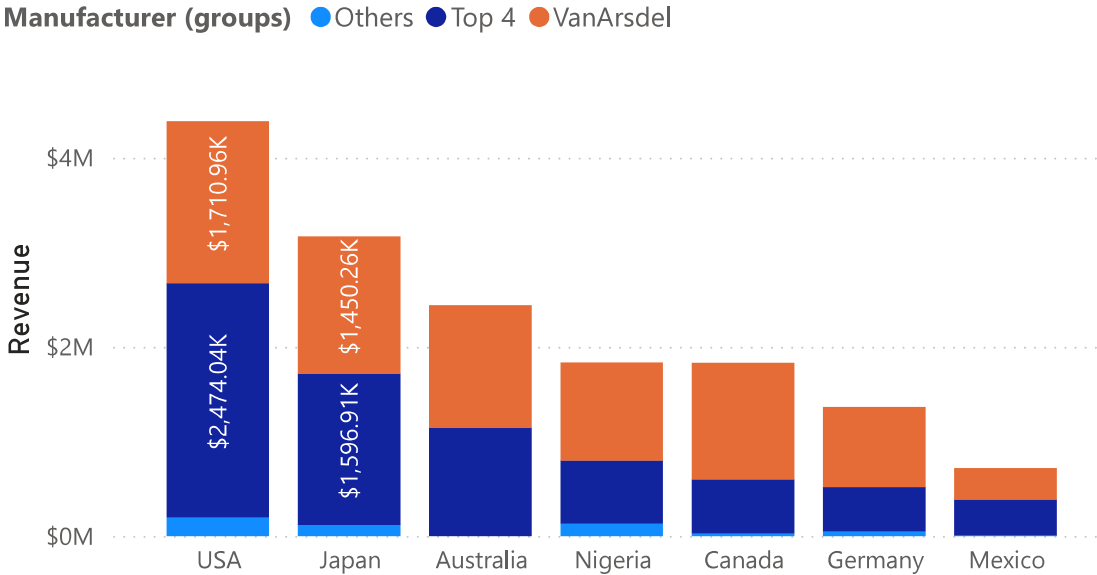
Sum of Revenue, Total Units and Unique ProductID by Country and Manufacturer



Sum of Revenue, Total Units and Unique ProductID by Country and Manufacturer



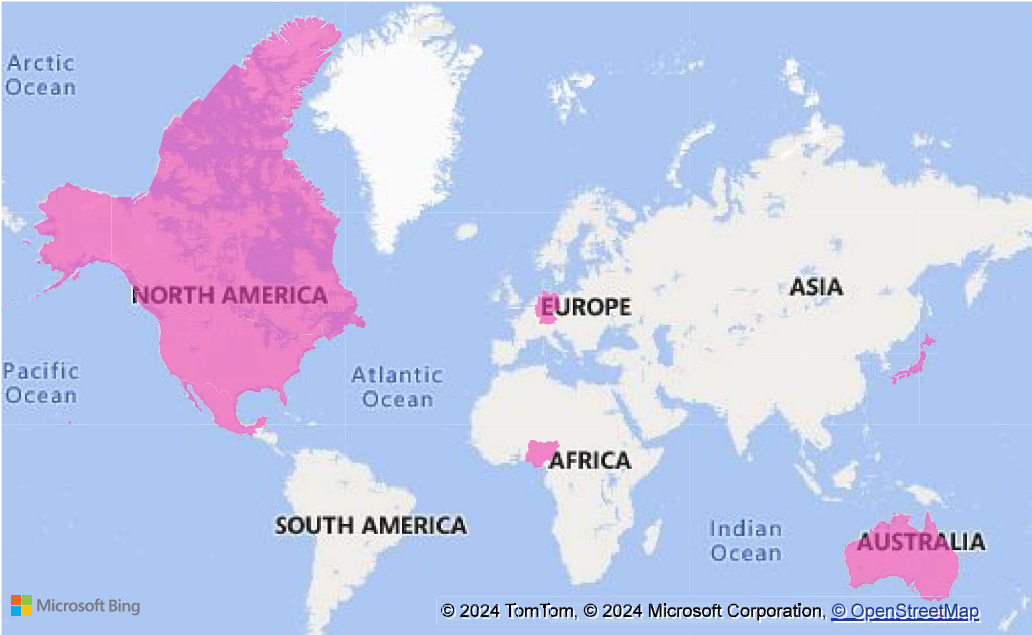
Revenue, Units & ProductID by Country and Manufacturer (groups)



Sum of Revenue by Country



Revenue by Country



Country	Sum of Revenue	Sum of Units	%GT of Revenue	%GT Units
⊕ USA	\$4,382,791.664999861	15633	27.87%	29.35%
⊕ Japan	\$3,164,290.184999975	10283	20.12%	19.31%
⊕ Australia	\$2,436,797.42250004	10254	15.50%	19.25%
⊕ Nigeria	\$1,833,580.369999979	5170	11.66%	9.71%
⊕ Canada	\$1,828,326.675000035	5193	11.63%	9.75%
⊕ Germany	\$1,362,737.089999965	3626	8.67%	6.81%
⊕ Mexico	\$714,724.1299999923	3101	4.55%	5.82%
Total	\$15,723,247.53749985	53260	100.00%	100.00%

Country	Category	SubCategory	Sum of Revenue	Sum of Units	Count of ProductID
Australia	Mix	All Season	\$17,904.2325	67	1
Australia	Rural	Productivity	\$1,002,363.810000008	5769	40
Australia	Rural	Select	\$42,803.24999999998	200	5
Australia	Urban	Convenience	\$96,182.73000000003	178	3
Australia	Urban	Extreme	\$1,045,636.095000036	3630	25
Australia	Urban	Moderation	\$196,897.7325	268	3
Australia	Urban	Regular	\$566.475	1	1
Australia	Youth	Youth	\$34,443.0974999999	141	2
Canada	Mix	All Season	\$9,037.770000000006	34	7
Canada	Rural	Productivity	\$344,008.875000013	2695	113
Canada	Rural	Select	\$21,210.36749999999	93	14
Canada	Urban	Convenience	\$864,142.1775000019	1402	94
Canada	Urban	Extreme	\$242,788.8425000000	538	11
Total			\$15,723,247.53750015	53260	739