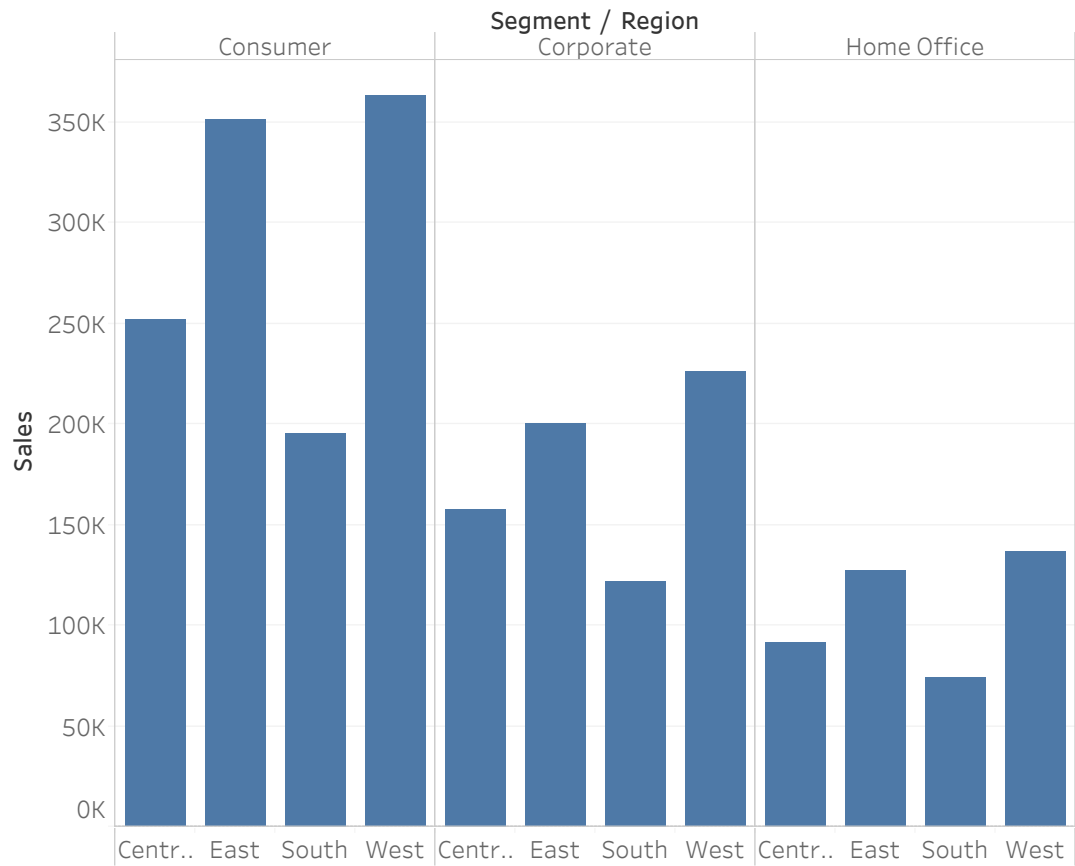
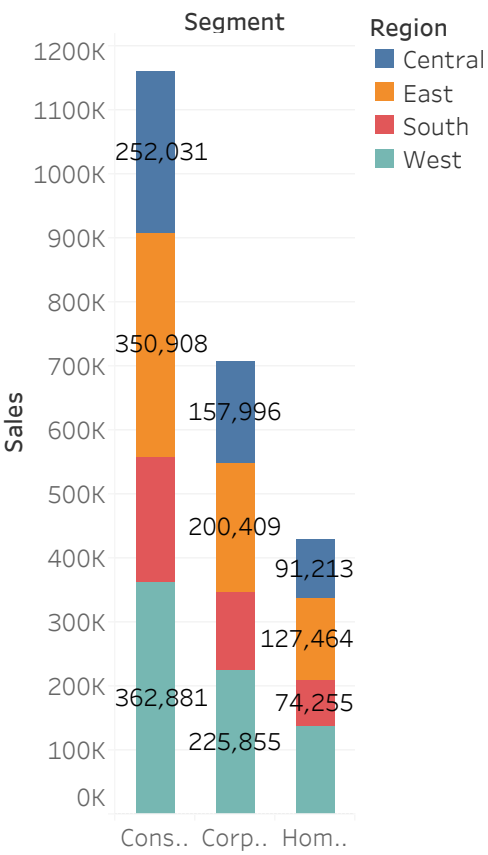


Region,segment by sales



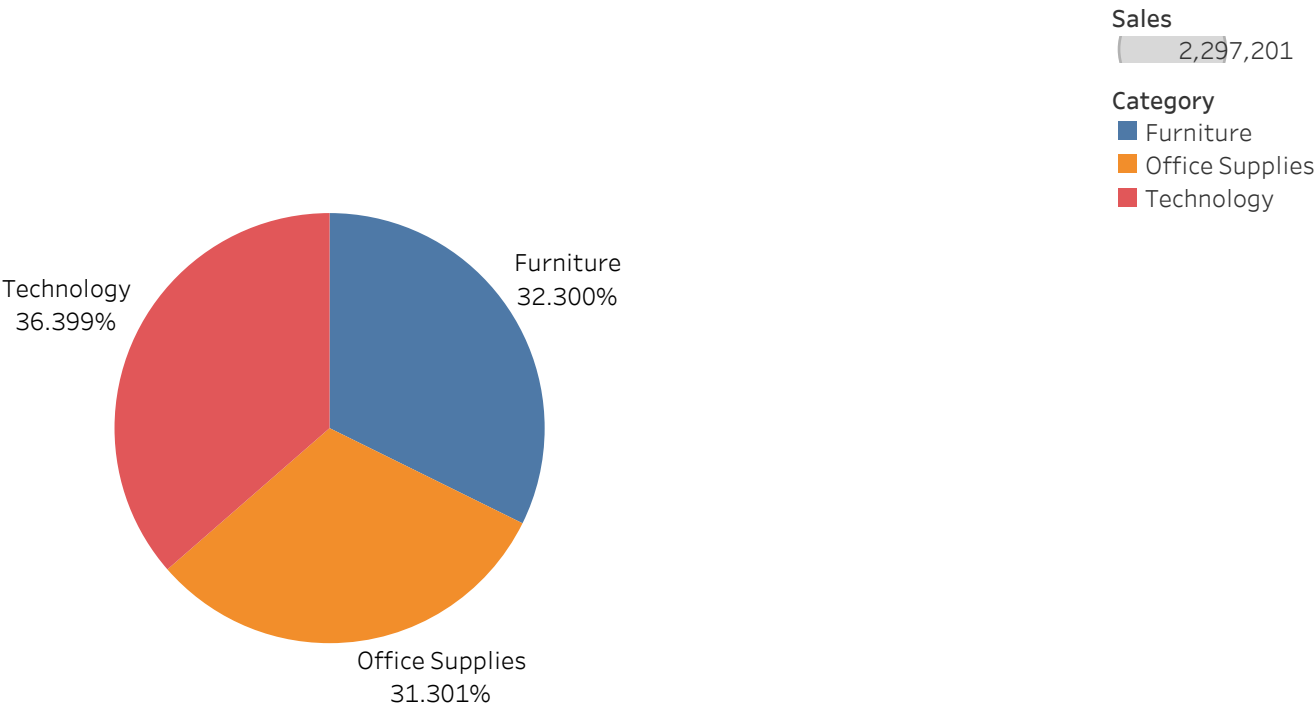
Sum of Sales for each Region broken down by Segment. The data is filtered on Category, which keeps Furniture, Office Supplies and Technology.

segment by sales
by highlighting



Sum of Sales for each Segment.
Color shows details about
Region.

Sales by Category



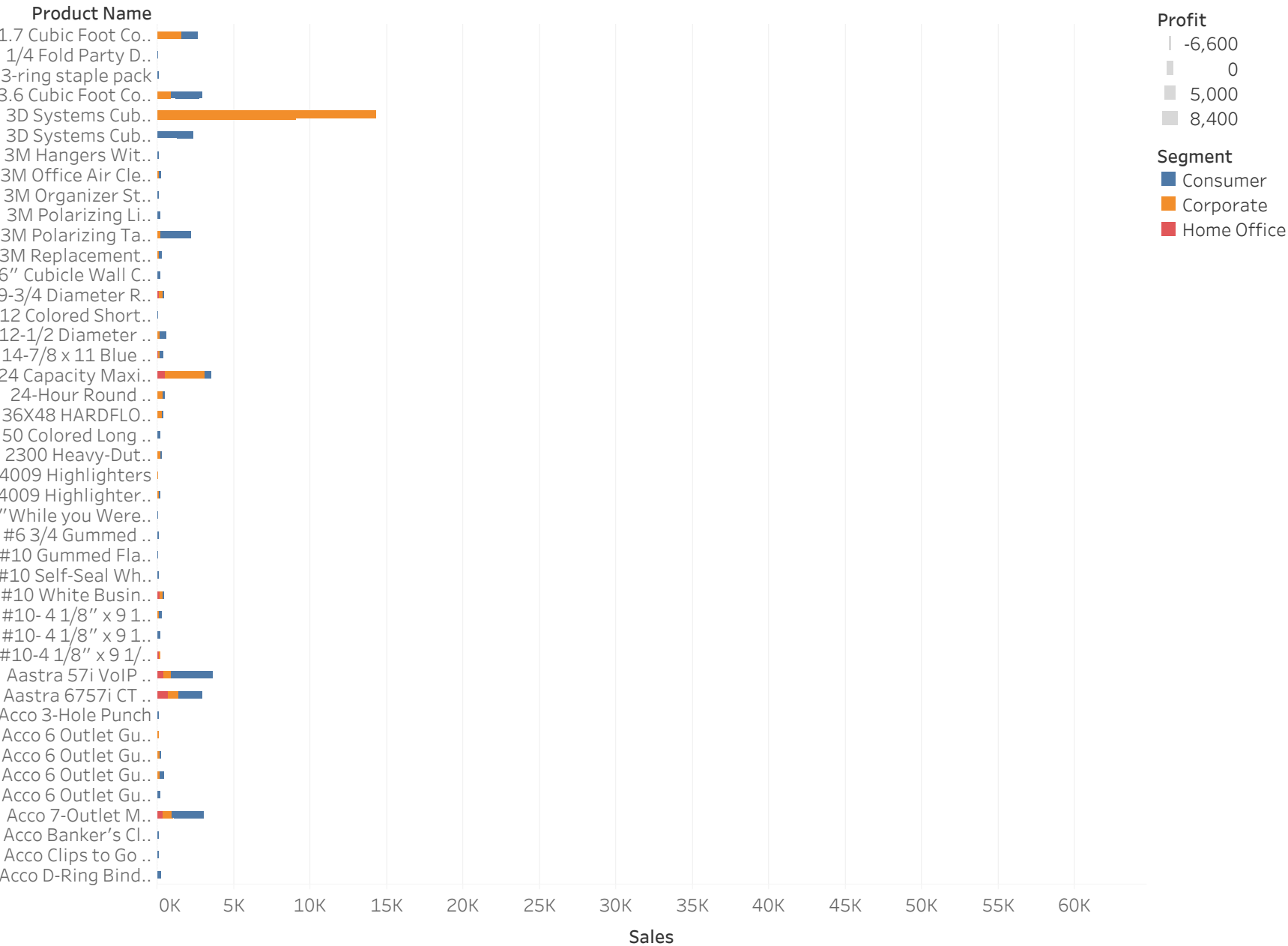
Category and % of Total Sales. Color shows details about Category. Size shows sum of Sales. The marks are labeled by Category and % of Total Sales.

sales by cities



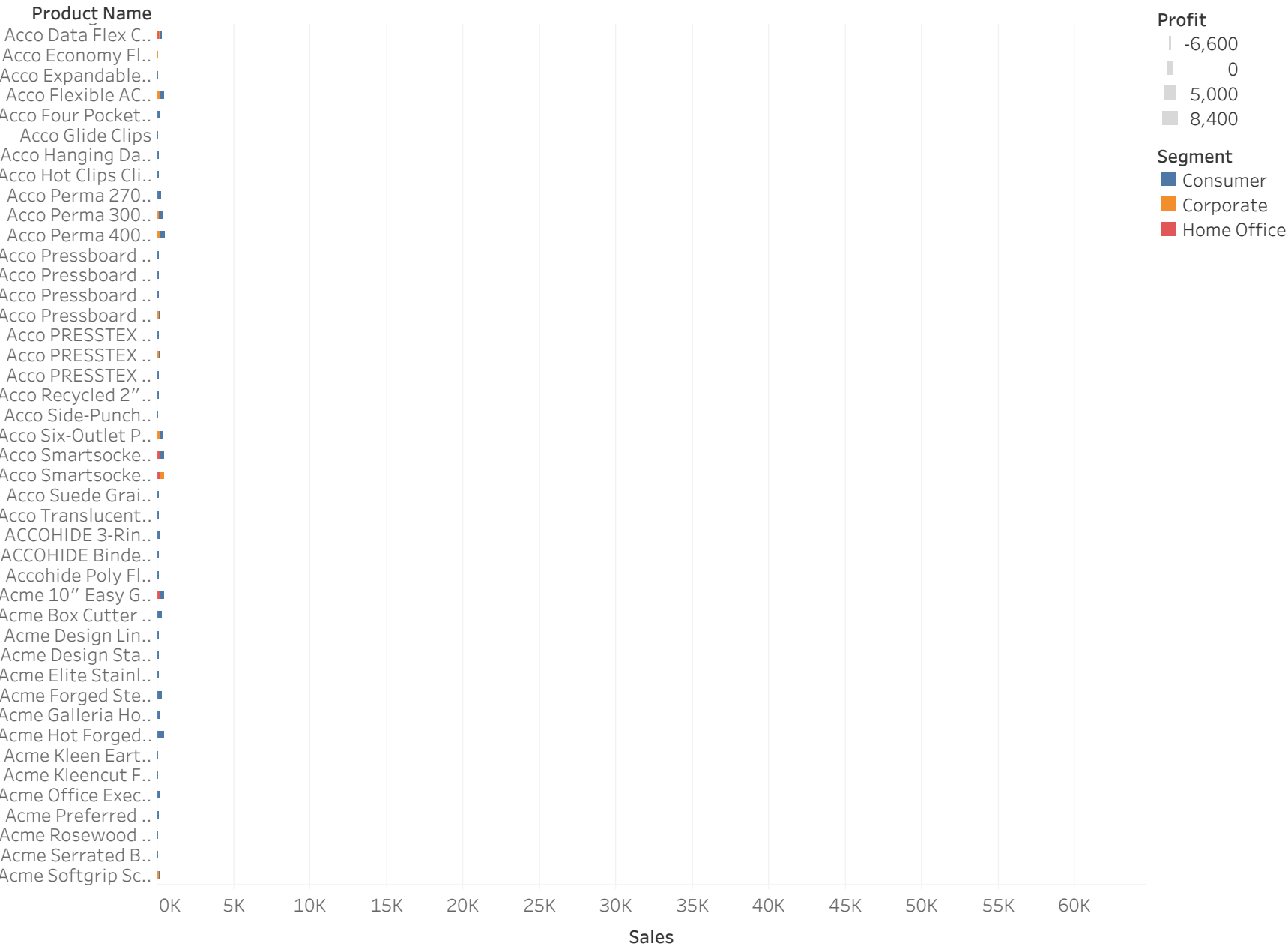
Map based on Longitude (generated) and Latitude (generated). Color shows sum of Sales. Size shows sum of Profit. The marks are labeled by State.

Sheet 5



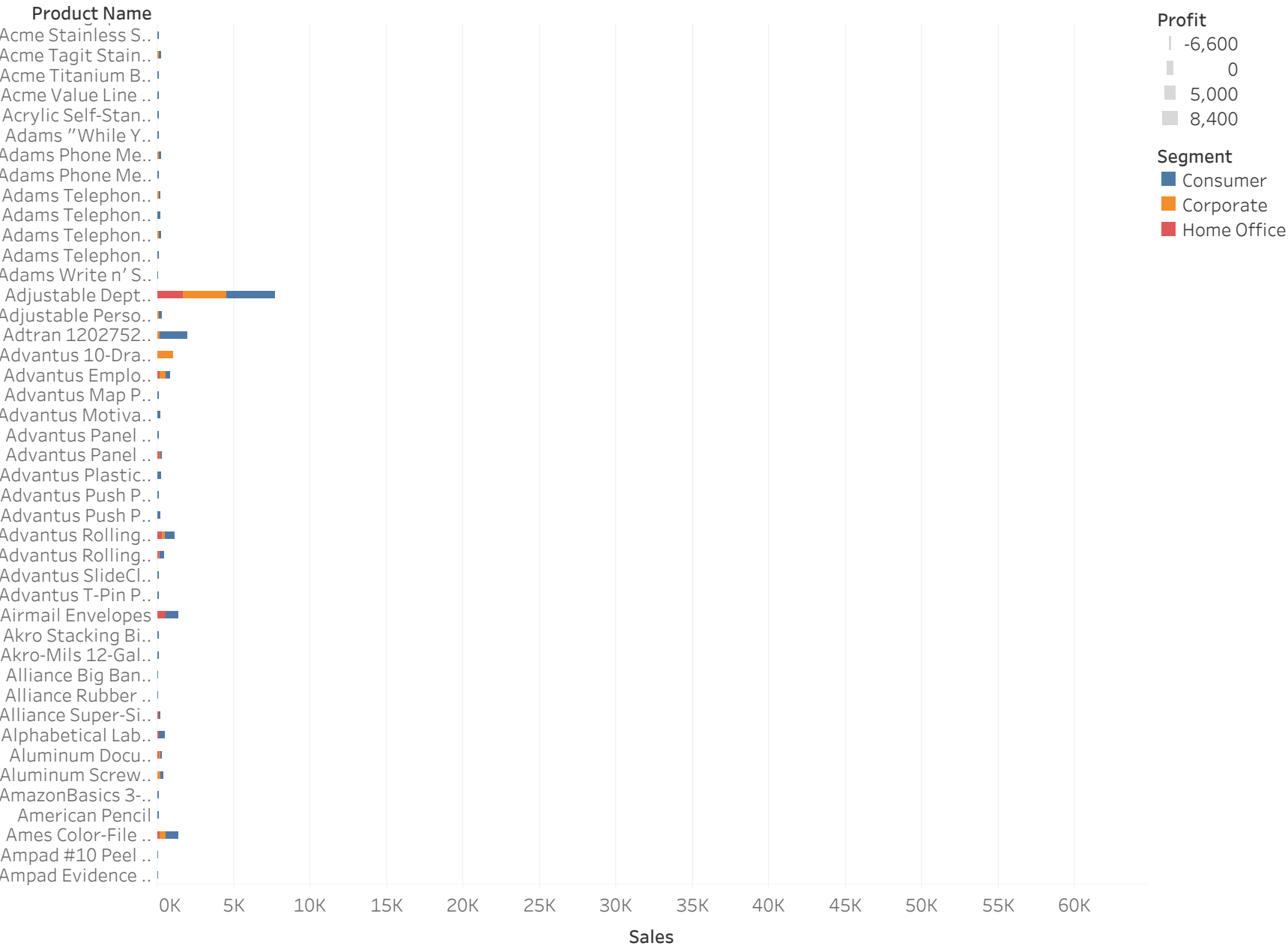
Sum of Sales for each Product Name. Color shows details about Segment. Size shows sum of Profit. Details are shown for Order ID.

Sheet 5



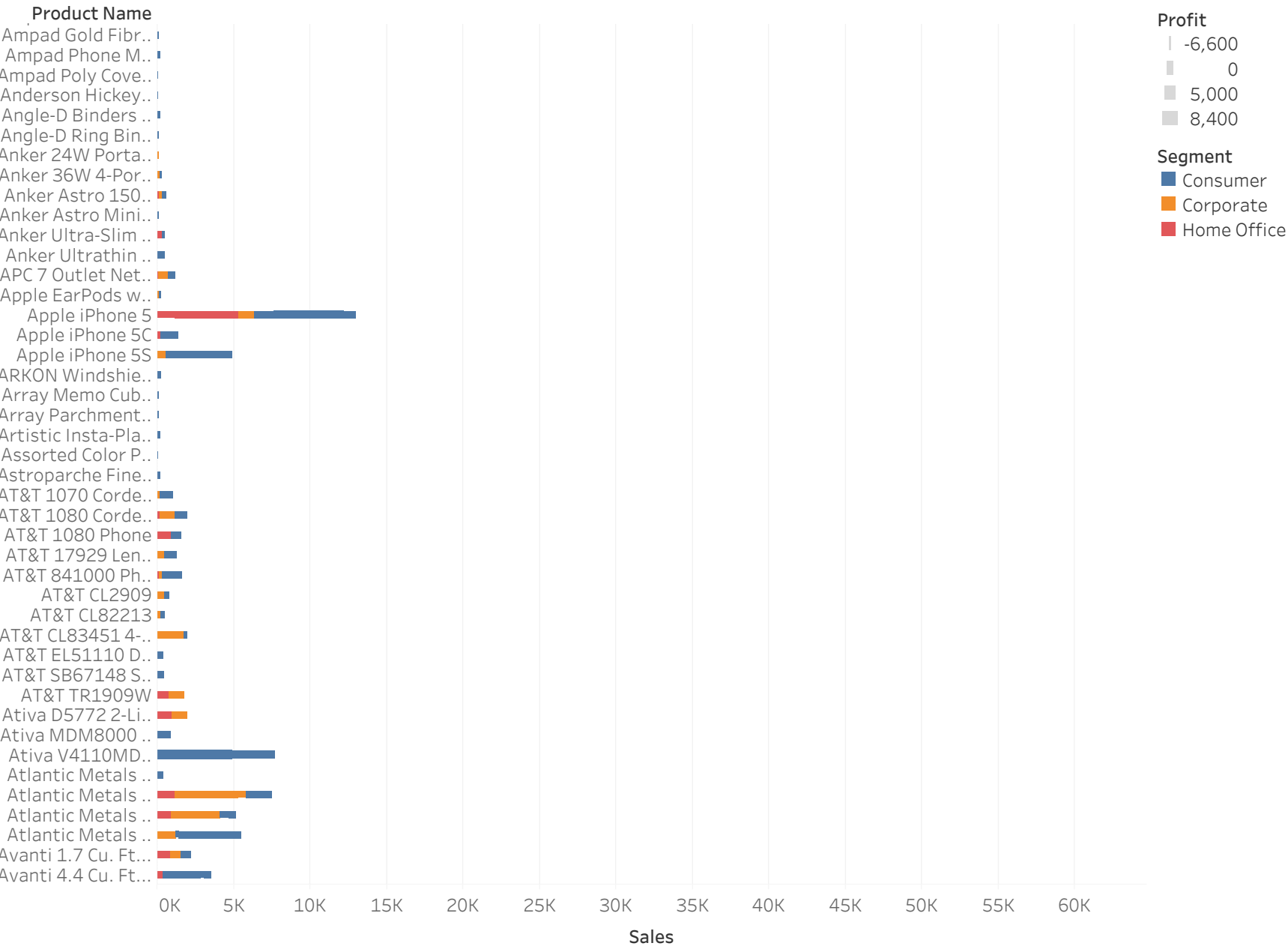
Sum of Sales for each Product Name. Color shows details about Segment. Size shows sum of Profit. Details are shown for Order ID.

Sheet 5



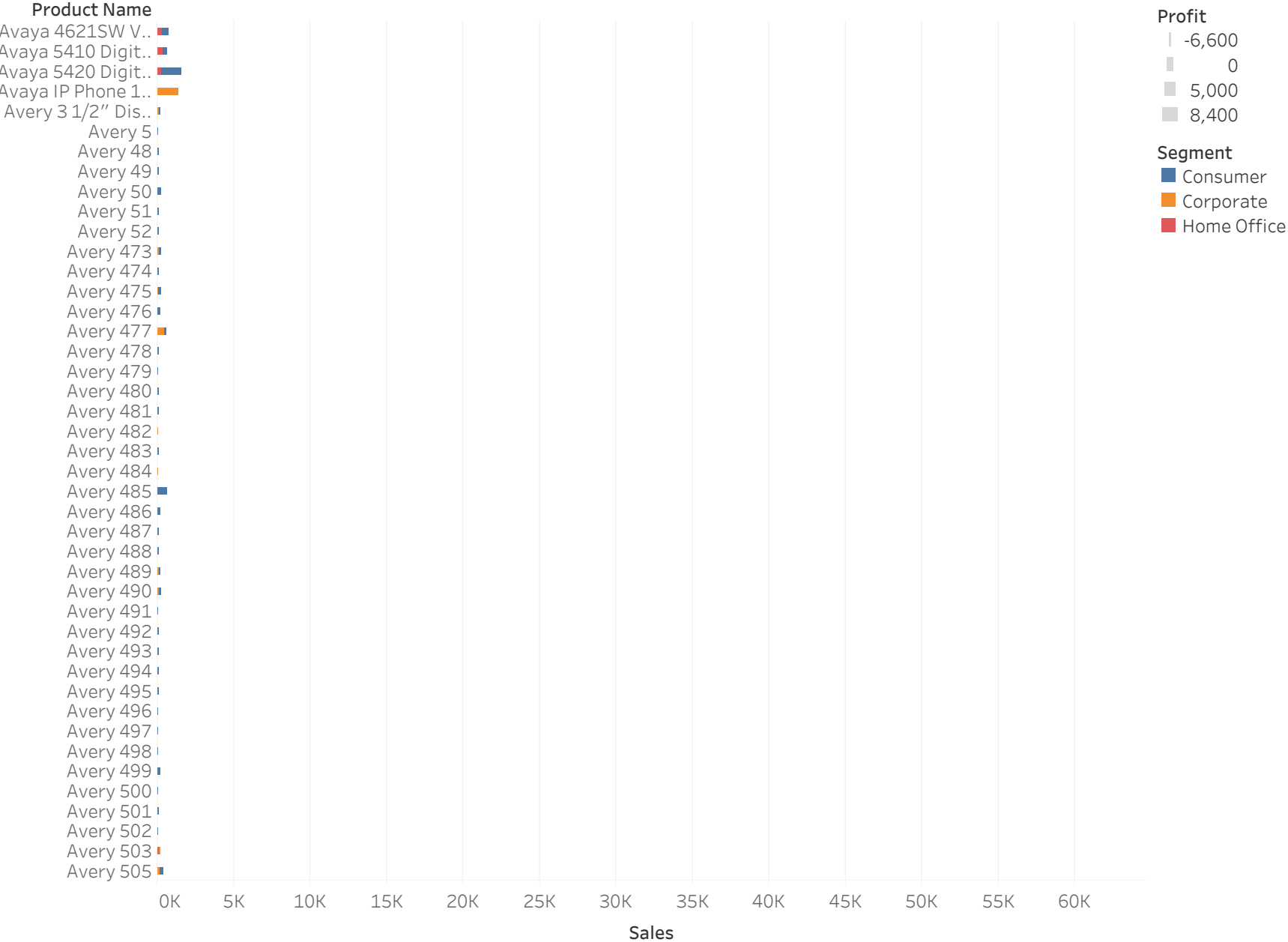
Sum of Sales for each Product Name. Color shows details about Segment. Size shows sum of Profit. Details are shown for Order ID.

Sheet 5



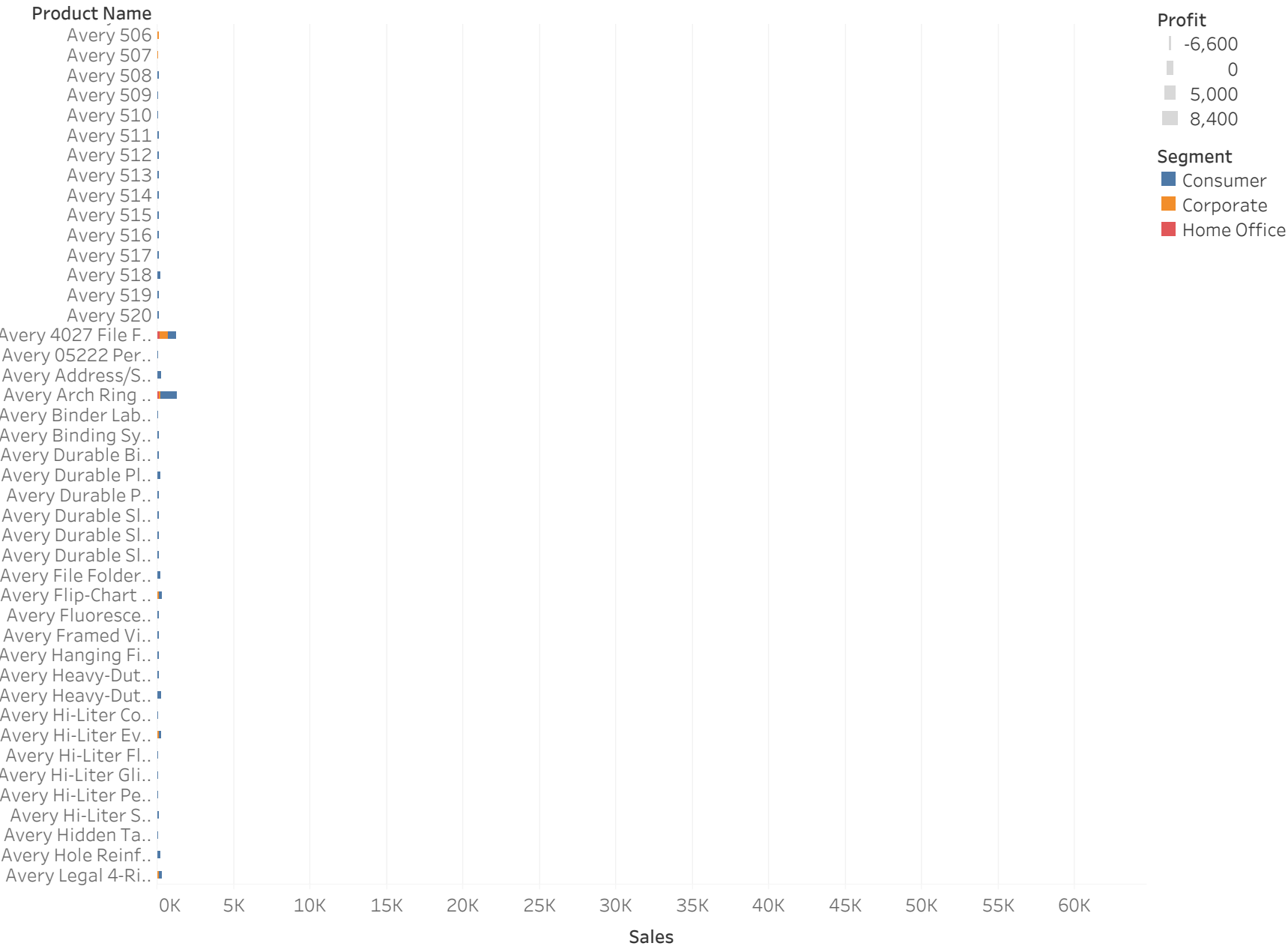
Sum of Sales for each Product Name. Color shows details about Segment. Size shows sum of Profit. Details are shown for Order ID.

Sheet 5



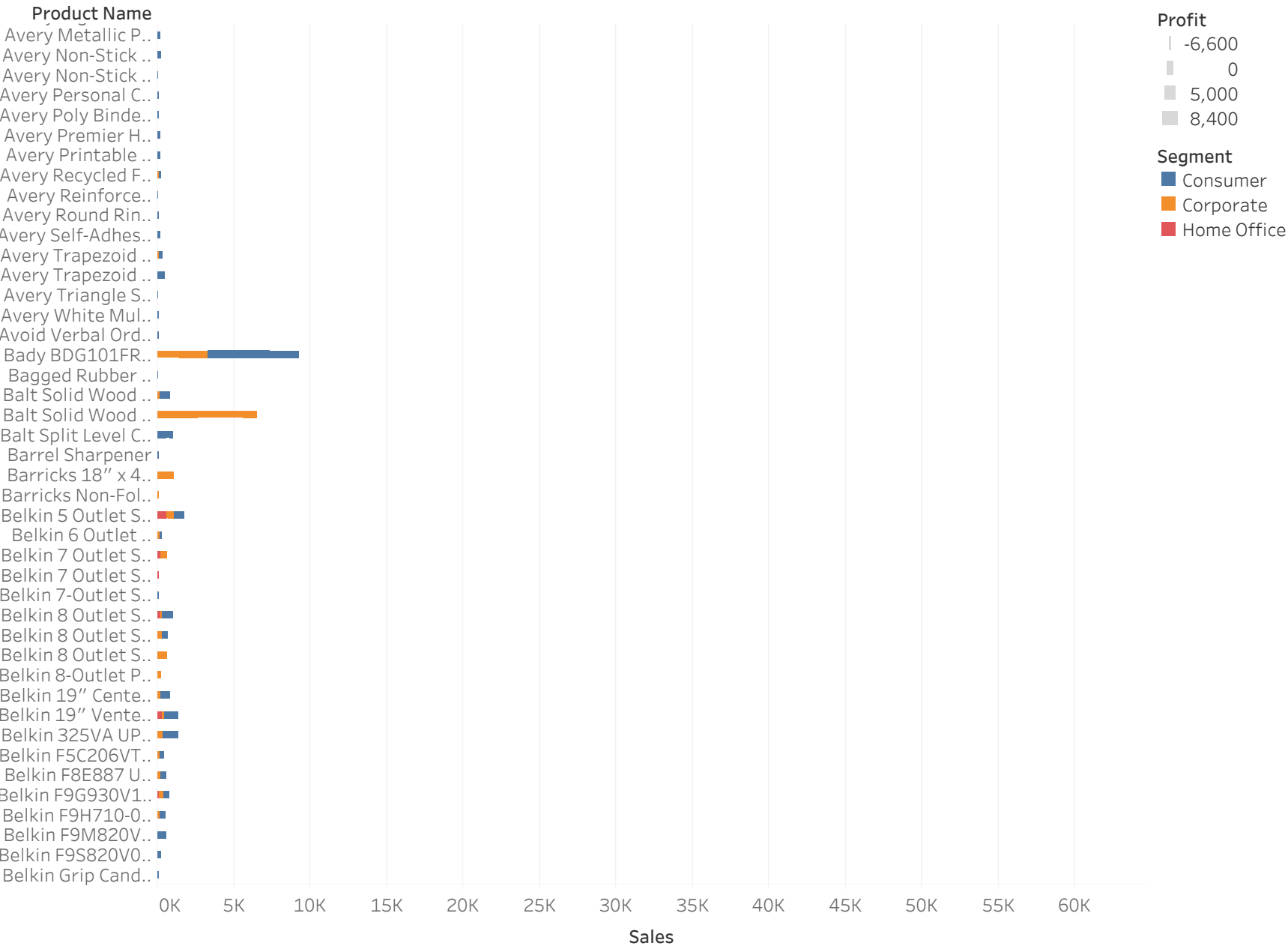
Sum of Sales for each Product Name. Color shows details about Segment. Size shows sum of Profit. Details are shown for Order ID.

Sheet 5



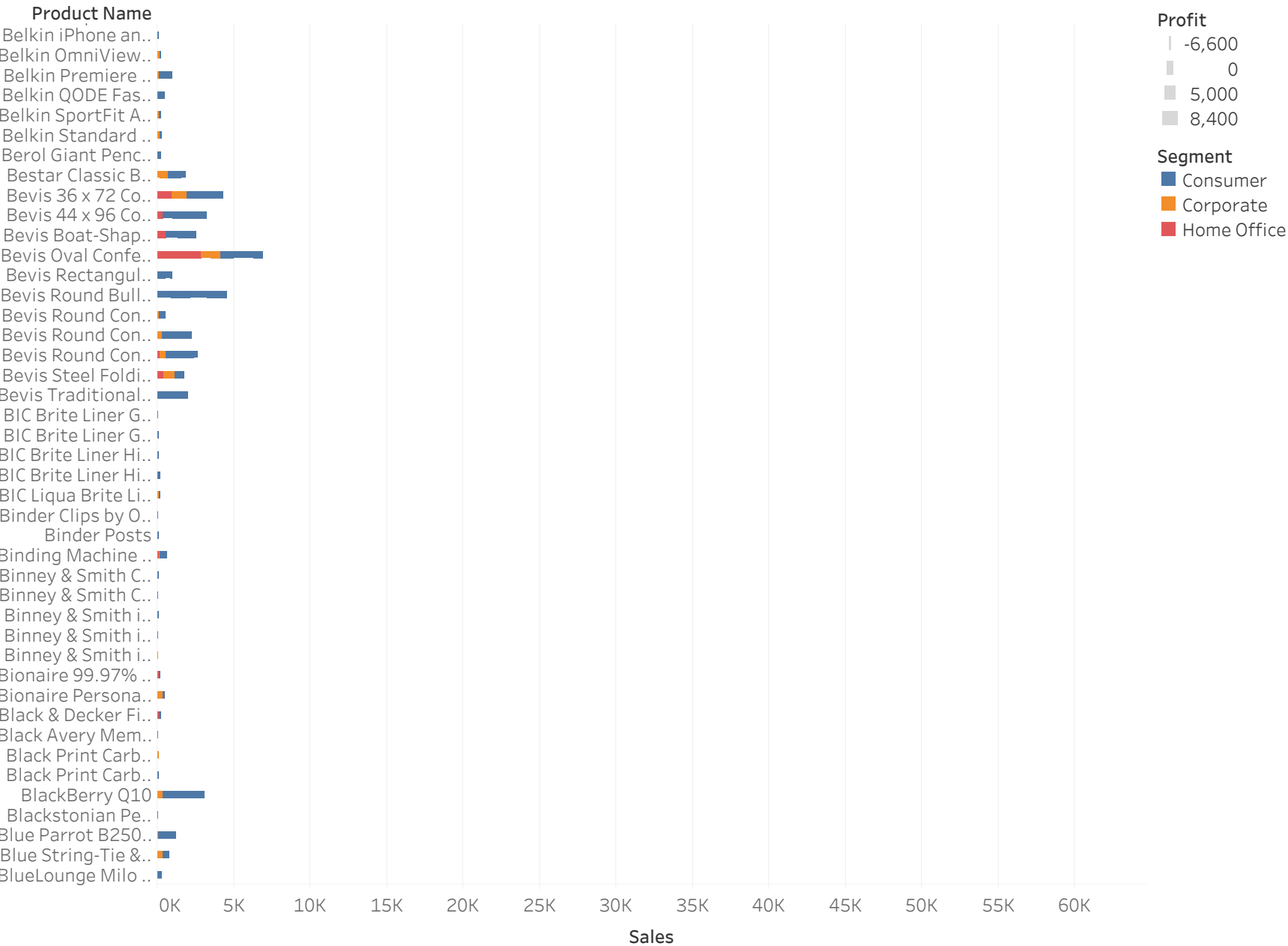
Sum of Sales for each Product Name. Color shows details about Segment. Size shows sum of Profit. Details are shown for Order ID.

Sheet 5



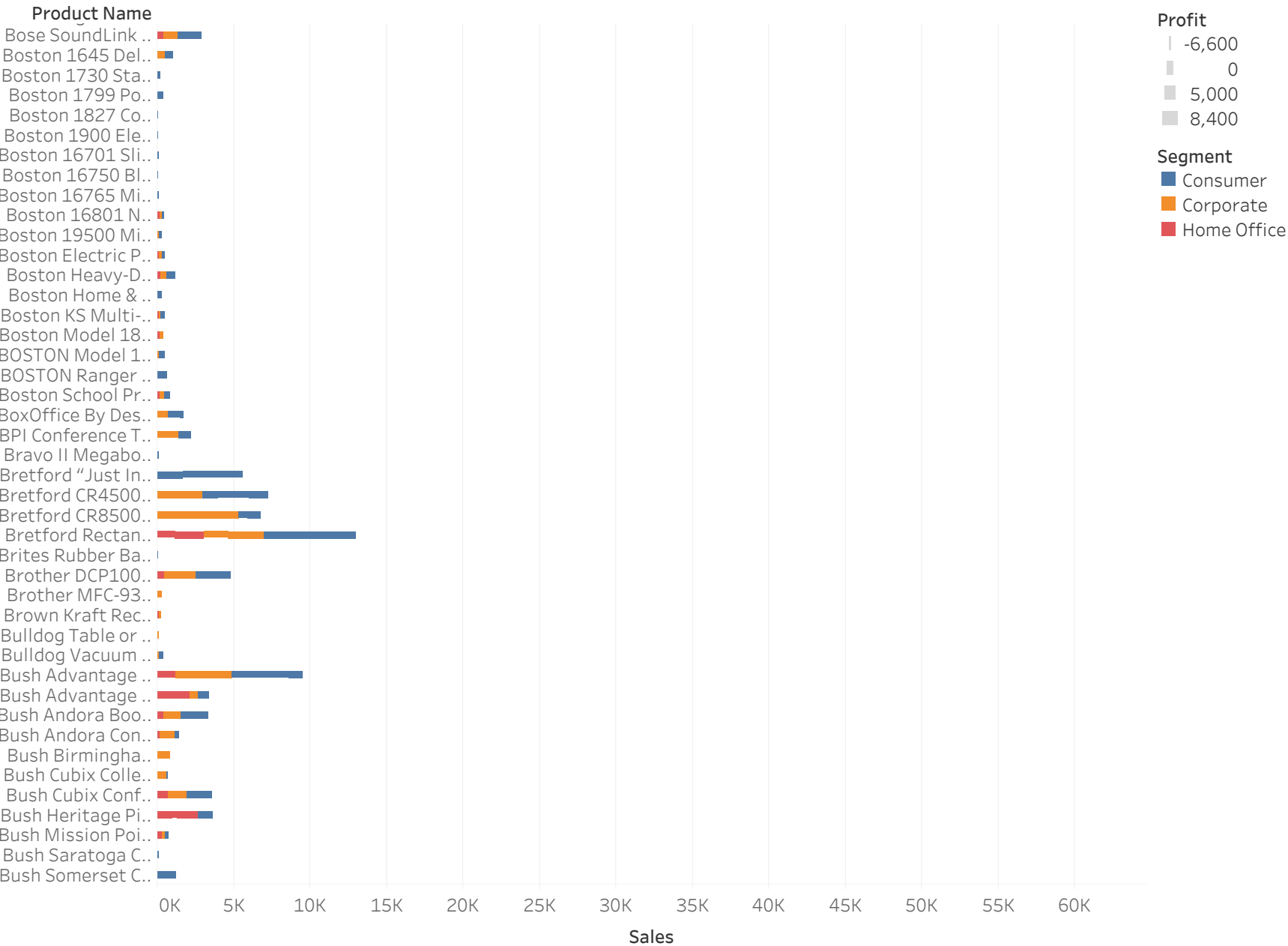
Sum of Sales for each Product Name. Color shows details about Segment. Size shows sum of Profit. Details are shown for Order ID.

Sheet 5



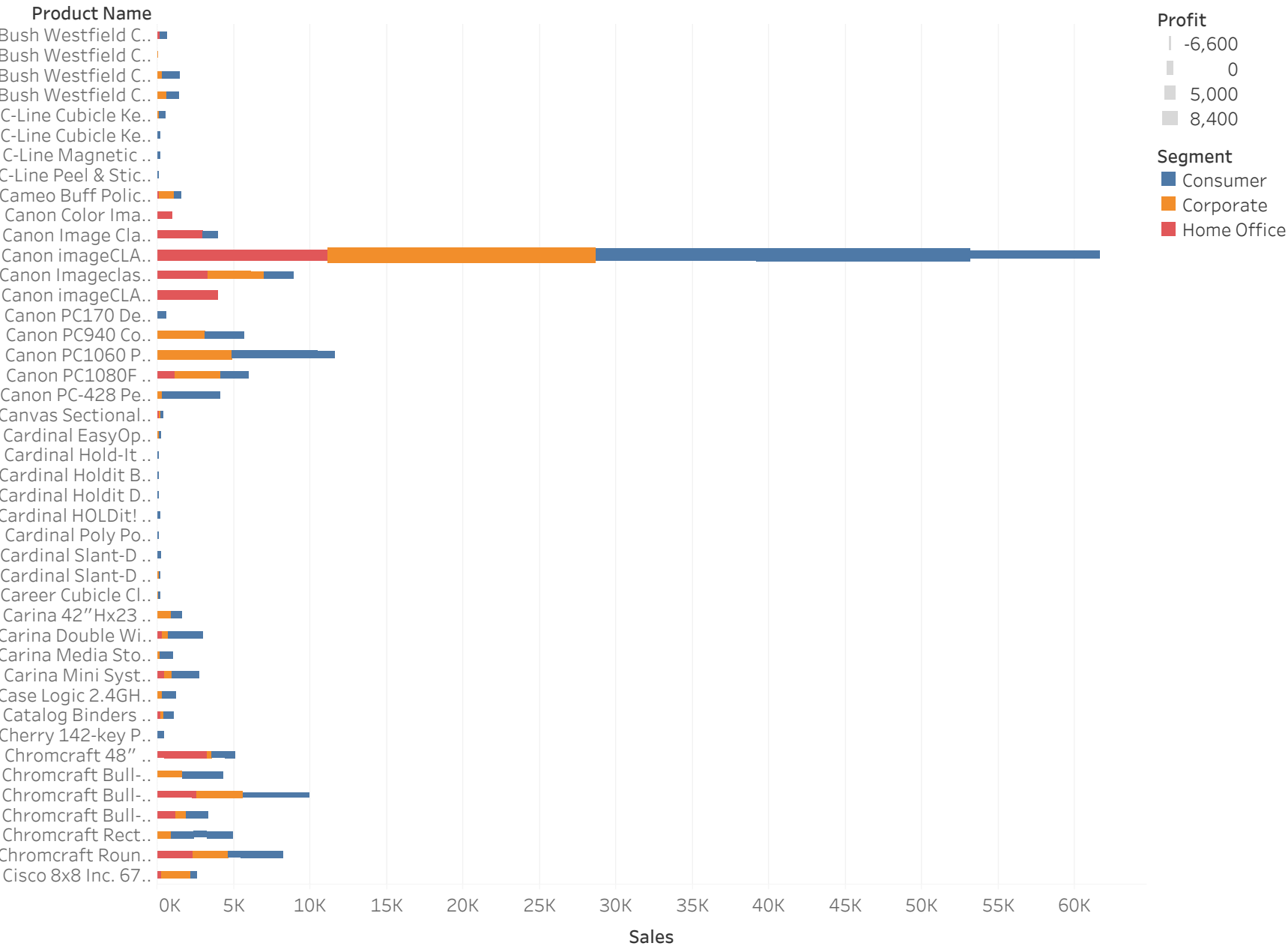
Sum of Sales for each Product Name. Color shows details about Segment. Size shows sum of Profit. Details are shown for Order ID.

Sheet 5



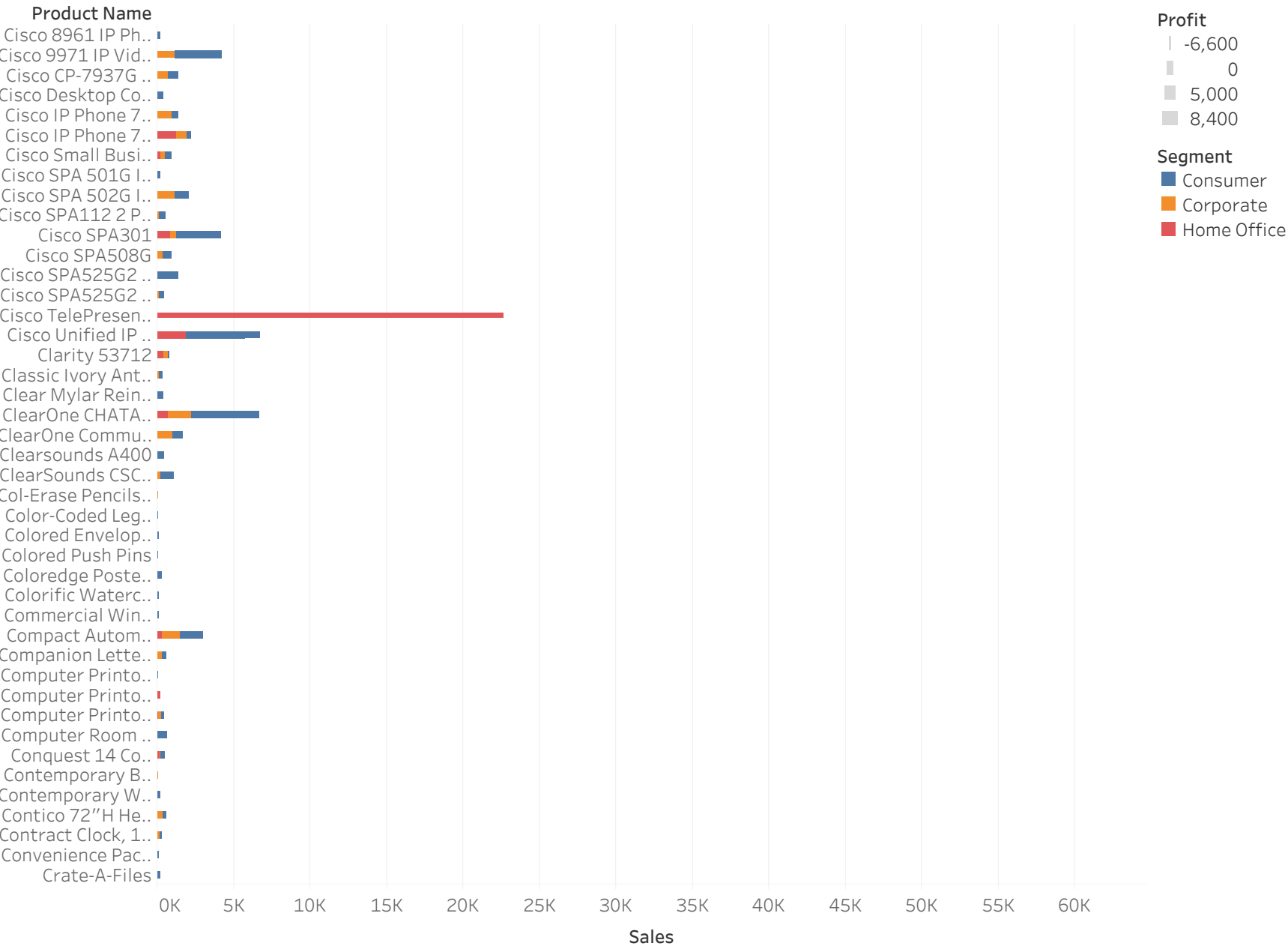
Sum of Sales for each Product Name. Color shows details about Segment. Size shows sum of Profit. Details are shown for Order ID.

Sheet 5



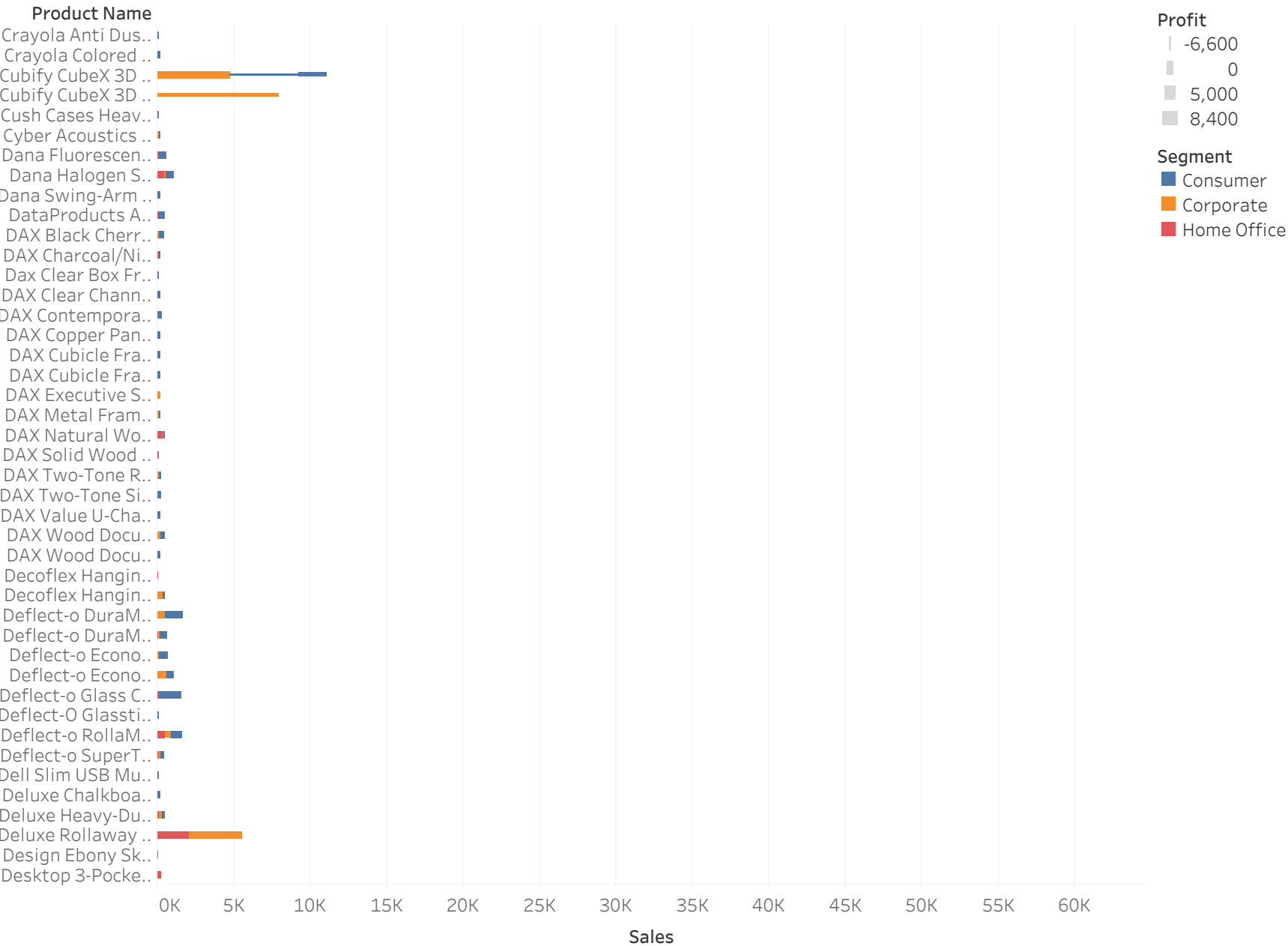
Sum of Sales for each Product Name. Color shows details about Segment. Size shows sum of Profit. Details are shown for Order ID.

Sheet 5



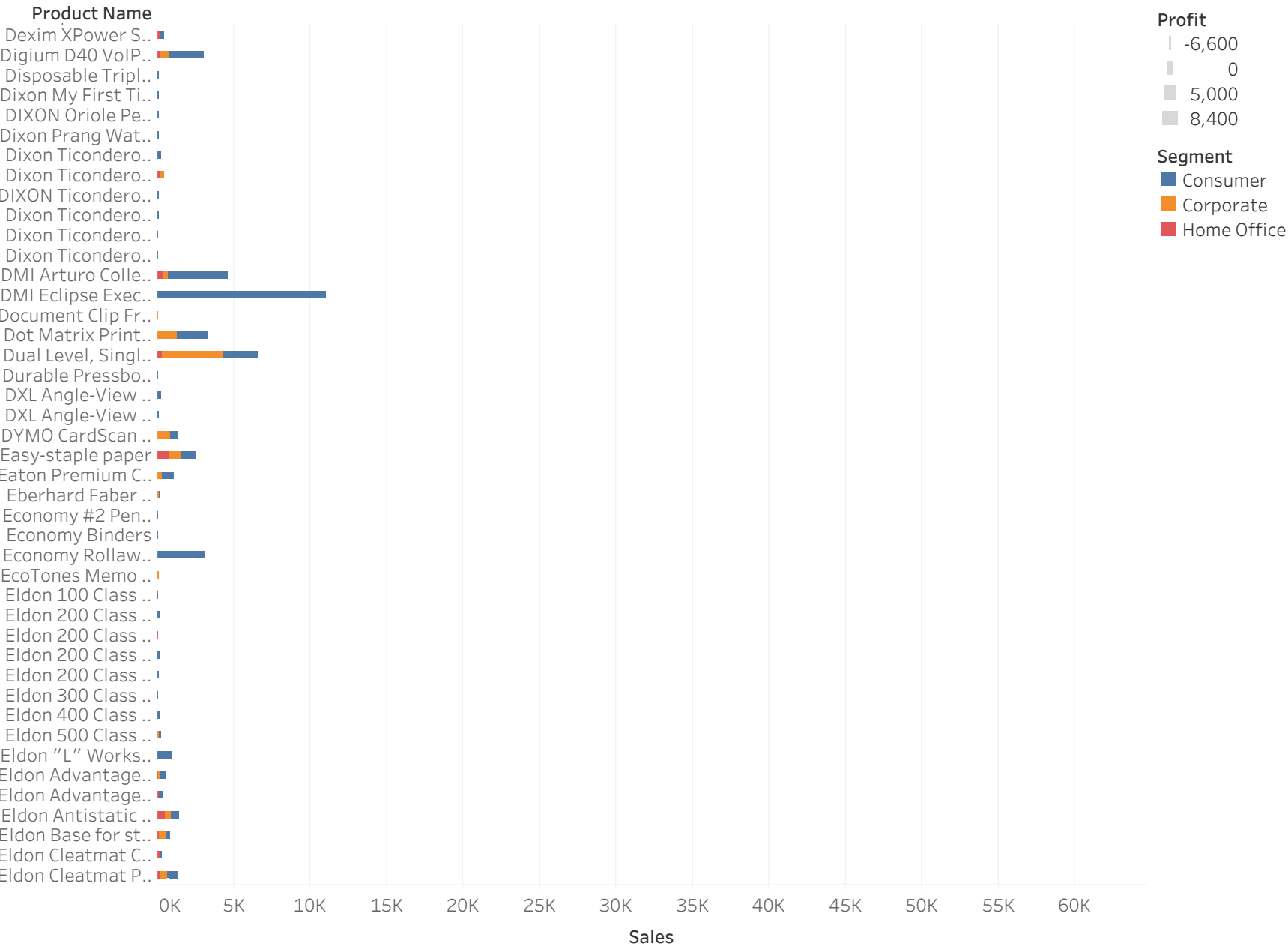
Sum of Sales for each Product Name. Color shows details about Segment. Size shows sum of Profit. Details are shown for Order ID.

Sheet 5



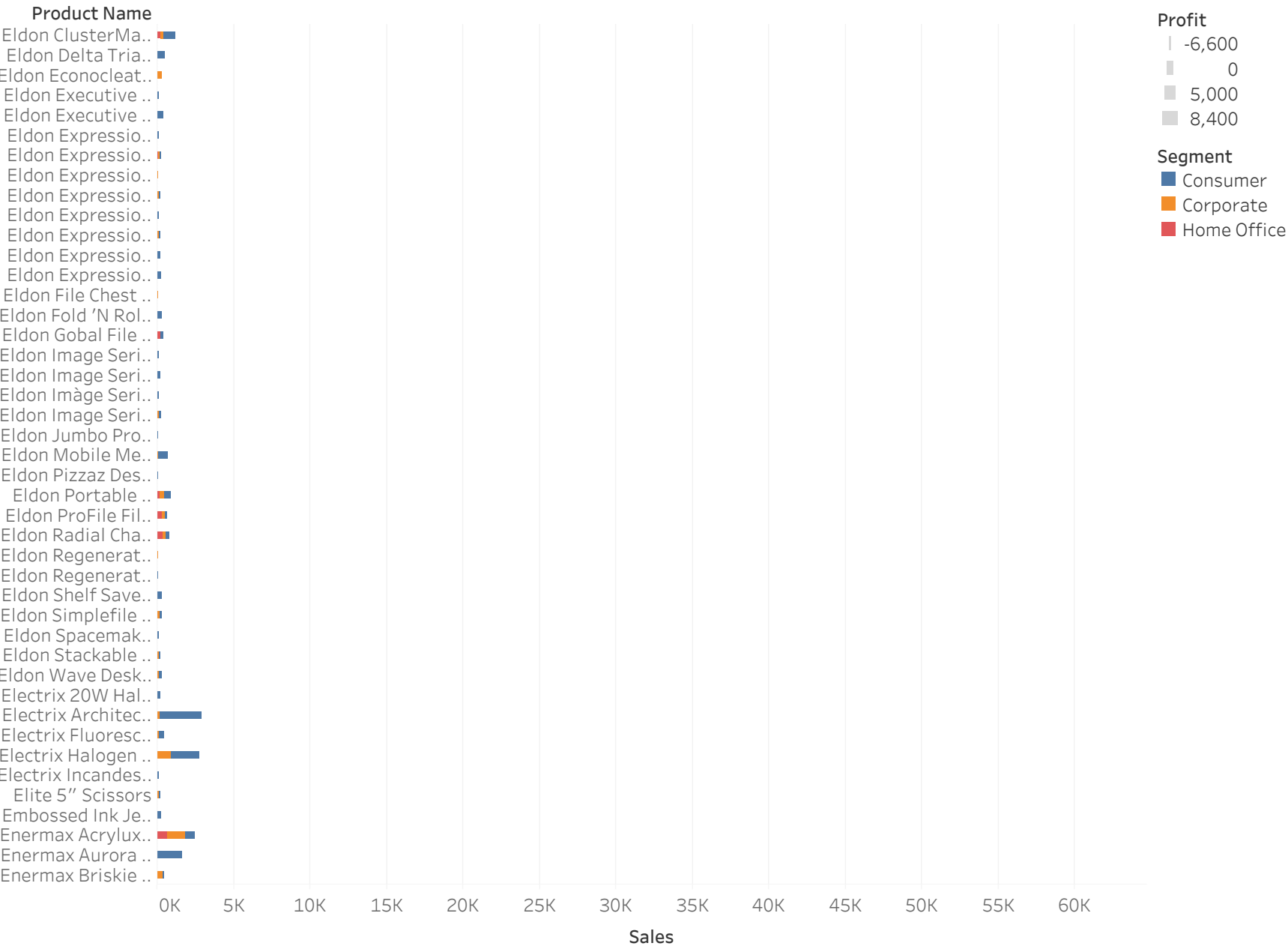
Sum of Sales for each Product Name. Color shows details about Segment. Size shows sum of Profit. Details are shown for Order ID.

Sheet 5



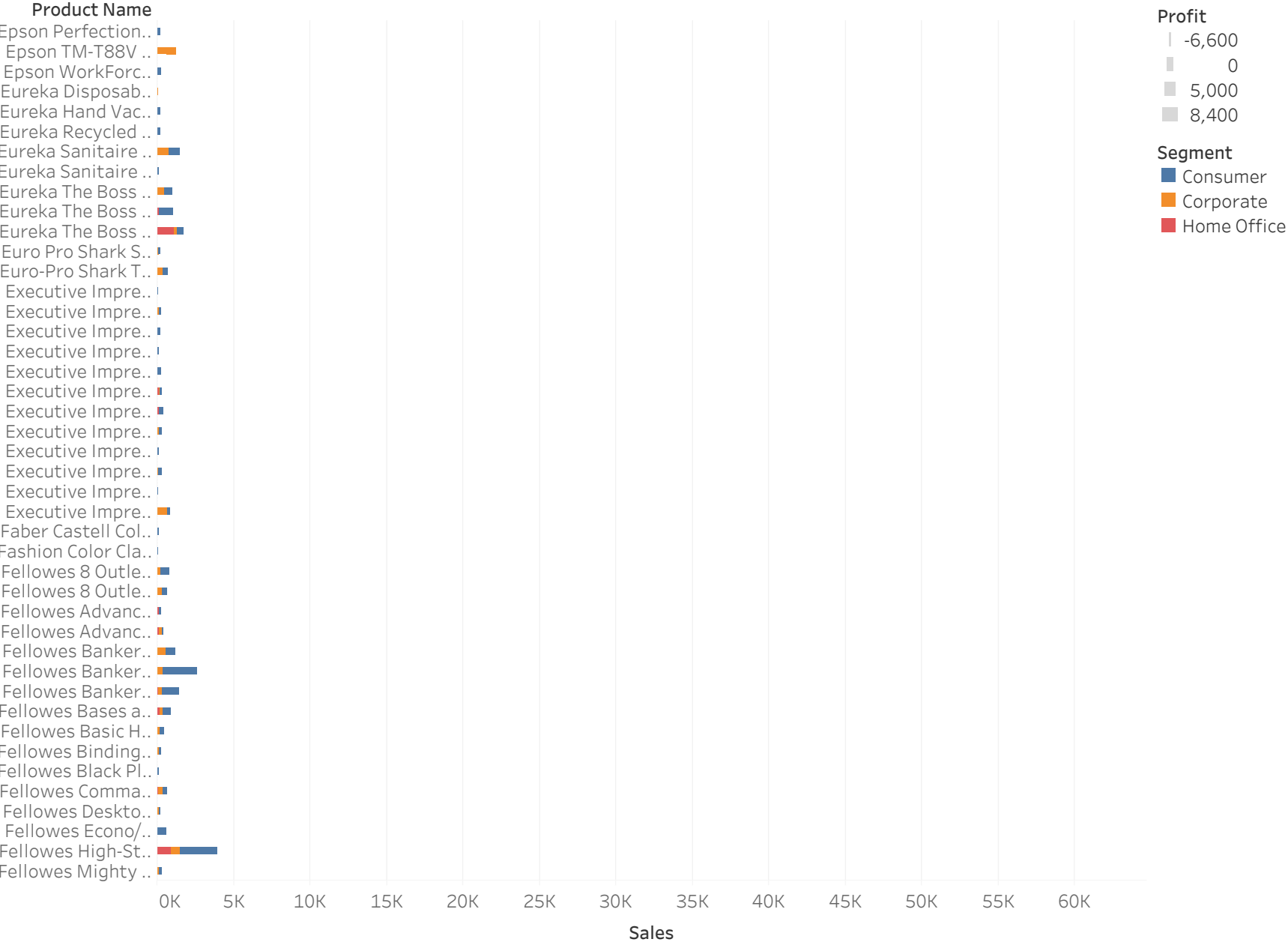
Sum of Sales for each Product Name. Color shows details about Segment. Size shows sum of Profit. Details are shown for Order ID.

Sheet 5



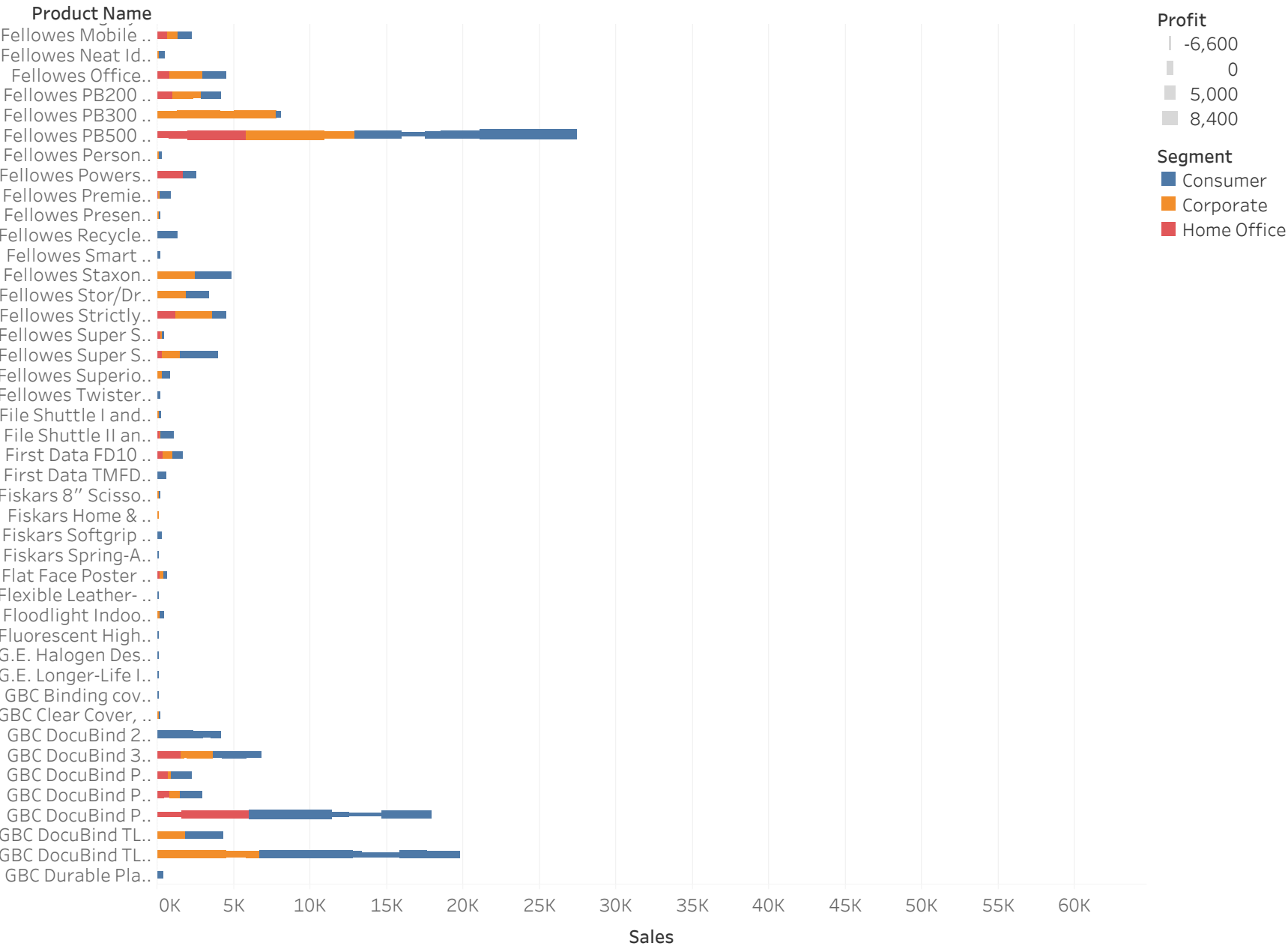
Sum of Sales for each Product Name. Color shows details about Segment. Size shows sum of Profit. Details are shown for Order ID.

Sheet 5



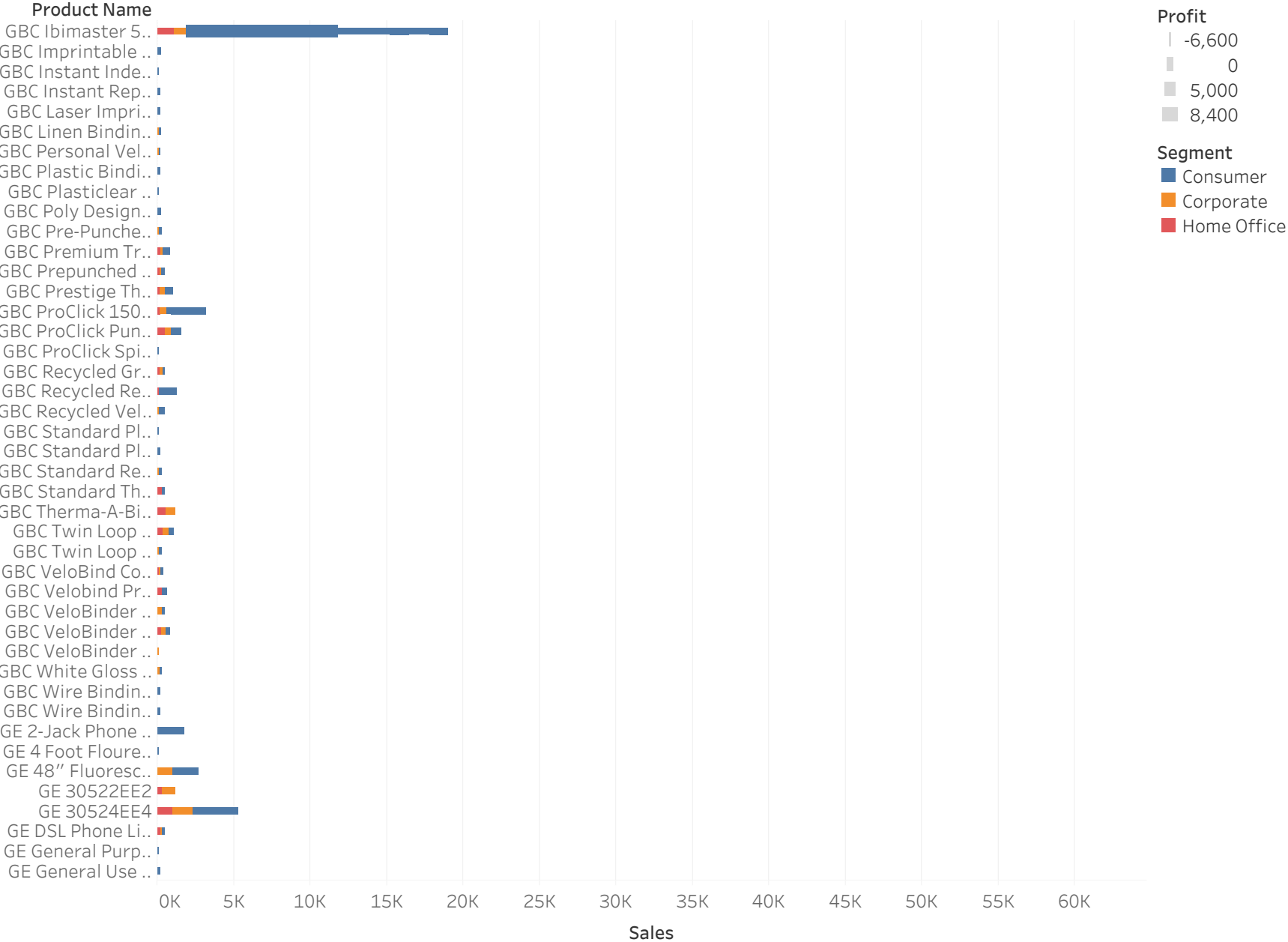
Sum of Sales for each Product Name. Color shows details about Segment. Size shows sum of Profit. Details are shown for Order ID.

Sheet 5



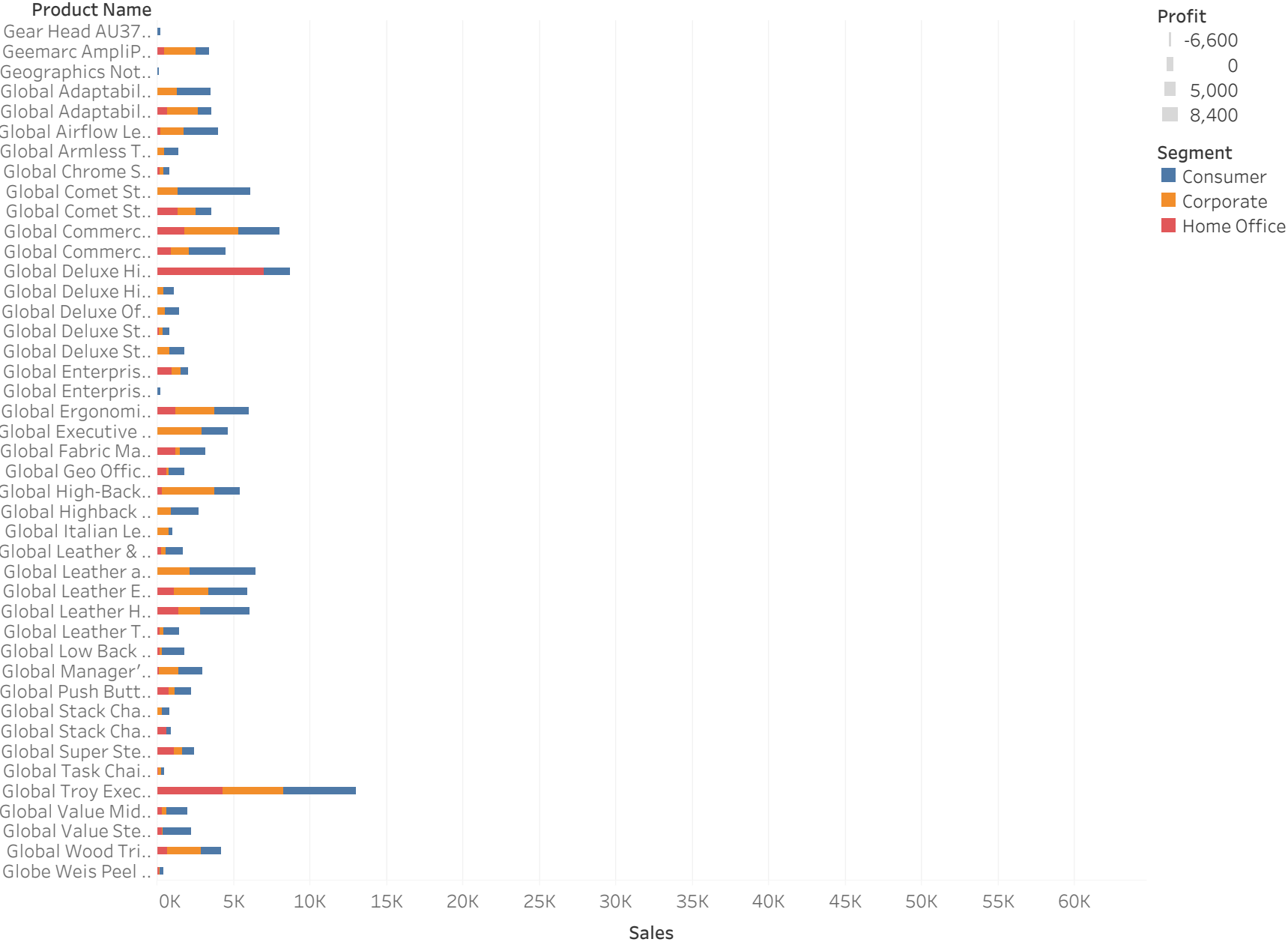
Sum of Sales for each Product Name. Color shows details about Segment. Size shows sum of Profit. Details are shown for Order ID.

Sheet 5



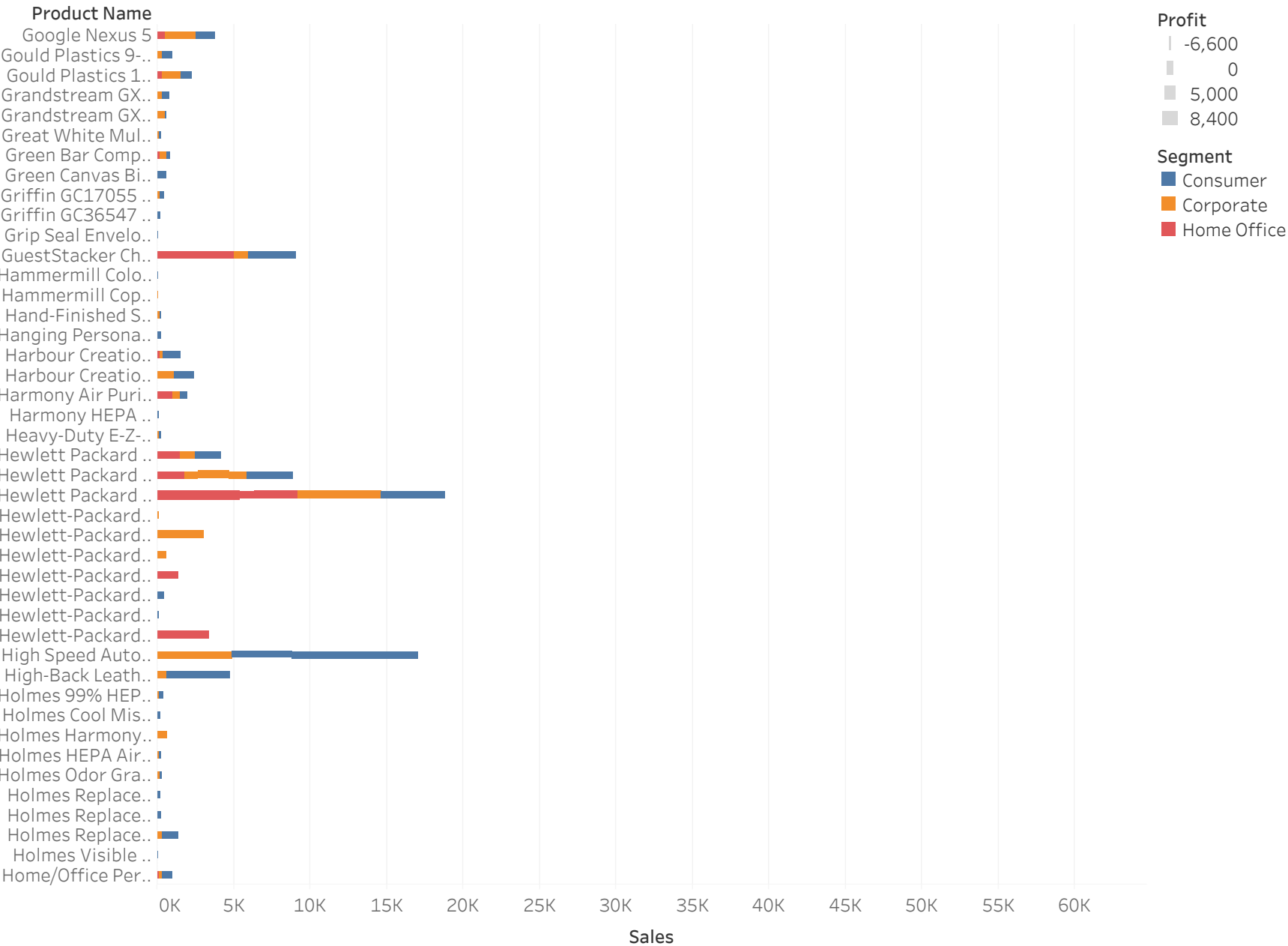
Sum of Sales for each Product Name. Color shows details about Segment. Size shows sum of Profit. Details are shown for Order ID.

Sheet 5



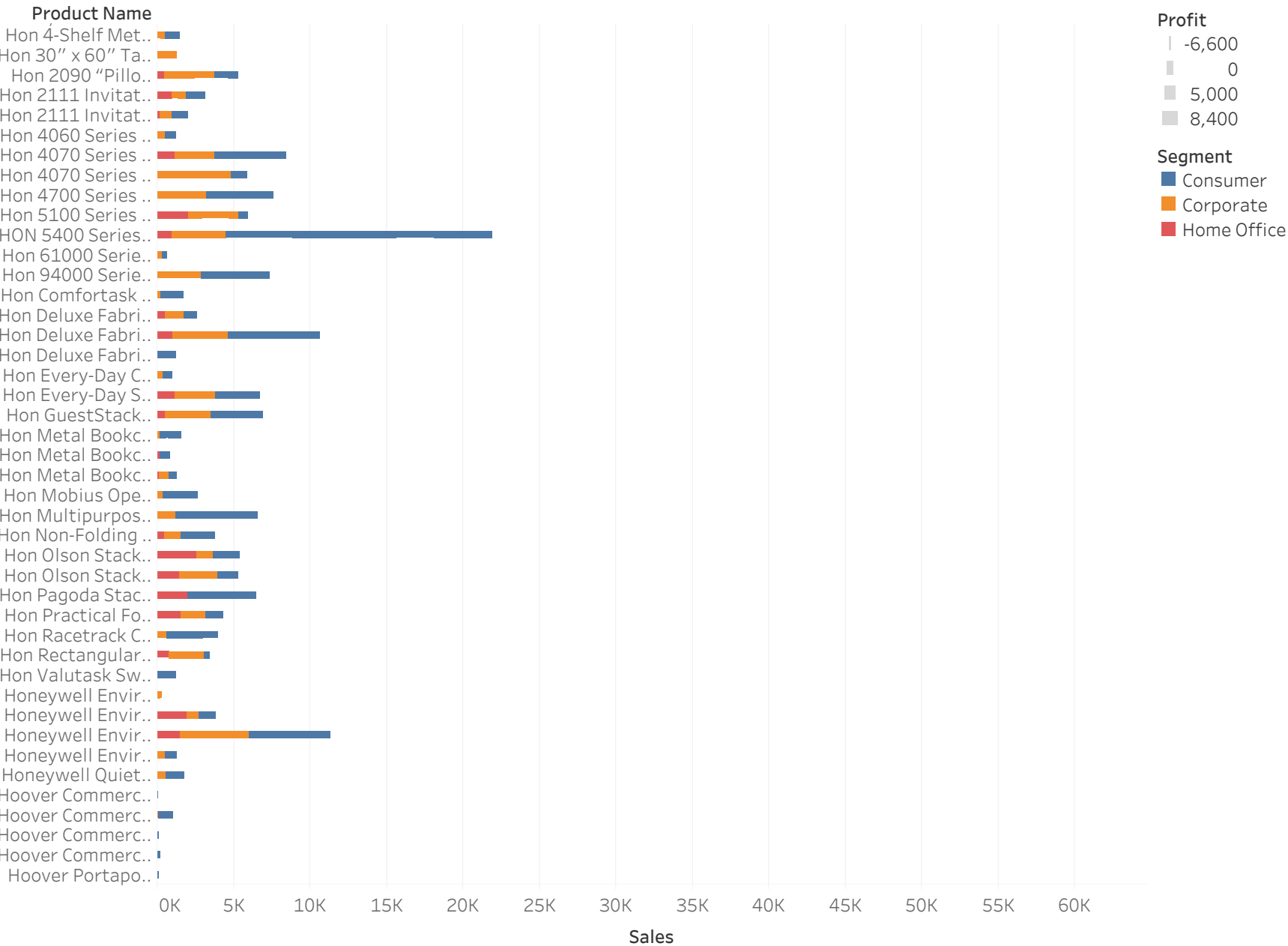
Sum of Sales for each Product Name. Color shows details about Segment. Size shows sum of Profit. Details are shown for Order ID.

Sheet 5



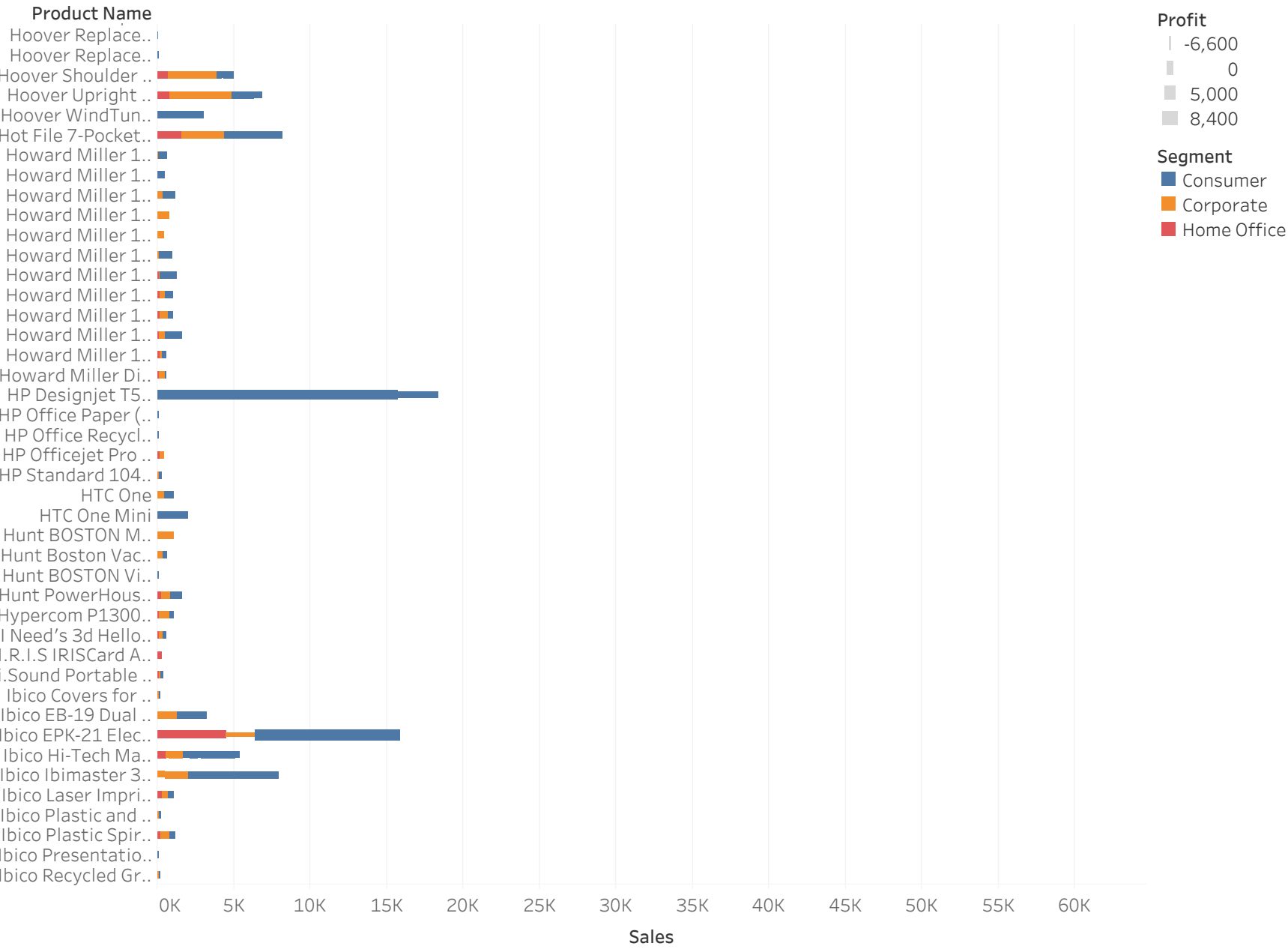
Sum of Sales for each Product Name. Color shows details about Segment. Size shows sum of Profit. Details are shown for Order ID.

Sheet 5



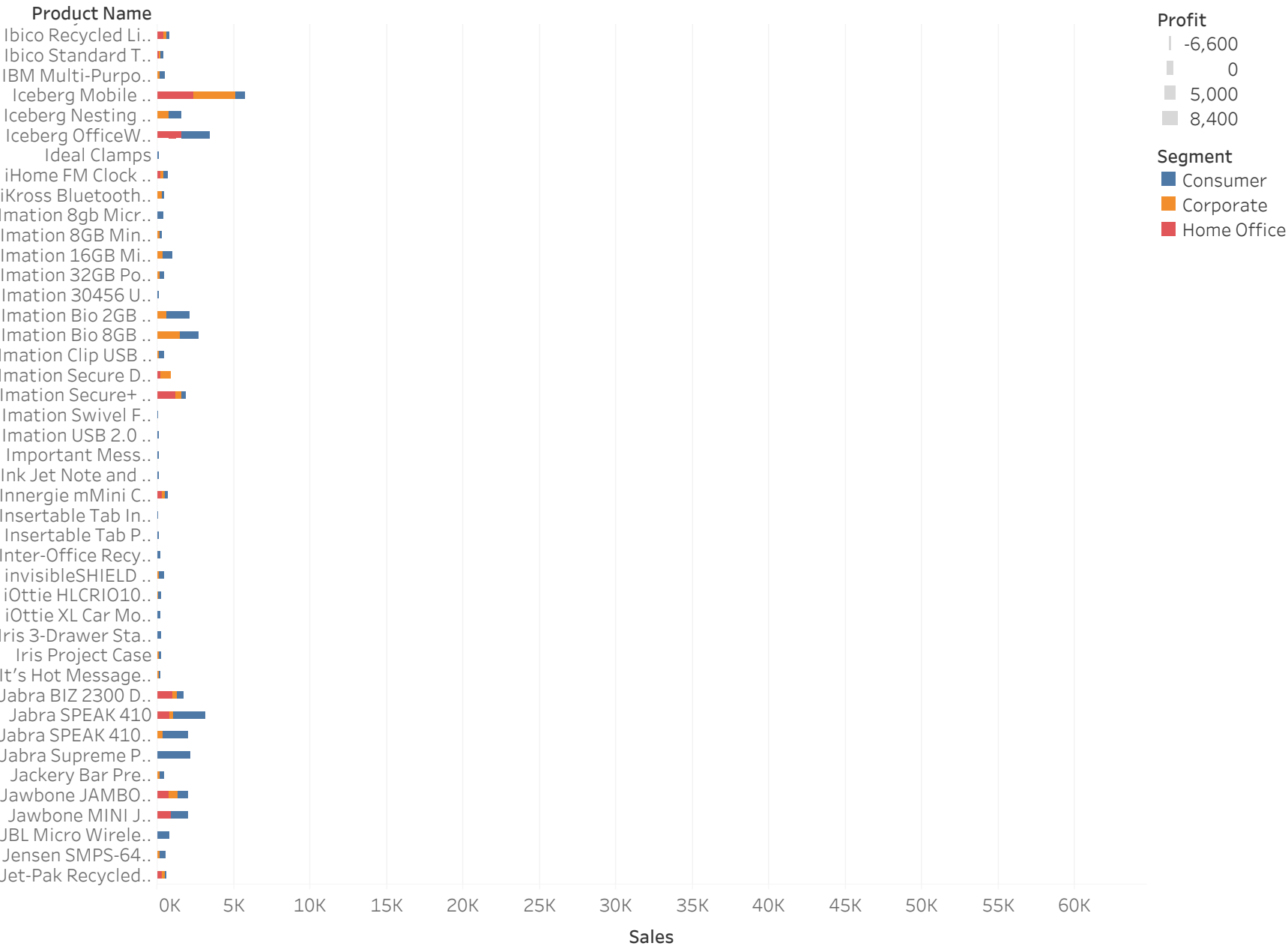
Sum of Sales for each Product Name. Color shows details about Segment. Size shows sum of Profit. Details are shown for Order ID.

Sheet 5



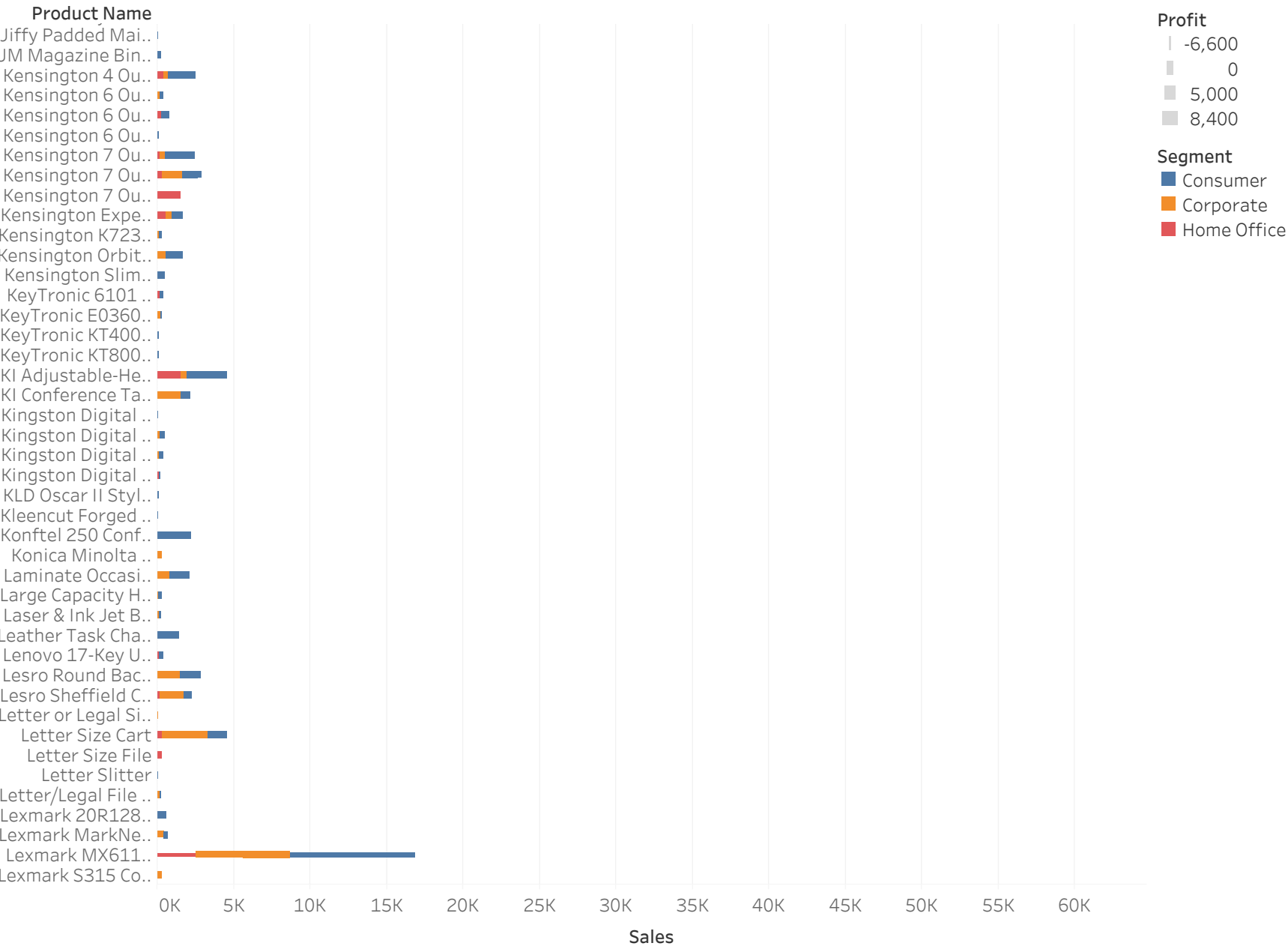
Sum of Sales for each Product Name. Color shows details about Segment. Size shows sum of Profit. Details are shown for Order ID.

Sheet 5



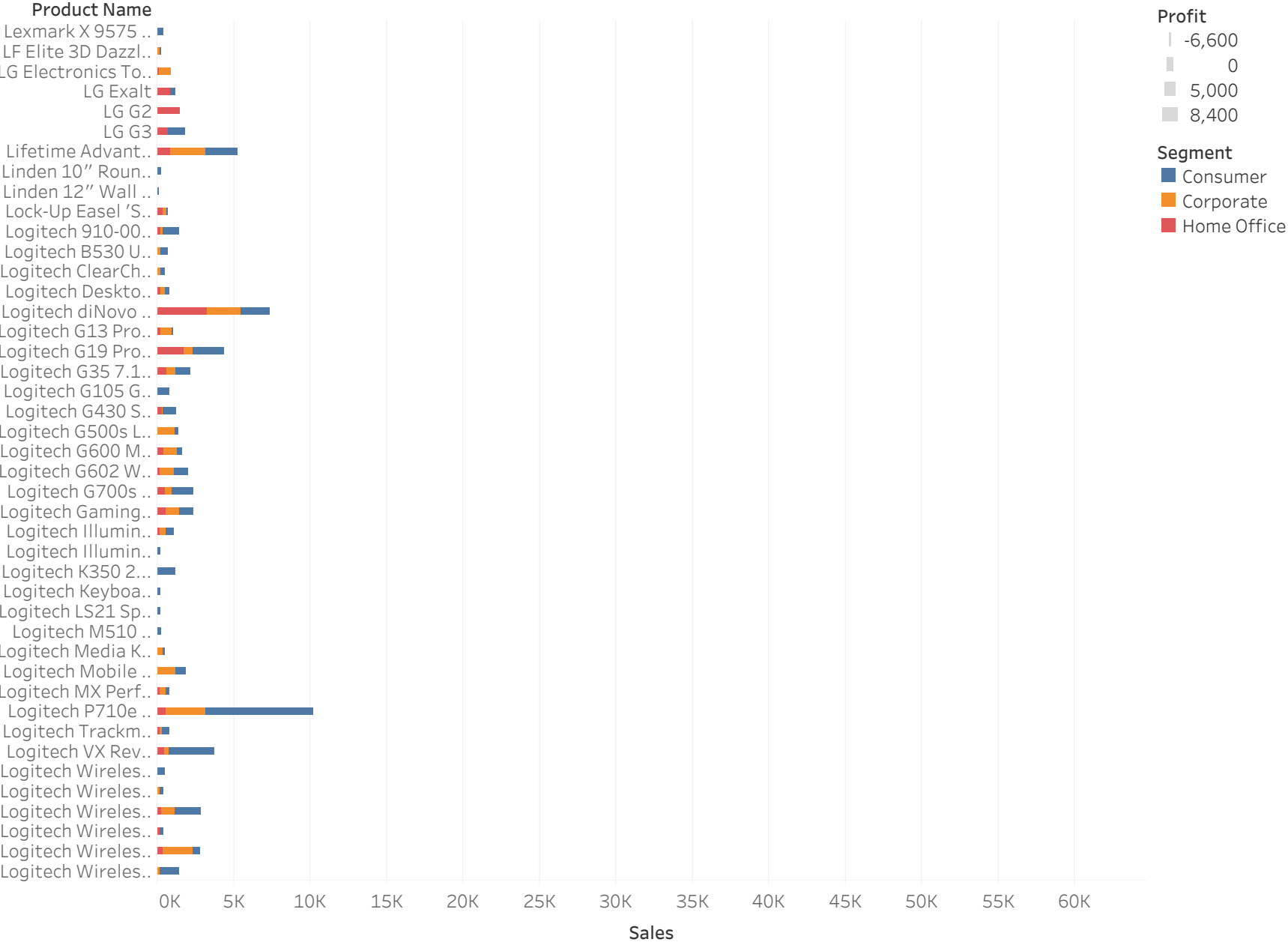
Sum of Sales for each Product Name. Color shows details about Segment. Size shows sum of Profit. Details are shown for Order ID.

Sheet 5



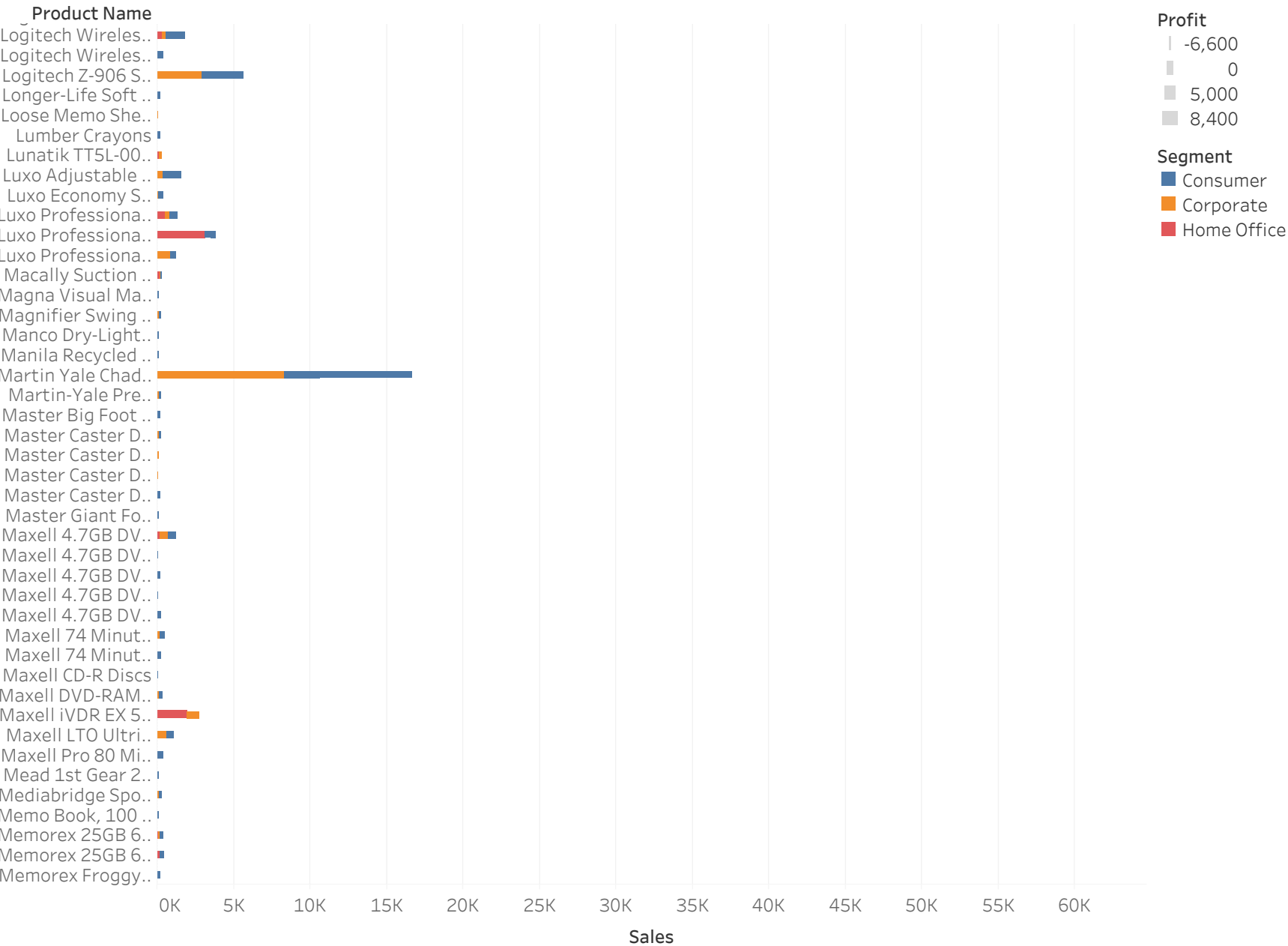
Sum of Sales for each Product Name. Color shows details about Segment. Size shows sum of Profit. Details are shown for Order ID.

Sheet 5



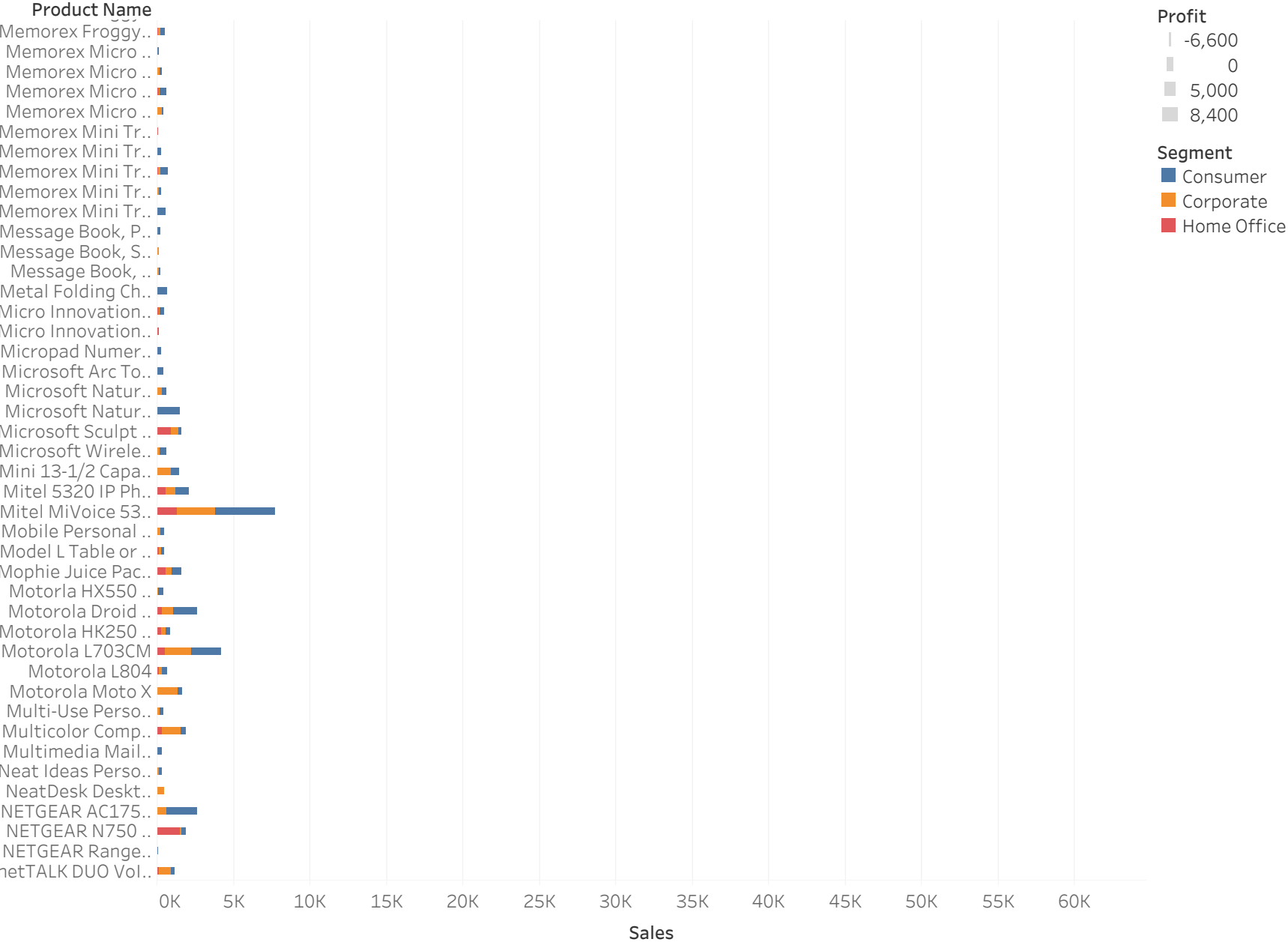
Sum of Sales for each Product Name. Color shows details about Segment. Size shows sum of Profit. Details are shown for Order ID.

Sheet 5



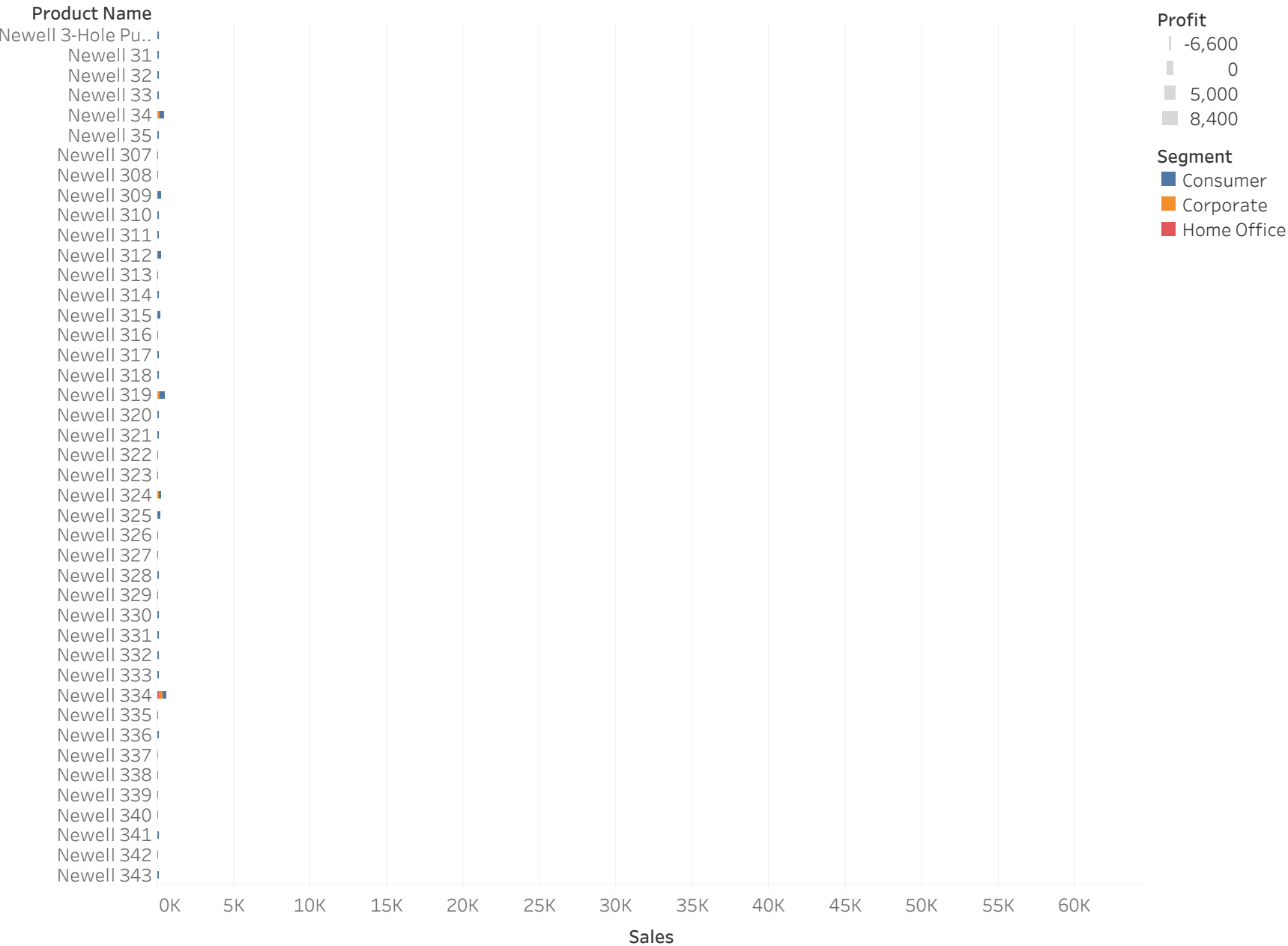
Sum of Sales for each Product Name. Color shows details about Segment. Size shows sum of Profit. Details are shown for Order ID.

Sheet 5



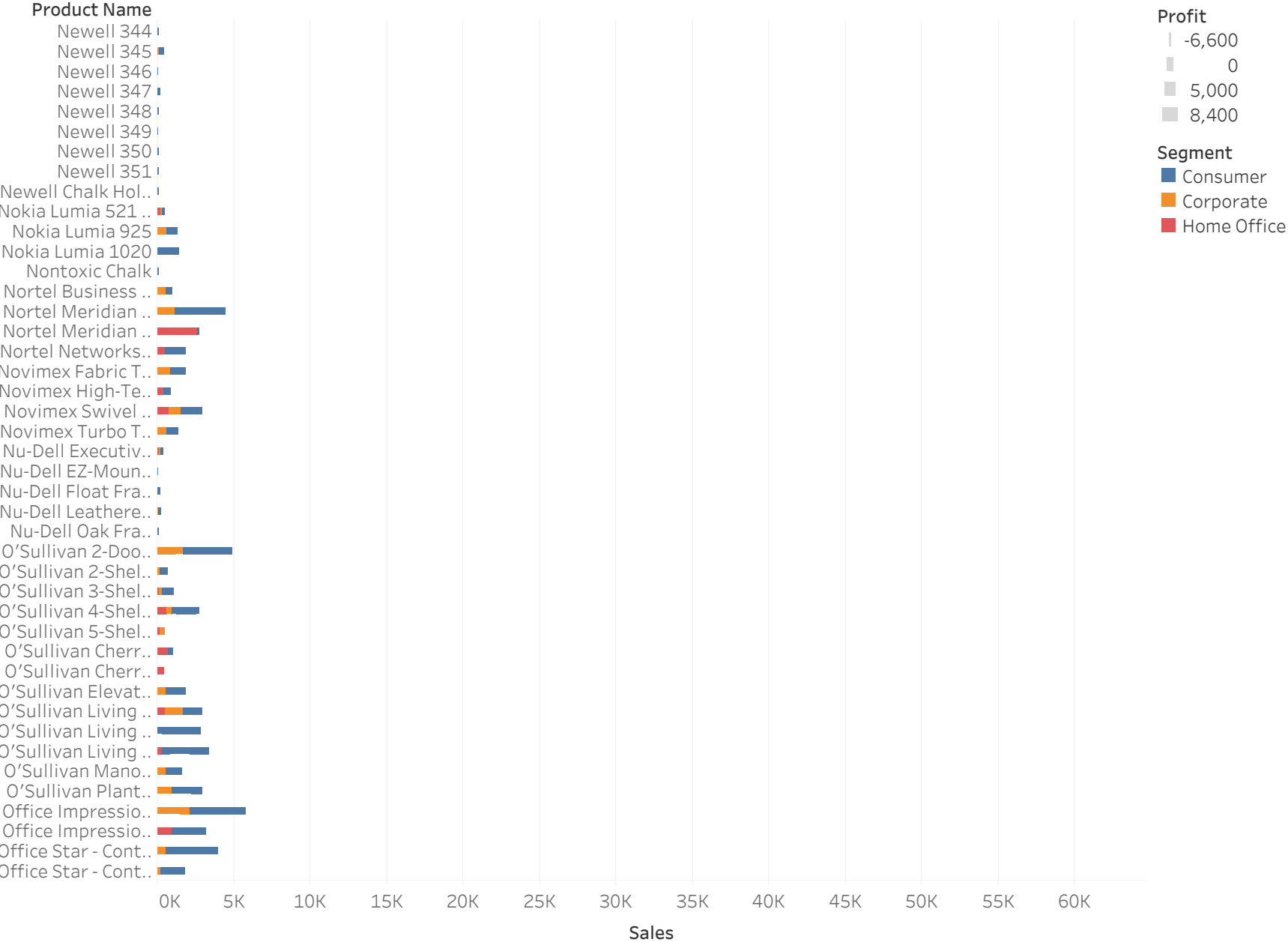
Sum of Sales for each Product Name. Color shows details about Segment. Size shows sum of Profit. Details are shown for Order ID.

Sheet 5



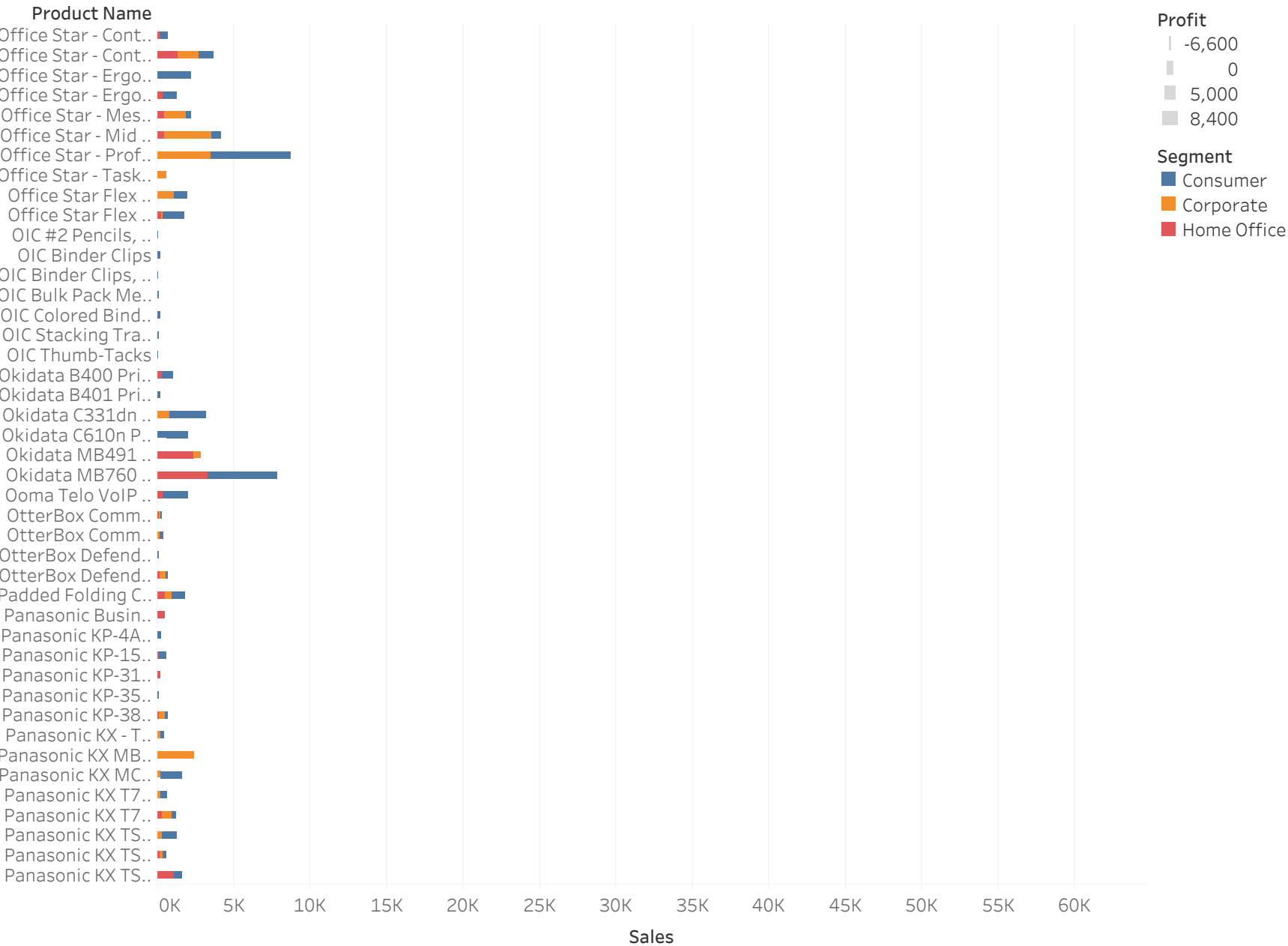
Sum of Sales for each Product Name. Color shows details about Segment. Size shows sum of Profit. Details are shown for Order ID.

Sheet 5



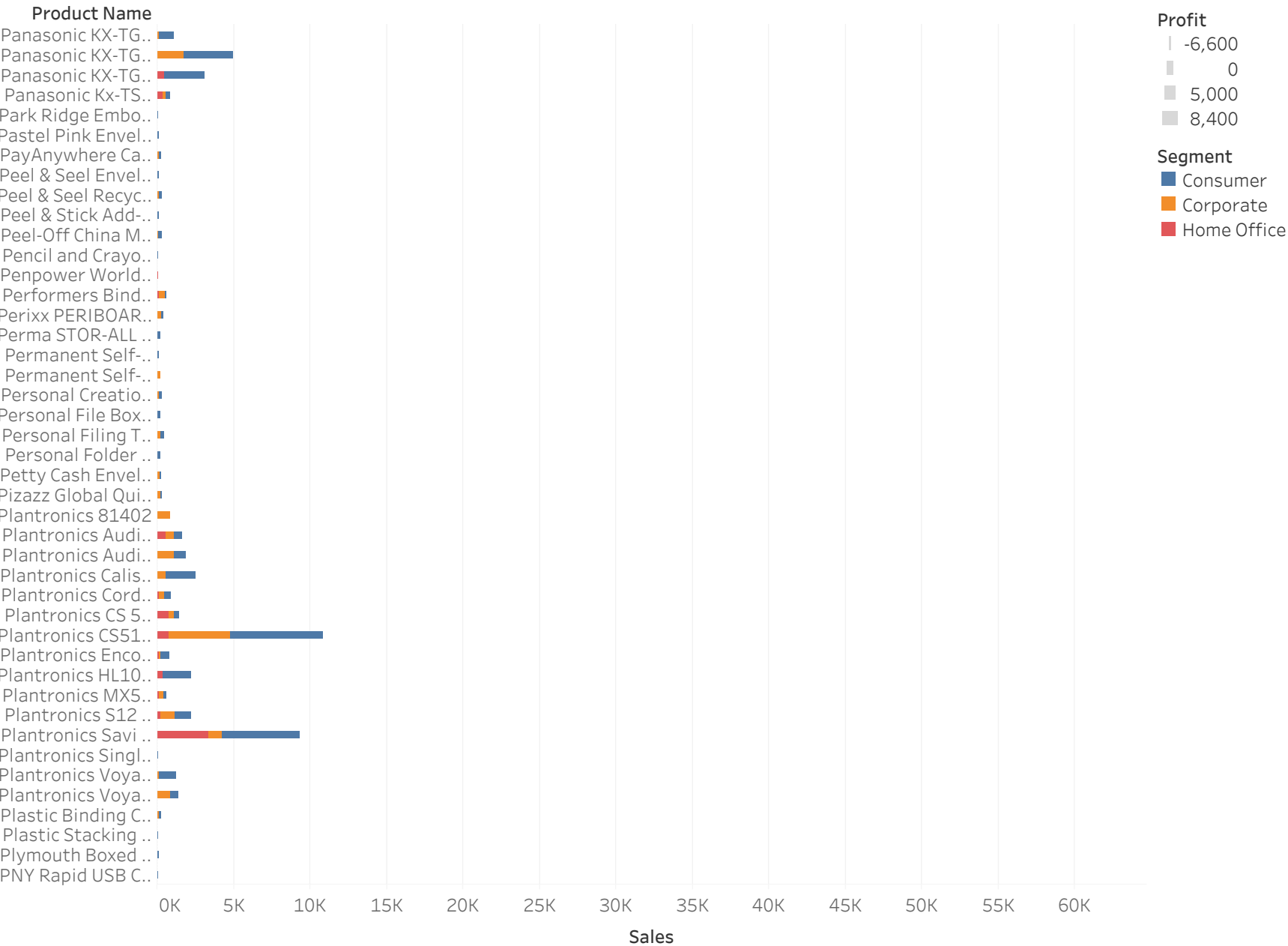
Sum of Sales for each Product Name. Color shows details about Segment. Size shows sum of Profit. Details are shown for Order ID.

Sheet 5



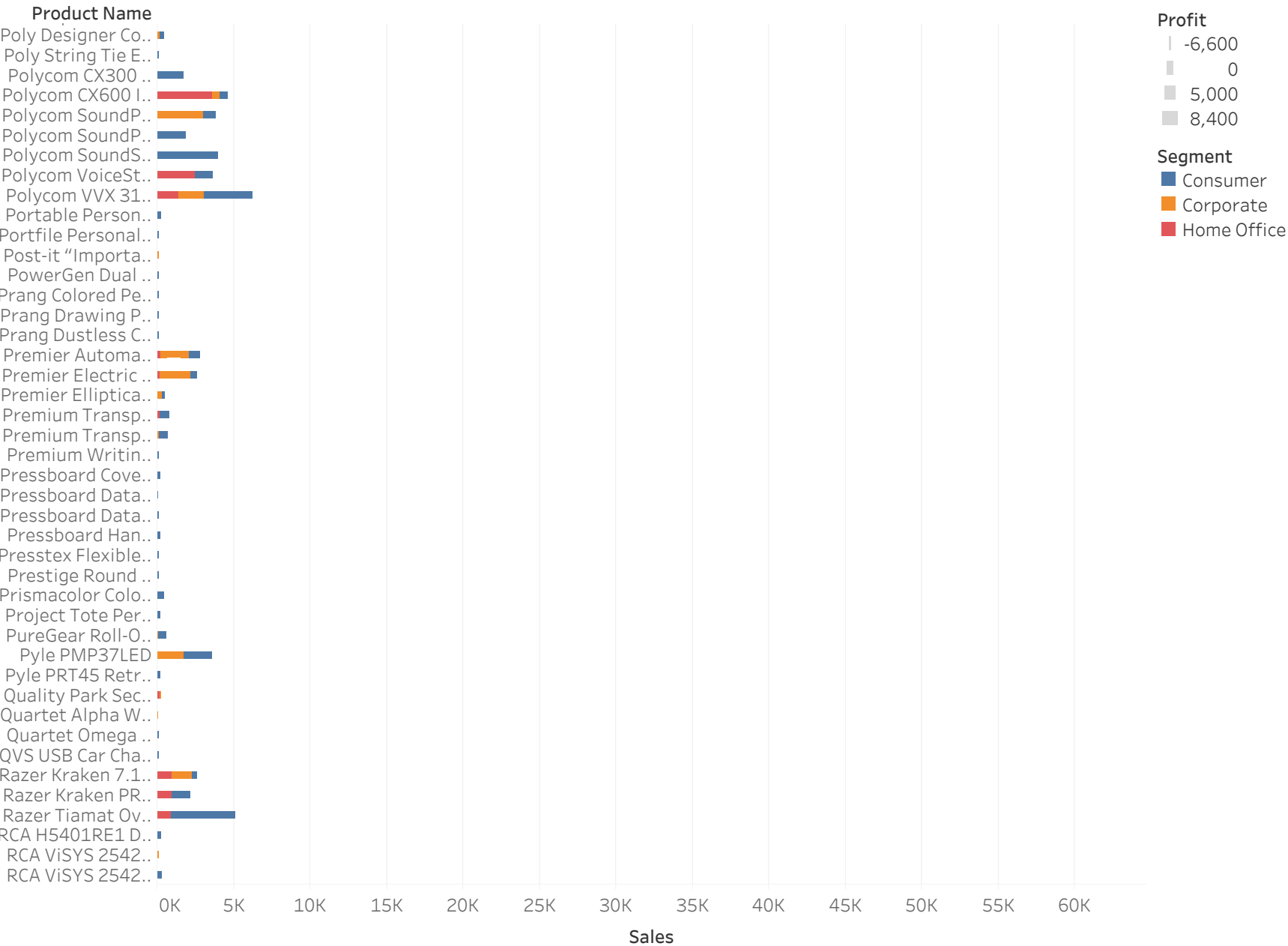
Sum of Sales for each Product Name. Color shows details about Segment. Size shows sum of Profit. Details are shown for Order ID.

Sheet 5



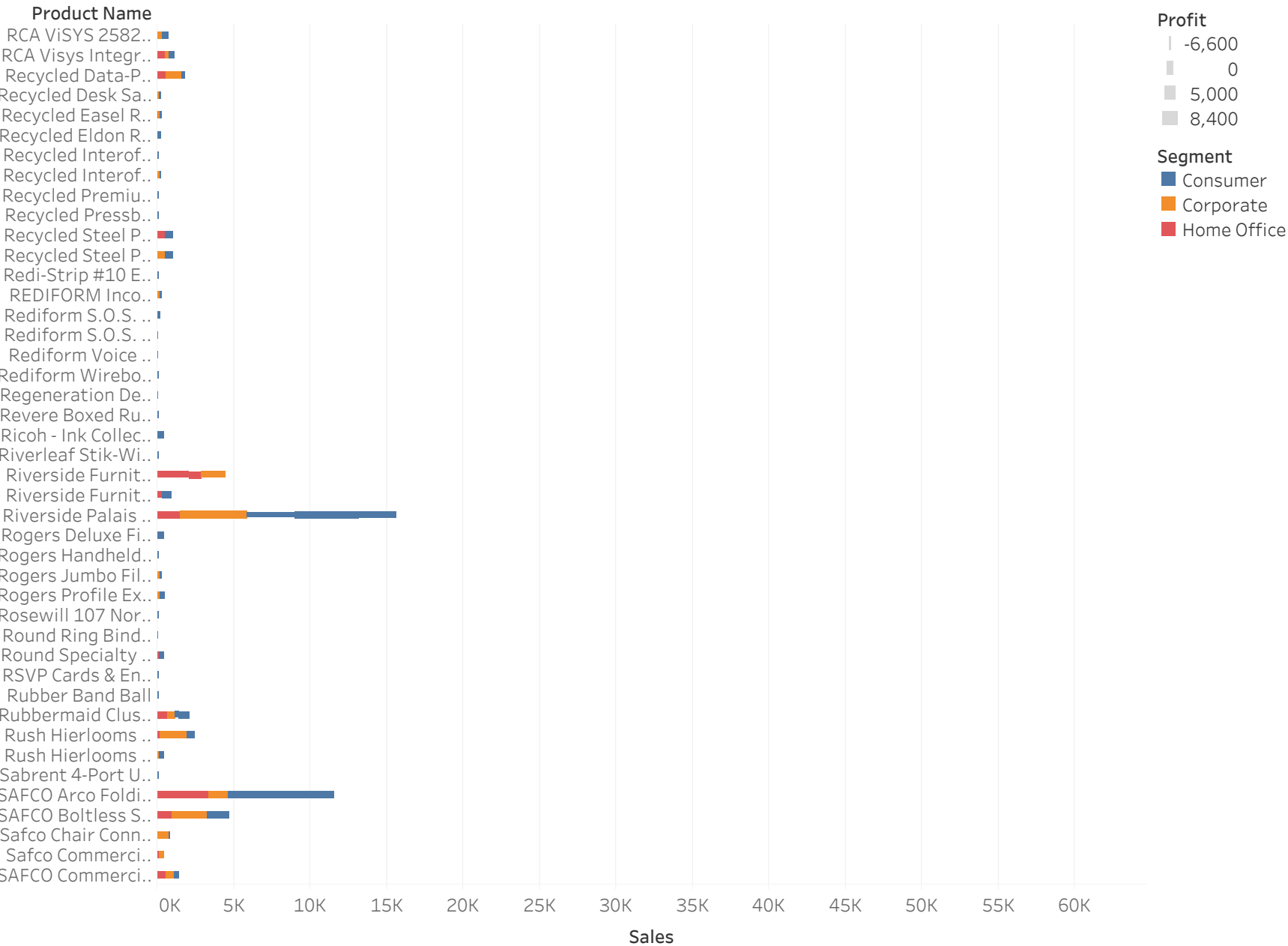
Sum of Sales for each Product Name. Color shows details about Segment. Size shows sum of Profit. Details are shown for Order ID.

Sheet 5



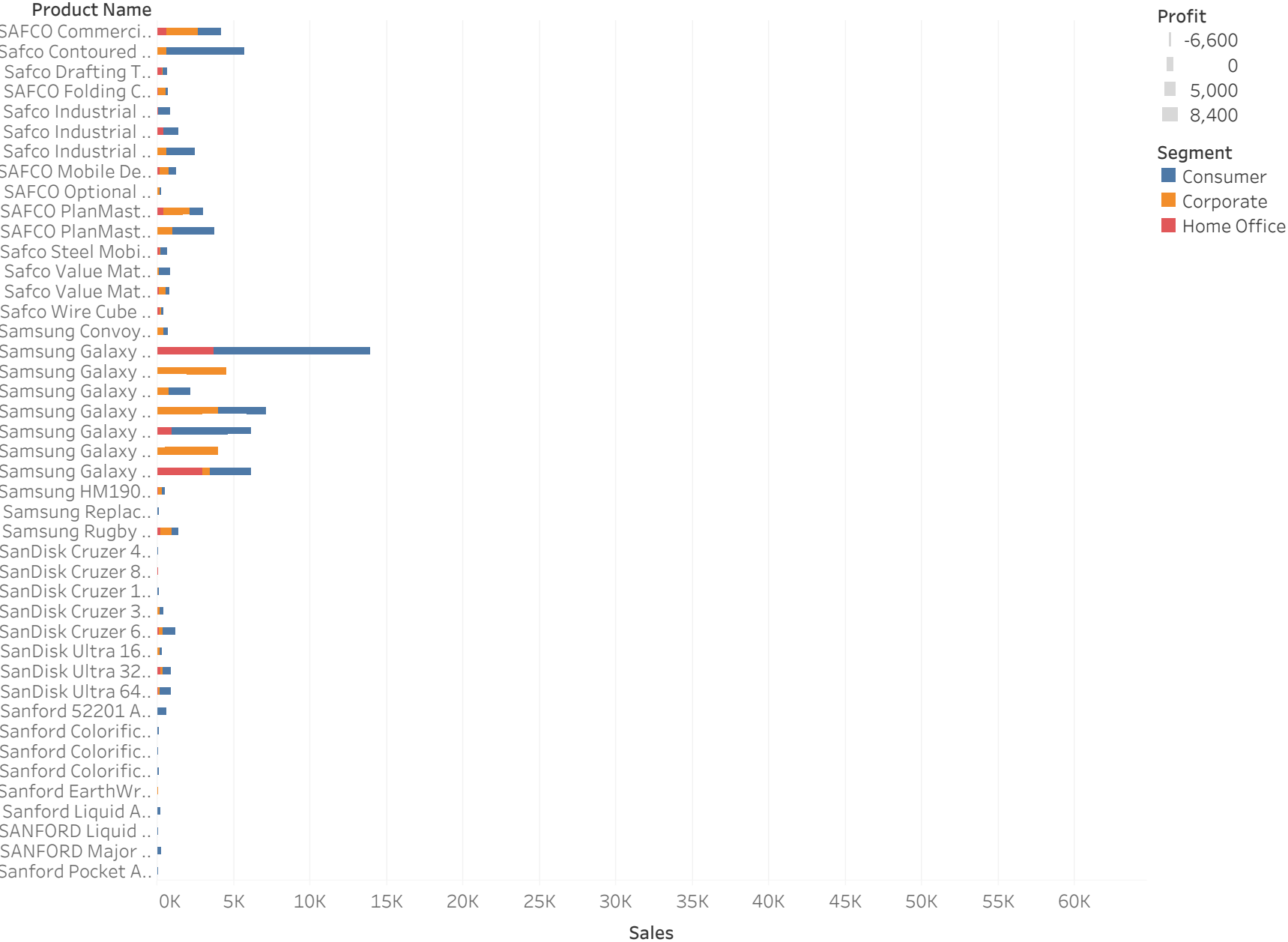
Sum of Sales for each Product Name. Color shows details about Segment. Size shows sum of Profit. Details are shown for Order ID.

Sheet 5



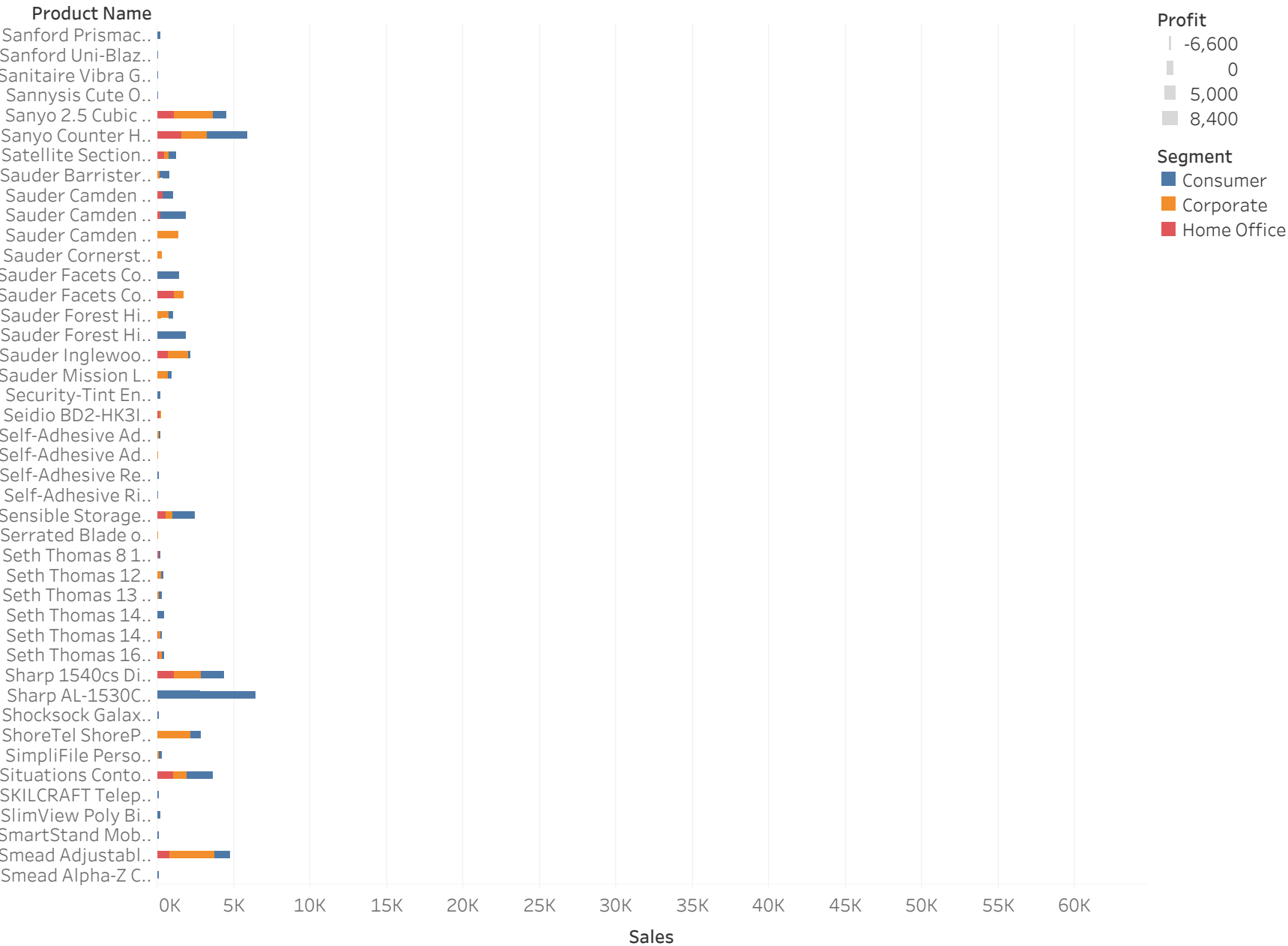
Sum of Sales for each Product Name. Color shows details about Segment. Size shows sum of Profit. Details are shown for Order ID.

Sheet 5



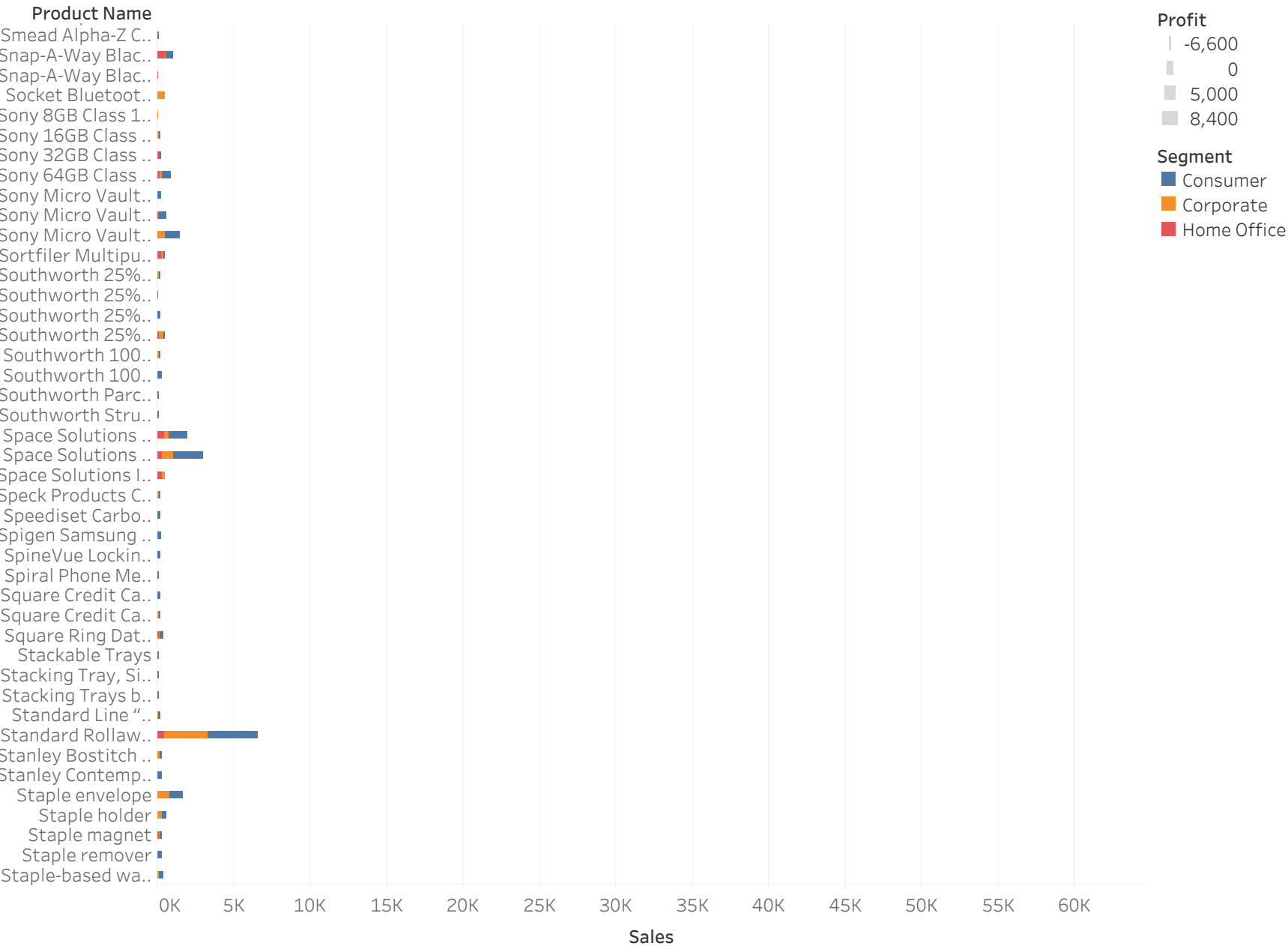
Sum of Sales for each Product Name. Color shows details about Segment. Size shows sum of Profit. Details are shown for Order ID.

Sheet 5



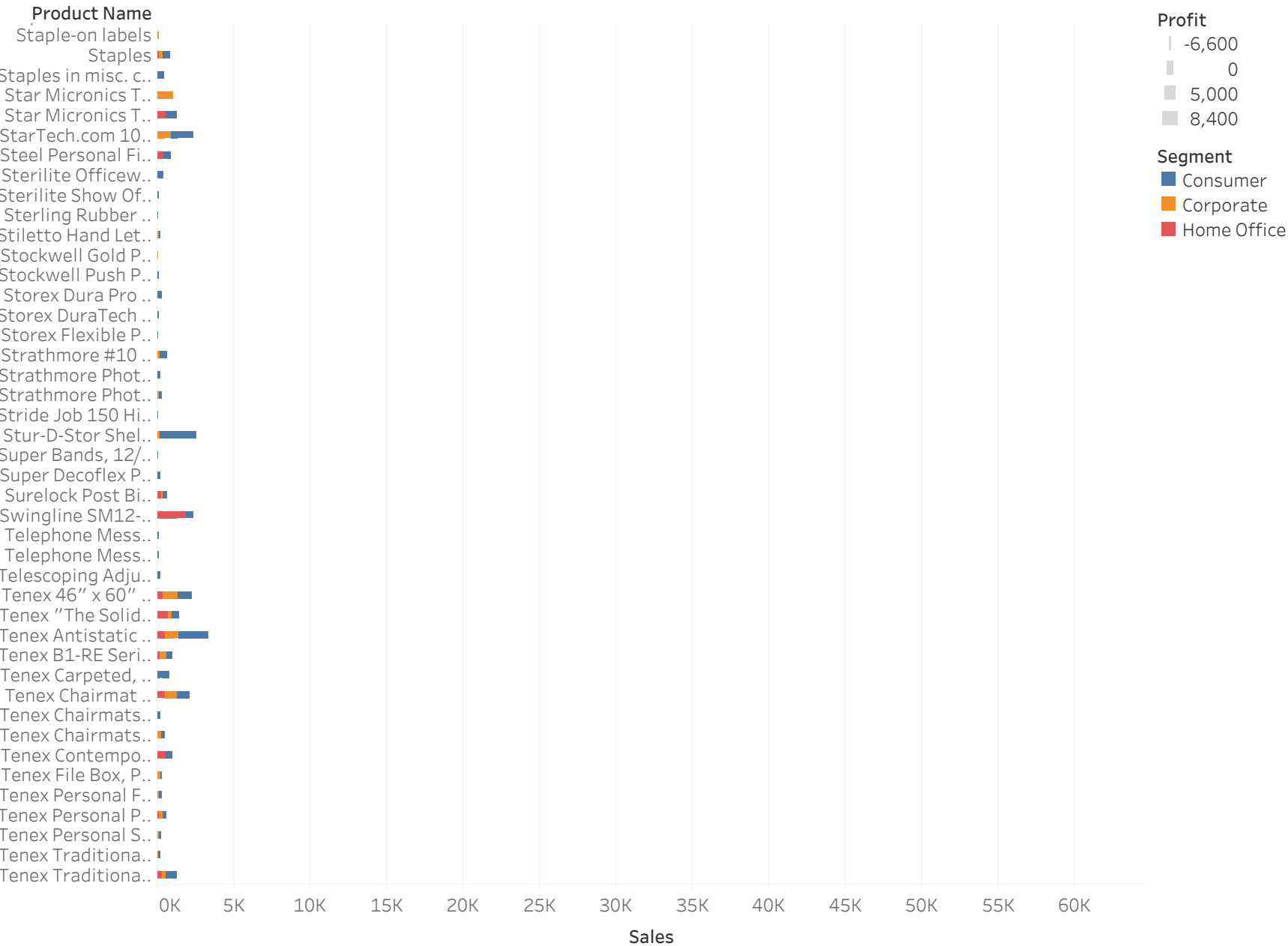
Sum of Sales for each Product Name. Color shows details about Segment. Size shows sum of Profit. Details are shown for Order ID.

Sheet 5



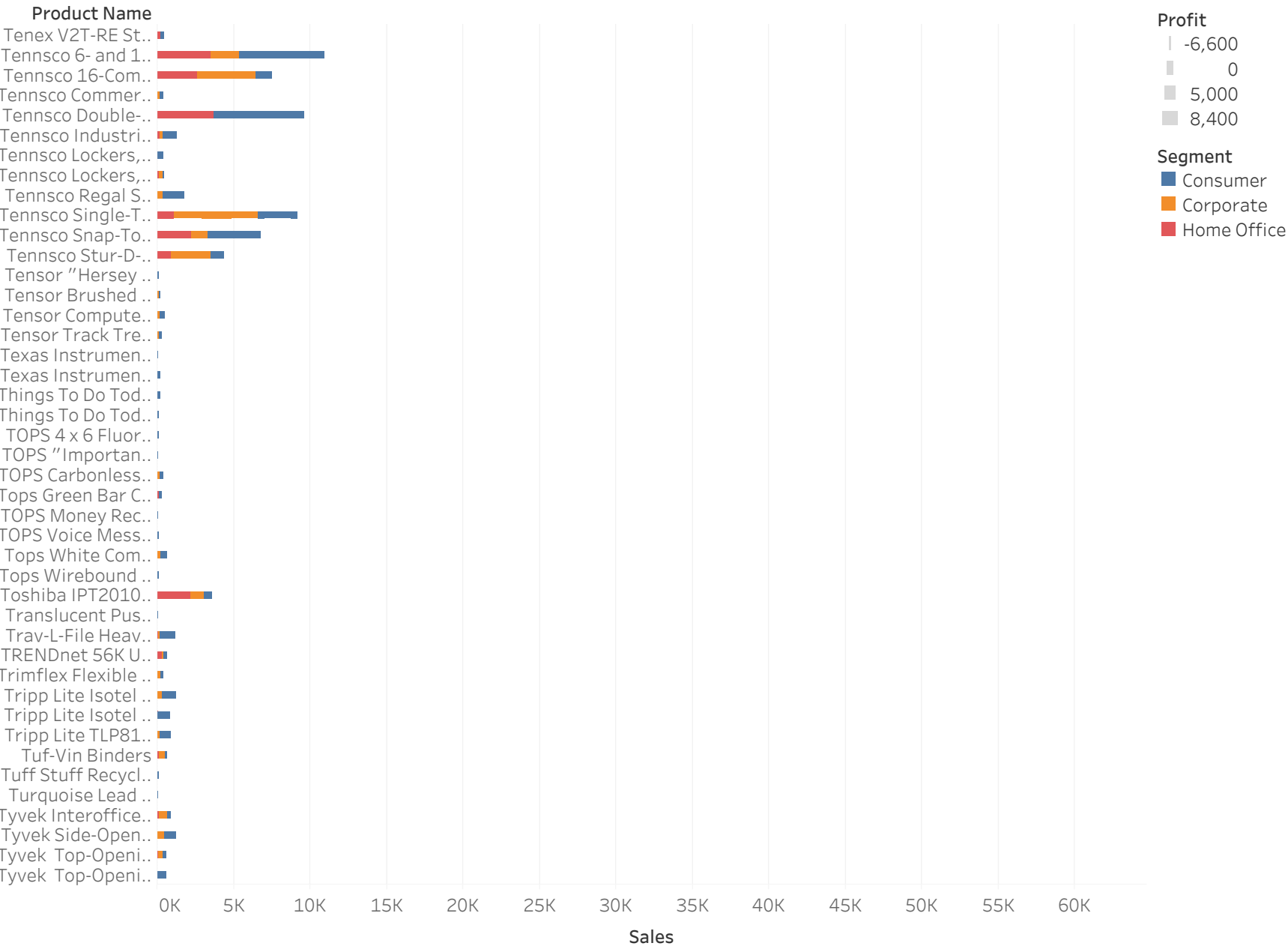
Sum of Sales for each Product Name. Color shows details about Segment. Size shows sum of Profit. Details are shown for Order ID.

Sheet 5



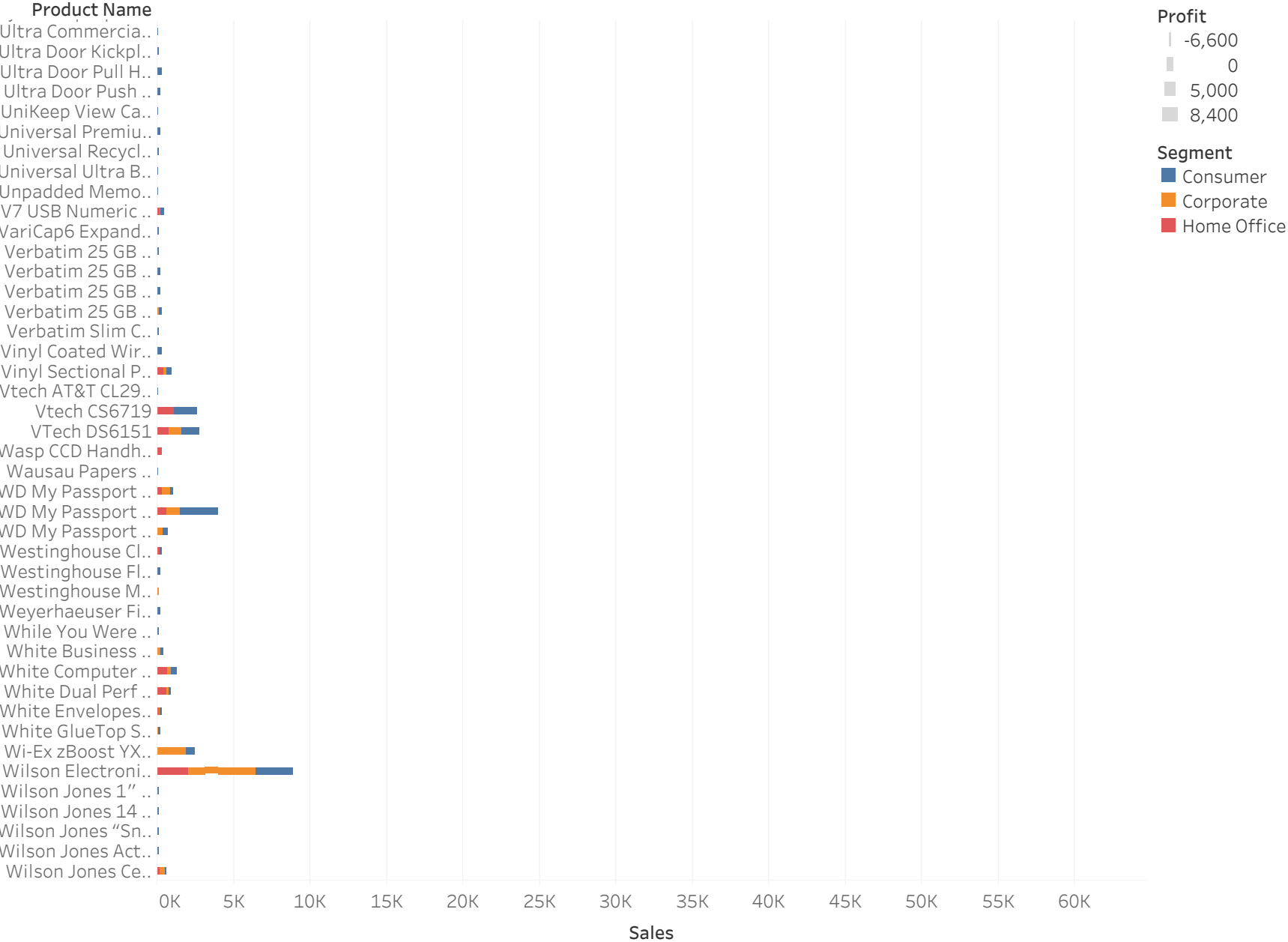
Sum of Sales for each Product Name. Color shows details about Segment. Size shows sum of Profit. Details are shown for Order ID.

Sheet 5



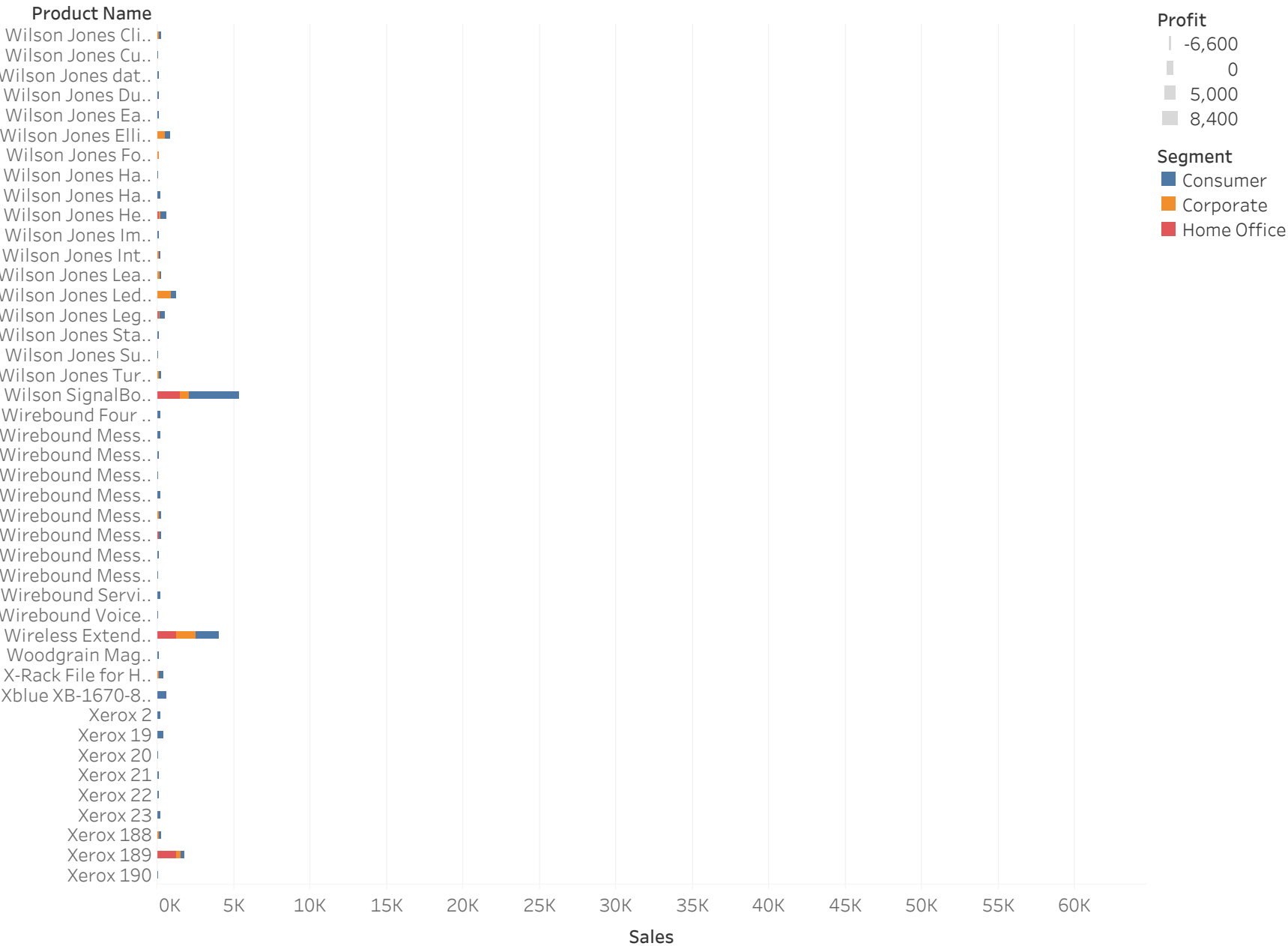
Sum of Sales for each Product Name. Color shows details about Segment. Size shows sum of Profit. Details are shown for Order ID.

Sheet 5



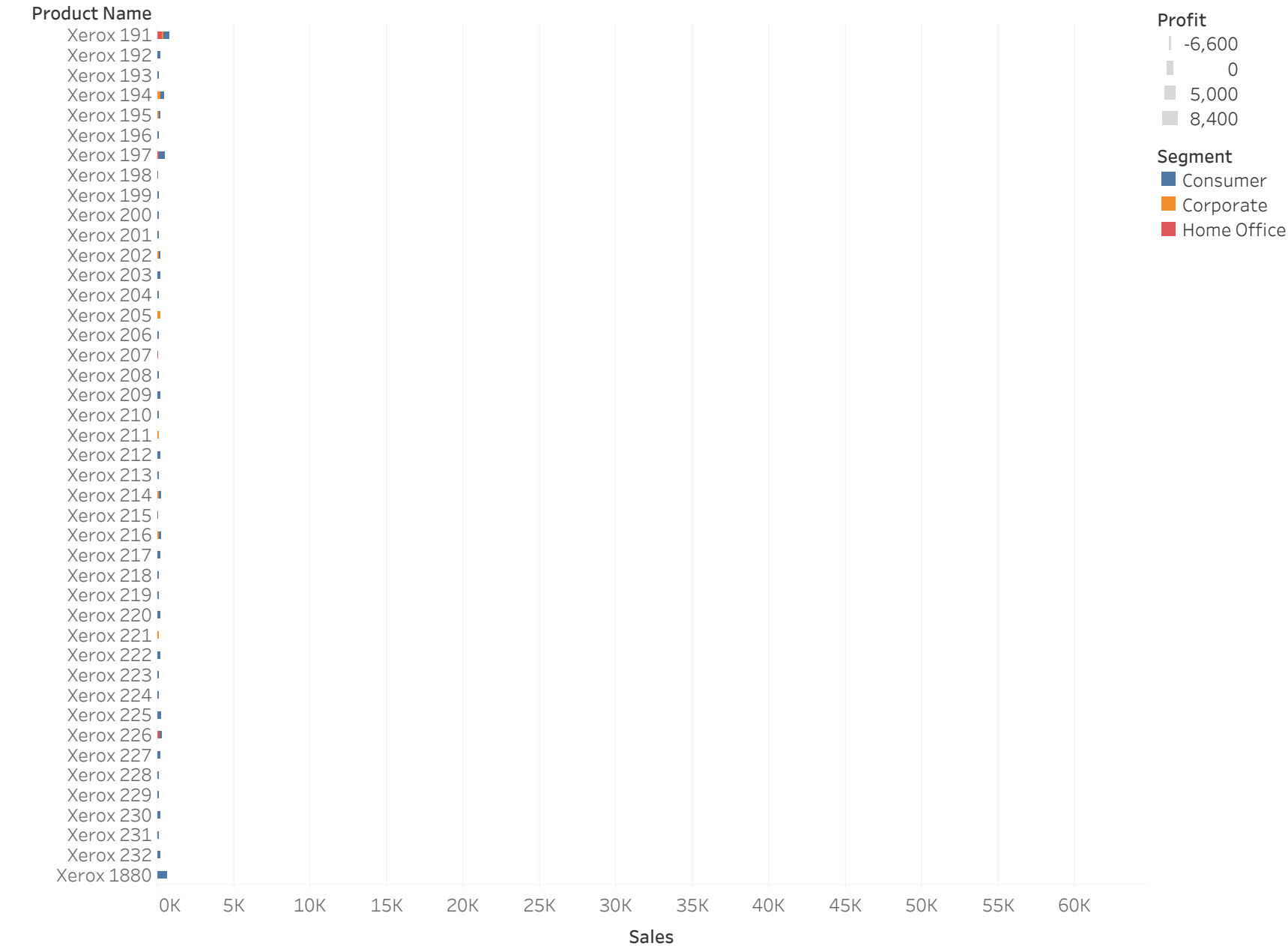
Sum of Sales for each Product Name. Color shows details about Segment. Size shows sum of Profit. Details are shown for Order ID.

Sheet 5



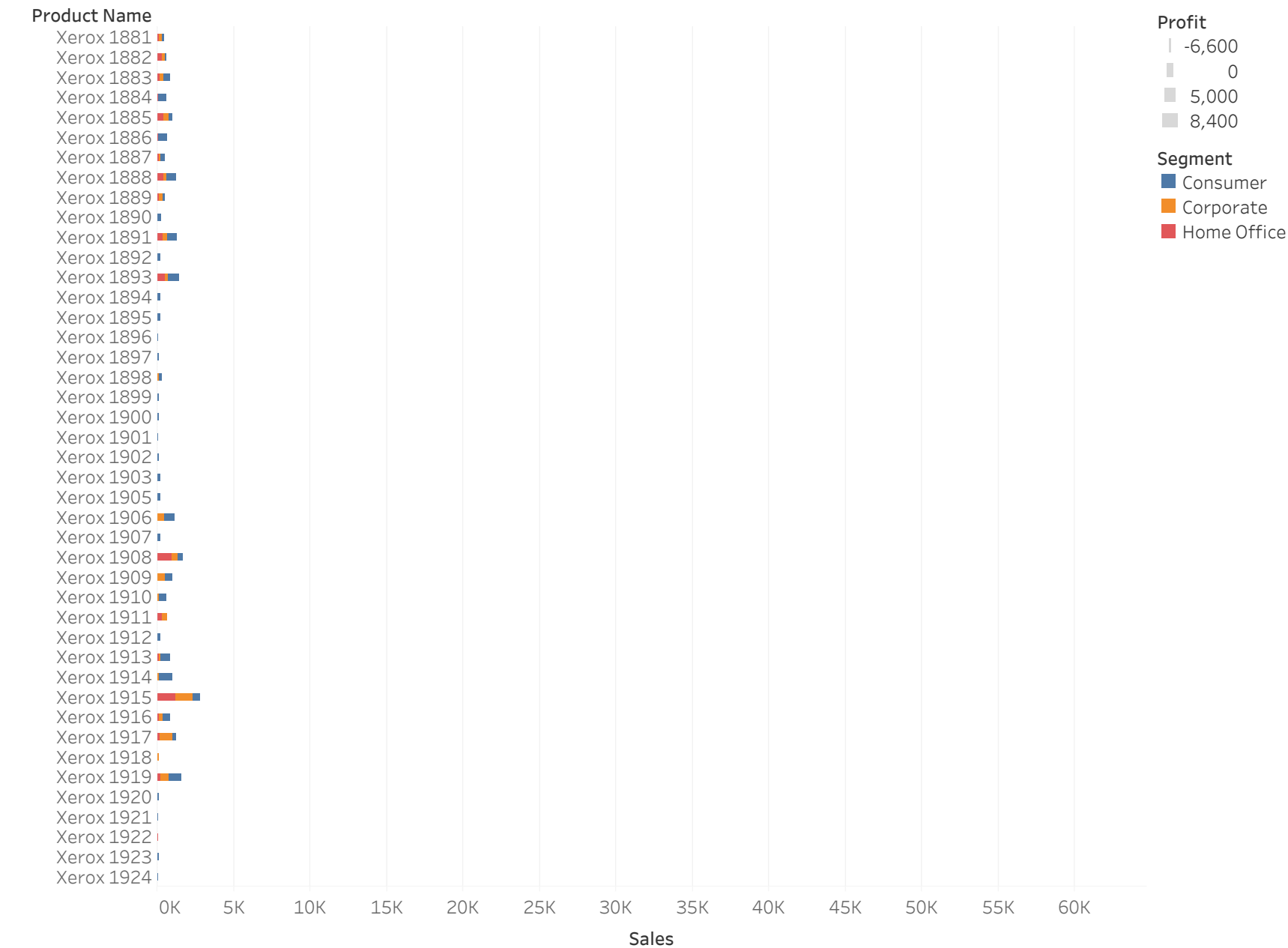
Sum of Sales for each Product Name. Color shows details about Segment. Size shows sum of Profit. Details are shown for Order ID.

Sheet 5



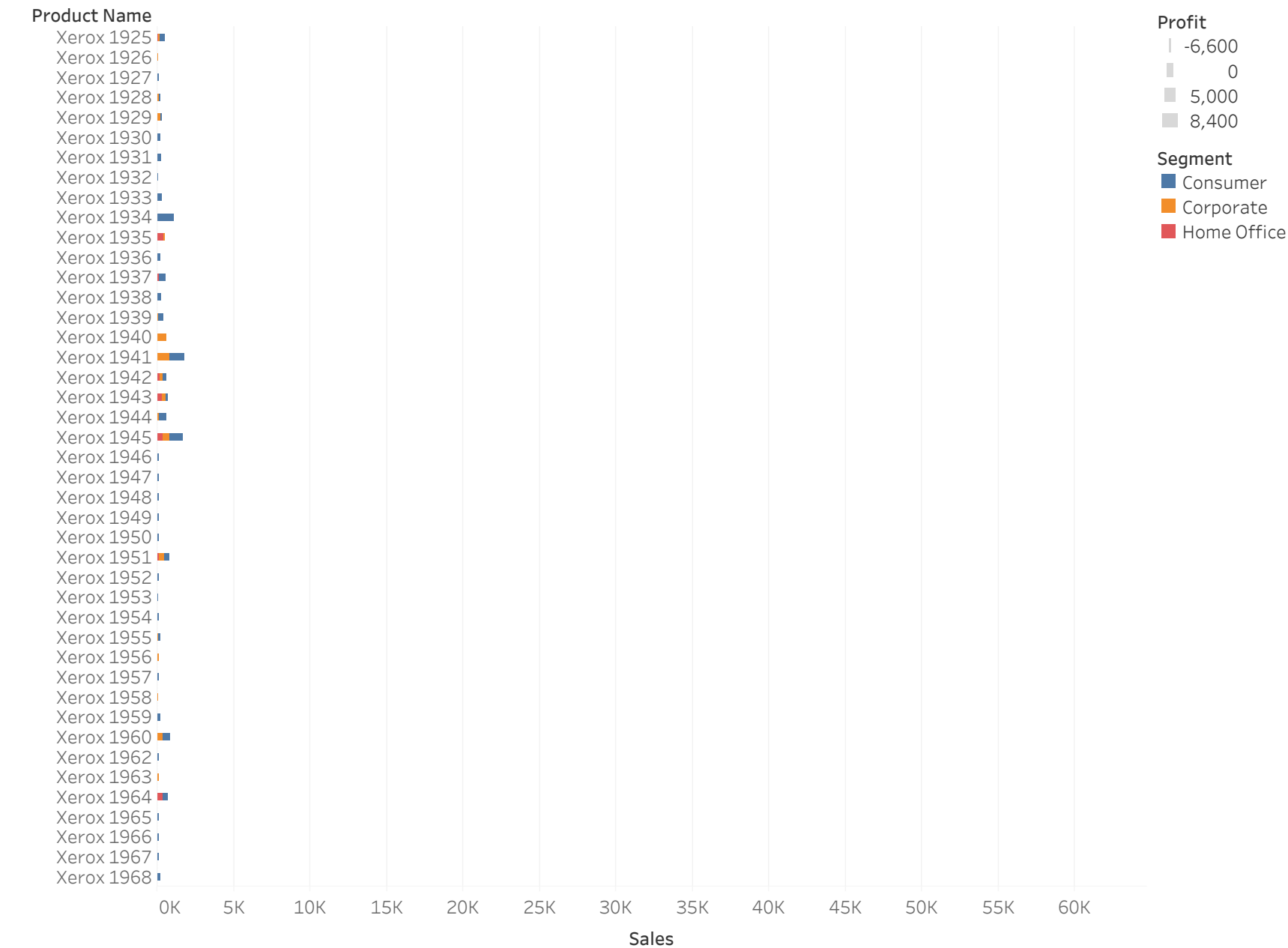
Sum of Sales for each Product Name. Color shows details about Segment. Size shows sum of Profit. Details are shown for Order ID.

Sheet 5



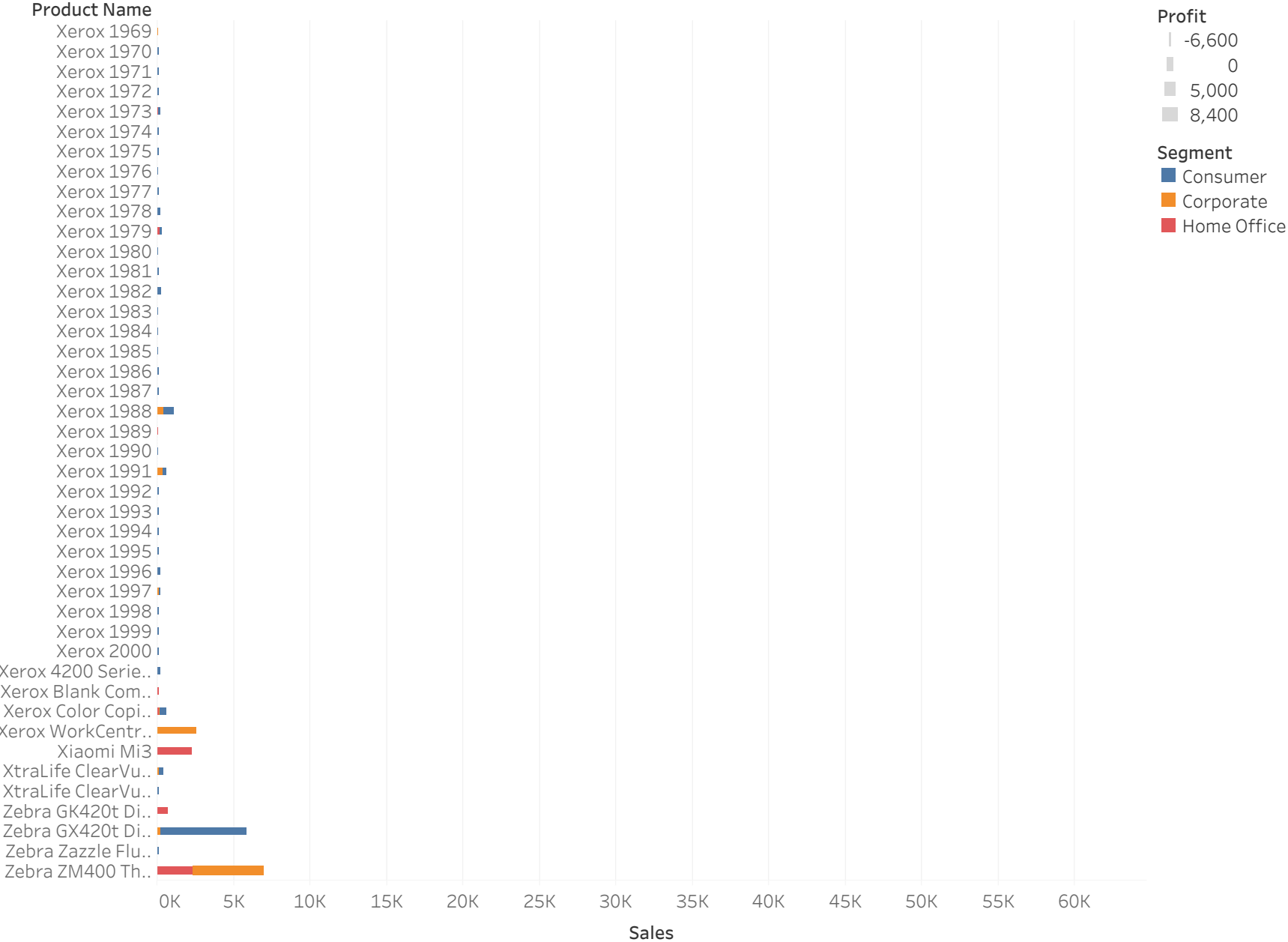
Sum of Sales for each Product Name. Color shows details about Segment. Size shows sum of Profit. Details are shown for Order ID.

Sheet 5



Sum of Sales for each Product Name. Color shows details about Segment. Size shows sum of Profit. Details are shown for Order ID.

Sheet 5

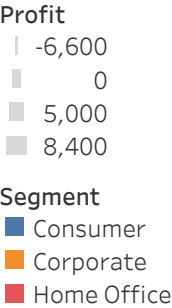


Sum of Sales for each Product Name. Color shows details about Segment. Size shows sum of Profit. Details are shown for Order ID.

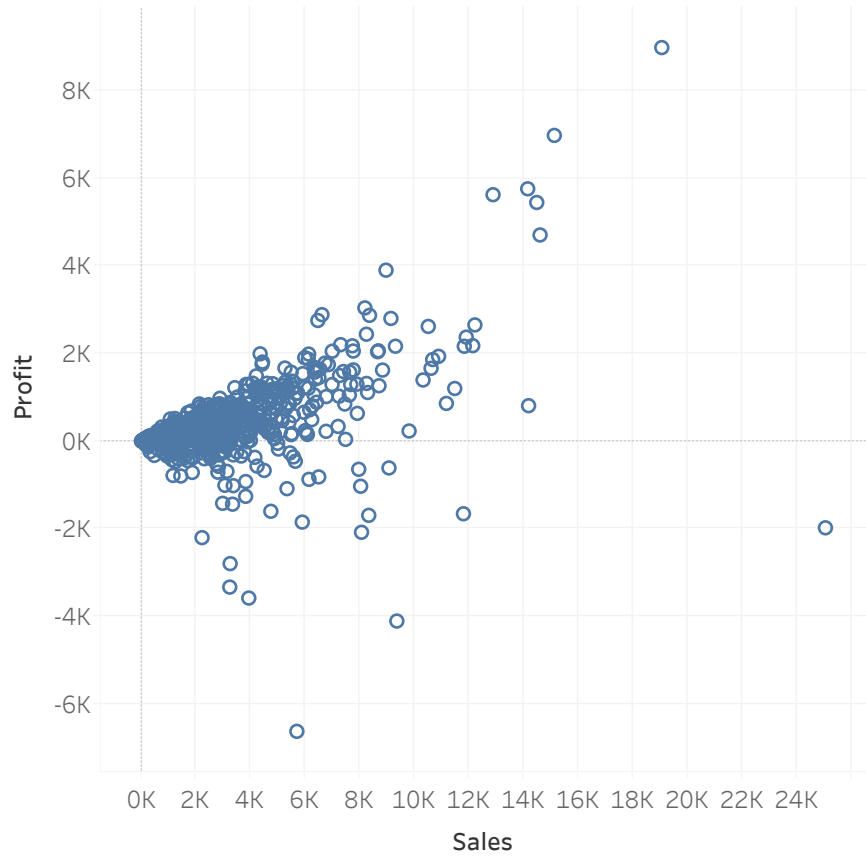
Sheet 5



Sum of Sales for each Product Name. Color shows details about Segment. Size shows sum of Profit. Details are shown for Order ID.

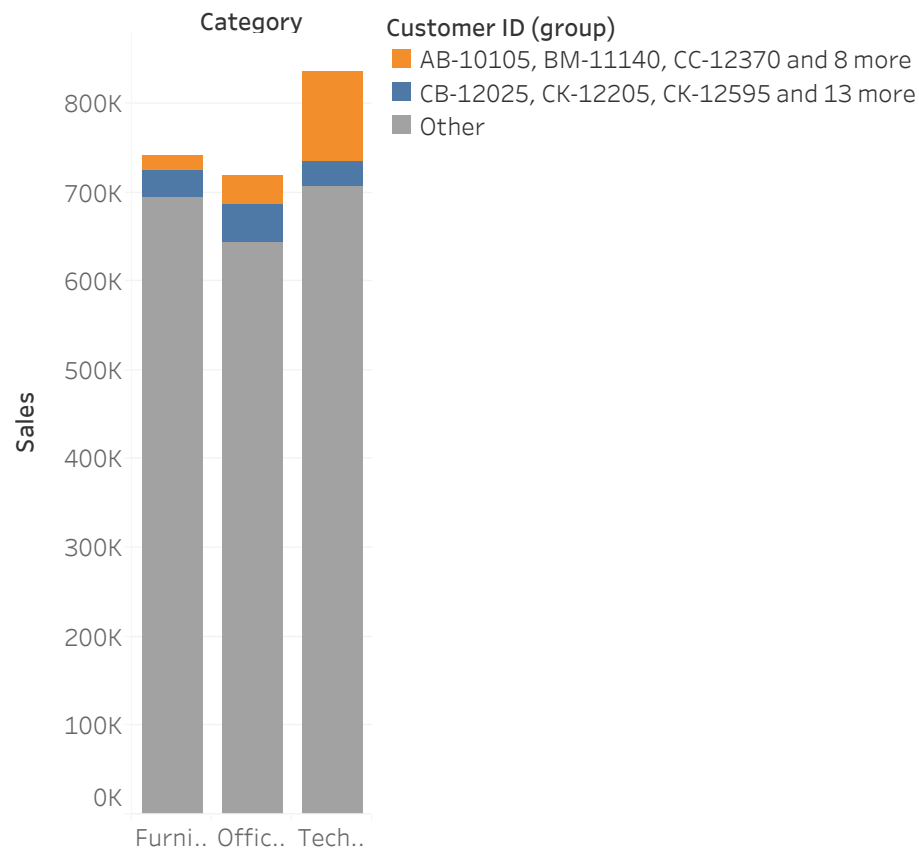


sales by profit



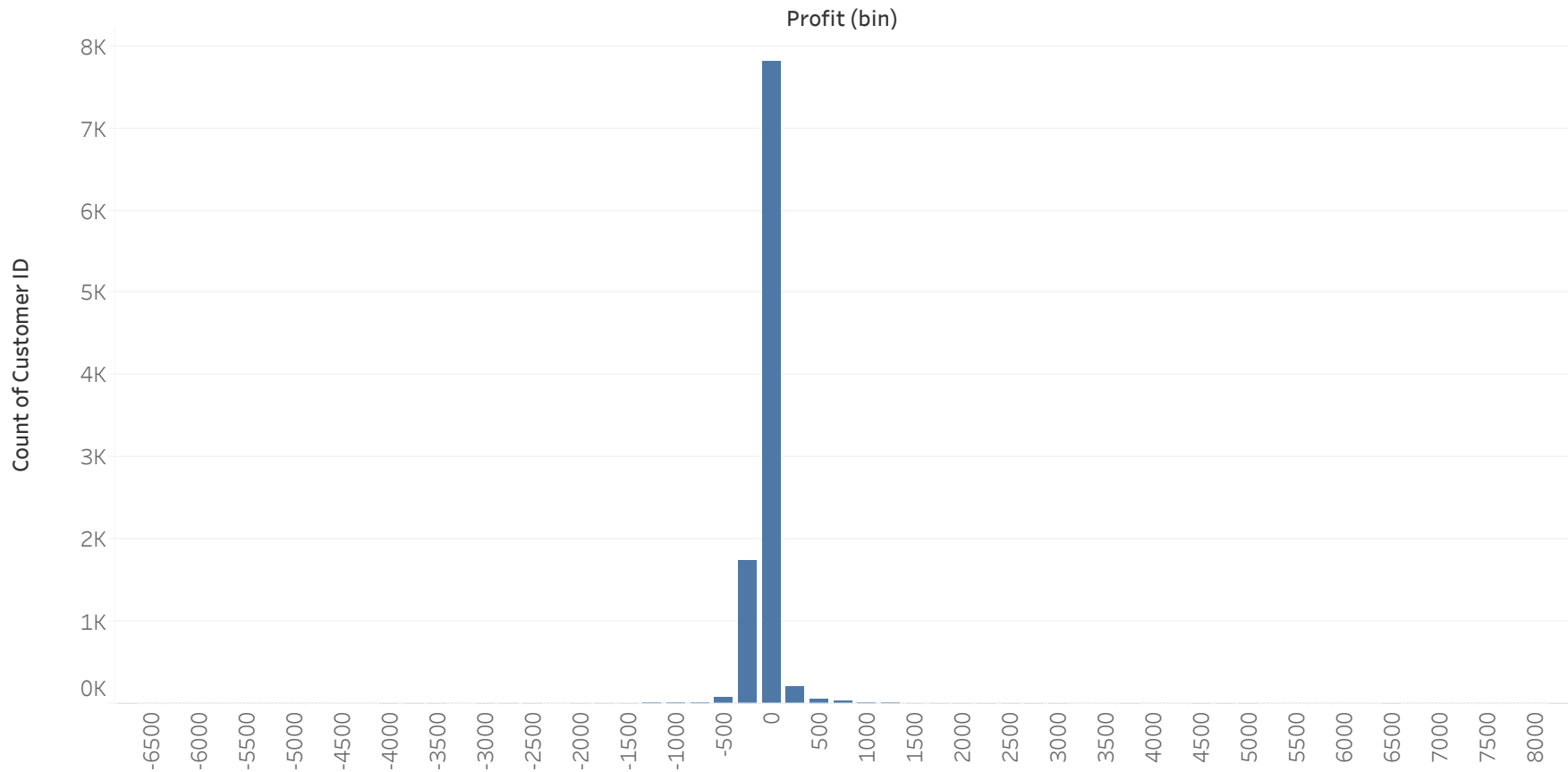
Sum of Sales vs. sum of Profit. Details are shown for Customer ID.

category by sales
with high,low



Sum of Sales for each Category.
Color shows details about
Customer ID (group).

profit(bin) by count of costomer



Count of Customer ID for each Profit (bin).

customer ID sales

Customer.. In / Out.. In / Out.. In / Out..				
AA-10315	Out	In	Out	5,564 -363
AA-10375	Out	Out	Out	1,056 277
AA-10480	Out	Out	Out	1,791 436
AA-10645	Out	Out	Out	5,087 858
AB-10015	Out	In	Out	886 129
AB-10060	Out	Out	Out	7,756 2,055
AB-10105	In	Out	Out	14,474 5,445
AB-10150	Out	Out	Out	967 314
AB-10165	Out	In	Out	1,114 221
AB-10255	Out	In	Out	915 265
AB-10600	Out	In	Out	1,516 -275
AC-10420	Out	In	Out	926 -62
AC-10450	Out	Out	Out	5,528 1,366
AC-10615	Out	Out	Out	2,538 299
AC-10660	Out	In	Out	657 -29
AD-10180	Out	Out	Out	6,107 1,870
AF-10870	Out	Out	Out	2,053 318

Sum of Sales and sum of Profit broken down by Customer ID, In / Out of Hgher sales, In / Out of negative profit and In / Out of Set 1.

customer ID sales

Customer..	In / Out..	In / Out..	In / Out..	
AF-10885	Out	In	Out	862 -163
AG-10270	Out	Out	Out	2,583 733
AG-10300	Out	In	Out	368 59
AG-10330	Out	In	Out	661 -5
AG-10390	Out	In	Out	201 69
AG-10495	Out	Out	Out	2,357 296
AG-10525	Out	In	Out	1,455 -153
AG-10675	Out	In	Out	3,489 -246
AG-10765	Out	In	Out	171 -8
AG-10900	Out	Out	Out	4,511 344
AH-10030	Out	Out	Out	1,745 365
AH-10075	Out	Out	Out	3,250 281
AH-10120	Out	In	Out	1,736 -2
AH-10195	Out	In	Out	1,587 -379
AH-10210	Out	Out	Out	4,805 1,309
AH-10465	Out	In	Out	2,495 -196
AH-10585	Out	In	Out	739 84

Sum of Sales and sum of Profit broken down by Customer ID, In / Out of Hgher sales, In / Out of negative profit and In / Out of Set 1.

customer ID sales

Customer..		In / Out..	In / Out..	In / Out..	
AH-10690	Out	Out	Out		7,888
					1,298
AI-10855	Out	Out	Out		4,376
					868
AJ-10780	Out	In	Out		4,867
					151
AJ-10795	Out	Out	Out		4,501
					1,159
AJ-10945	Out	Out	Out		1,839
					521
AJ-10960	Out	In	Out		629
					60
AM-10360	Out	In	Out		814
					195
AM-10705	Out	Out	Out		5,664
					1,086
AO-10810	Out	In	Out		161
					12
AP-10720	Out	Out	Out		1,639
					286
AP-10915	Out	Out	Out		3,324
					579
AR-10345	Out	In	Out		1,056
					-221
AR-10405	Out	In	Out		2,236
					-99
AR-10510	Out	In	Out		265
					44
AR-10540	Out	Out	Out		6,608
					2,885
AR-10570	Out	In	Out		88
					33
AR-10825	Out	Out	Out		4,523
					495

Sum of Sales and sum of Profit broken down by Customer ID, In / Out of Hgher sales, In / Out of negative profit and In / Out of Set 1.

customer ID sales

Customer..	In / Out..	In / Out..	In / Out..	
AS-10045	Out	In	Out	3,051 -254
AS-10090	Out	In	Out	3,255 65
AS-10135	Out	In	Out	59 22
AS-10225	Out	Out	Out	4,261 720
AS-10240	Out	In	Out	585 34
AS-10285	Out	Out	Out	3,214 355
AS-10630	Out	In	Out	833 136
AT-10435	Out	In	Out	1,172 101
AT-10735	Out	Out	Out	3,832 974
AW-10840	Out	In	Out	649 66
AW-10930	Out	In	Out	2,853 -105
AY-10555	Out	In	Out	497 103
AZ-10750	Out	In	Out	1,622 155
BB-10990	Out	In	Out	744 12
BB-11545	Out	Out	Out	6,766 1,015
BC-11125	Out	In	Out	2,934 252
BD-11320	Out	Out	Out	5,719 1,095

Sum of Sales and sum of Profit broken down by Customer ID, In / Out of Hgher sales, In / Out of negative profit and In / Out of Set 1.

customer ID sales

Customer..	In / Out..	In / Out..	In / Out..	
BD-11500	Out	Out	Out	4,411 1,142
BD-11560	Out	In	Out	321 117
BD-11605	Out	Out	Out	3,288 635
BD-11620	Out	In	Out	1,538 207
BD-11635	Out	In	Out	583 142
BD-11725	Out	Out	Out	1,527 334
BD-11770	Out	In	Out	658 141
BE-11335	Out	Out	Out	4,205 1,488
BE-11410	Out	Out	Out	2,261 756
BE-11455	Out	In	Out	1,728 139
BF-10975	Out	In	Out	600 227
BF-11005	Out	In	Out	1,334 -291
BF-11020	Out	Out	Out	2,889 302
BF-11080	Out	In	Out	273 111
BF-11170	Out	Out	Out	5,908 1,538
BF-11215	Out	Out	Out	1,585 523
BF-11275	Out	In	Out	792 26

Sum of Sales and sum of Profit broken down by Customer ID, In / Out of Hgher sales, In / Out of negative profit and In / Out of Set 1.

customer ID sales

Customer..	In / Out..	In / Out..	In / Out..	
BG-11035	Out	In	Out	2,799 -711
BG-11695	Out	In	Out	1,874 108
BG-11740	Out	In	Out	1,006 119
BH-11710	Out	Out	Out	6,255 803
BK-11260	Out	In	Out	659 -64
BM-11140	In	In	In	11,790 -1,660
BM-11575	Out	In	Out	808 96
BM-11650	Out	Out	Out	7,294 2,199
BM-11785	Out	In	Out	1,339 138
BN-11470	Out	In	Out	265 37
BN-11515	Out	Out	Out	1,459 341
BO-11350	Out	Out	Out	2,683 279
BO-11425	Out	In	Out	131 59
BP-11050	Out	In	Out	983 210
BP-11095	Out	Out	Out	2,442 434
BP-11155	Out	Out	Out	1,698 647
BP-11185	Out	Out	Out	3,676 364

Sum of Sales and sum of Profit broken down by Customer ID, In / Out of Hgher sales, In / Out of negative profit and In / Out of Set 1.

customer ID sales

Customer..		In / Out..	In / Out..	In / Out..	
BP-11230	Out	In	Out		1,181
					-197
BP-11290	Out	In	Out		2,475
					-319
BS-11365	Out	Out	Out		10,502
					2,616
BS-11380	Out	In	Out		3,888
					-18
BS-11590	Out	Out	Out		2,455
					382
BS-11665	Out	In	Out		3,288
					239
BS-11755	Out	In	Out		2,562
					-113
BS-11800	Out	In	Out		949
					194
BT-11305	Out	Out	Out		2,568
					418
BT-11395	Out	In	Out		2,187
					258
BT-11440	Out	In	Out		604
					-78
BT-11485	Out	In	Out		415
					127
BT-11530	Out	Out	Out		2,684
					409
BT-11680	Out	Out	Out		3,197
					448
BV-11245	Out	Out	Out		1,523
					315
BW-11065	Out	In	Out		386
					-58
BW-11110	Out	Out	Out		4,750
					921

Sum of Sales and sum of Profit broken down by Customer ID, In / Out of Hgher sales, In / Out of negative profit and In / Out of Set 1.

customer ID sales

Customer..		In / Out..	In / Out..	In / Out..	
BW-11200	Out	In	Out		1,738
					247
CA-11965	Out	Out	Out		3,790
					1,143
CA-12055	Out	In	Out		1,680
					211
CA-12265	Out	Out	Out		2,648
					280
CA-12310	Out	In	Out		1,422
					246
CA-12775	Out	In	Out		3,042
					204
CB-12025	Out	In	Out		6,076
					150
CB-12415	Out	In	Out		1,949
					272
CB-12535	Out	Out	Out		4,246
					1,050
CC-12100	Out	In	Out		1,771
					209
CC-12145	Out	Out	Out		2,472
					392
CC-12220	Out	Out	Out		3,913
					394
CC-12370	In	Out	Out		12,129
					2,177
CC-12430	Out	Out	Out		2,870
					425
CC-12475	Out	In	Out		1,659
					155
CC-12550	Out	In	Out		114
					34
CC-12610	Out	Out	Out		2,541
					331

Sum of Sales and sum of Profit broken down by Customer ID, In / Out of Hgher sales, In / Out of negative profit and In / Out of Set 1.

customer ID sales

Customer..	In / Out..	In / Out..	In / Out..	
CC-12670	Out	In	Out	2,270 188
CC-12685	Out	Out	Out	2,854 850
CD-11920	Out	Out	Out	2,034 427
CD-11980	Out	In	Out	640 -207
CD-12280	Out	In	Out	1,206 233
CD-12790	Out	Out	Out	1,861 404
CG-12040	Out	In	Out	904 87
CG-12520	Out	In	Out	1,149 170
CH-12070	Out	In	Out	1,537 195
CJ-11875	Out	In	Out	17 2
CJ-12010	In	Out	Out	11,165 859
CK-12205	Out	In	Out	3,155 141
CK-12325	Out	In	Out	2,945 261
CK-12595	Out	Out	Out	2,373 498
CK-12760	Out	In	Out	1,582 -338
CL-11890	Out	Out	Out	1,262 328
CL-12565	In	Out	Out	10,881 1,934

Sum of Sales and sum of Profit broken down by Customer ID, In / Out of Hgher sales, In / Out of negative profit and In / Out of Set 1.

customer ID sales

Customer..	In / Out..	In / Out..	In / Out..	
CL-12700	Out	In	Out	2,354 229
CM-11815	Out	In	Out	1,674 214
CM-11935	Out	In	Out	565 -44
CM-12115	Out	Out	Out	1,662 409
CM-12160	Out	In	Out	2,533 -394
CM-12190	Out	In	Out	1,475 91
CM-12235	Out	Out	Out	2,306 365
CM-12385	Out	Out	Out	8,954 3,900
CM-12445	Out	In	Out	288 64
CM-12655	Out	Out	Out	6,340 1,572
CM-12715	Out	In	Out	3,984 176
Co-12640	Out	In	Out	1,300 206
CP-12085	Out	Out	Out	5,402 427
CP-12340	Out	In	Out	5,888 -1,850
CR-12580	Out	In	Out	2,149 74
CR-12625	Out	In	Out	476 145
CR-12730	Out	Out	Out	1,601 307

Sum of Sales and sum of Profit broken down by Customer ID, In / Out of Hgher sales, In / Out of negative profit and In / Out of Set 1.

customer ID sales

Customer..	In / Out..	In / Out..	In / Out..	
CR-12820	Out	In	Out	1,398 83
CS-11845	Out	In	Out	1,279 185
CS-11860	Out	In	Out	538 106
CS-11950	Out	In	Out	3,037 -126
CS-12130	Out	In	Out	885 144
CS-12175	Out	In	Out	844 113
CS-12250	Out	Out	Out	2,754 738
CS-12355	Out	Out	Out	3,202 832
CS-12400	Out	In	Out	3,652 -343
CS-12460	Out	In	Out	551 156
CS-12490	Out	In	Out	1,077 -303
CS-12505	Out	In	Out	5,690 -6,626
CT-11995	Out	In	Out	3,242 161
CV-12295	Out	Out	Out	2,831 493
CV-12805	Out	In	Out	2,370 99
CW-11905	Out	Out	Out	1,137 371
CY-12745	Out	In	Out	2,900 61

Sum of Sales and sum of Profit broken down by Customer ID, In / Out of Hgher sales, In / Out of negative profit and In / Out of Set 1.

customer ID sales

Customer..	In / Out..	In / Out..	In / Out..	
DA-13450	Out	In	Out	157 57
DB-12910	Out	Out	Out	2,172 431
DB-12970	Out	In	Out	2,839 213
DB-13060	Out	Out	Out	4,532 473
DB-13120	Out	In	Out	2,973 -1,422
DB-13210	Out	In	Out	2,333 170
DB-13270	Out	Out	Out	4,656 842
DB-13360	Out	Out	Out	1,081 291
DB-13405	Out	Out	Out	1,712 439
DB-13555	Out	In	Out	3,909 109
DB-13615	Out	Out	Out	1,989 439
DB-13660	Out	In	Out	1,155 178
DC-12850	Out	In	Out	3,336 -1,442
DC-13285	Out	In	Out	1,175 132
DD-13570	Out	In	Out	270 36
DE-13255	Out	Out	Out	2,551 464
DF-13135	Out	In	Out	2,391 -259

Sum of Sales and sum of Profit broken down by Customer ID, In / Out of Hgher sales, In / Out of negative profit and In / Out of Set 1.

customer ID sales

Customer..	In / Out..	In / Out..	In / Out..	
DG-13300	Out	Out	Out	3,196 563
DH-13075	Out	Out	Out	4,933 1,194
DH-13675	Out	In	Out	1,043 117
DJ-13420	Out	Out	Out	2,013 483
DJ-13510	Out	Out	Out	2,502 345
DJ-13630	Out	Out	Out	3,356 732
DK-12835	Out	Out	Out	3,256 881
DK-12895	Out	Out	Out	4,282 938
DK-12985	Out	In	Out	1,687 -107
DK-13090	Out	Out	Out	2,651 536
DK-13150	Out	In	Out	798 250
DK-13225	Out	In	Out	4,802 210
DK-13375	Out	Out	Out	3,318 377
DL-12865	Out	Out	Out	1,503 322
DL-12925	Out	In	Out	3,272 4
DL-13315	Out	Out	Out	1,458 289
DL-13330	Out	In	Out	585 223

Sum of Sales and sum of Profit broken down by Customer ID, In / Out of Hgher sales, In / Out of negative profit and In / Out of Set 1.

customer ID sales

Customer..		In / Out..	In / Out..	In / Out..	
DL-13495	Out	In	Out		3,539 -53
DI-13600	Out	In	Out		756 175
DM-12955	Out	In	Out		1,322 109
DM-13015	Out	Out	Out		6,345 1,677
DM-13345	Out	Out	Out		4,074 1,319
DM-13525	Out	In	Out		1,377 200
DN-13690	Out	Out	Out		2,140 541
DO-13435	Out	In	Out		1,300 -39
DO-13645	Out	Out	Out		1,267 294
DP-13000	Out	In	Out		1,051 241
DP-13105	Out	Out	Out		2,215 563
DP-13165	Out	In	Out		1,059 -41
Dp-13240	Out	Out	Out		7,199 333
DP-13390	Out	Out	Out		5,481 1,572
DR-12880	Out	Out	Out		6,528 1,642
DR-12940	Out	Out	Out		8,351 2,869
DS-13030	Out	In	Out		1,762 193

Sum of Sales and sum of Profit broken down by Customer ID, In / Out of Hgher sales, In / Out of negative profit and In / Out of Set 1.

customer ID sales

Customer..	In / Out..	In / Out..	In / Out..	
DS-13180	Out	In	Out	2,882 164
DV-13045	Out	In	Out	1,119 -427
DV-13465	Out	Out	Out	3,342 353
DW-13195	Out	In	Out	1,081 -87
DW-13480	Out	Out	Out	5,272 1,349
DW-13540	Out	In	Out	344 70
DW-13585	Out	In	Out	1,205 -267
EA-14035	Out	In	Out	2,847 -53
EB-13705	Out	In	Out	3,645 14
EB-13750	Out	In	Out	3,236 -80
EB-13840	Out	Out	Out	4,358 656
EB-13870	Out	In	Out	2,767 262
EB-13930	Out	In	Out	945 1
EB-13975	Out	In	Out	1,643 163
EB-14110	Out	In	Out	3,071 185
EB-14170	Out	Out	Out	1,186 282
EC-14050	Out	In	Out	462 96

Sum of Sales and sum of Profit broken down by Customer ID, In / Out of Hgher sales, In / Out of negative profit and In / Out of Set 1.

customer ID sales

Customer..	In / Out..	In / Out..	In / Out..	
ED-13885	Out	Out	Out	3,485 670
EG-13900	Out	In	Out	1,832 104
EH-13765	Out	Out	Out	10,311 1,394
EH-13945	Out	In	Out	684 54
EH-13990	Out	In	Out	826 150
EH-14005	Out	In	Out	1,220 -94
EH-14125	Out	In	Out	3,083 96
EH-14185	Out	In	Out	924 242
EJ-13720	Out	Out	Out	2,162 387
EJ-14155	Out	Out	Out	2,657 452
EK-13795	Out	In	Out	1,303 97
EL-13735	Out	In	Out	124 27
EM-13810	Out	In	Out	2,567 -134
EM-13825	Out	Out	Out	2,340 683
EM-13960	Out	In	Out	934 102
EM-14065	Out	In	Out	229 40
EM-14095	Out	In	Out	1,041 240

Sum of Sales and sum of Profit broken down by Customer ID, In / Out of Hgher sales, In / Out of negative profit and In / Out of Set 1.

customer ID sales

Customer..	In / Out..	In / Out..	In / Out..	
EM-14140	Out	Out	Out	4,588 1,319
EM-14200	Out	In	Out	367 22
EN-13780	Out	Out	Out	2,199 496
EP-13915	Out	In	Out	5,478 145
ER-13855	Out	In	Out	1,246 -296
ES-14020	Out	Out	Out	3,510 1,003
ES-14080	Out	In	Out	4,658 247
FA-14230	Out	Out	Out	2,984 521
FC-14245	Out	Out	Out	3,419 1,217
FC-14335	Out	Out	Out	3,889 714
FG-14260	Out	Out	Out	1,383 395
FH-14275	Out	Out	Out	4,256 1,073
FH-14350	Out	Out	Out	2,271 706
FH-14365	Out	Out	Out	6,987 2,050
FM-14215	Out	In	Out	2,457 250
FM-14290	Out	In	Out	3,736 198
FM-14380	Out	In	Out	2,523 191

Sum of Sales and sum of Profit broken down by Customer ID, In / Out of Hgher sales, In / Out of negative profit and In / Out of Set 1.

customer ID sales

Customer..	In / Out..	In / Out..	In / Out..	
FO-14305	Out	In	Out	2,678 216
FP-14320	Out	Out	Out	4,047 406
FW-14395	Out	In	Out	80 23
GA-14515	Out	Out	Out	3,920 841
GA-14725	Out	In	Out	1,398 137
GB-14530	Out	In	Out	1,568 8
GB-14575	Out	Out	Out	4,716 1,136
GD-14590	Out	In	Out	1,888 231
GG-14650	Out	In	Out	2,224 13
GH-14410	Out	In	Out	2,819 -577
GH-14425	Out	Out	Out	4,173 1,176
GH-14485	Out	In	Out	1,361 -95
GH-14665	Out	In	Out	147 -6
GK-14620	Out	Out	Out	6,497 1,449
GM-14440	Out	Out	Out	3,583 347
GM-14455	Out	Out	Out	3,079 793
GM-14500	Out	Out	Out	1,256 441

Sum of Sales and sum of Profit broken down by Customer ID, In / Out of Hgher sales, In / Out of negative profit and In / Out of Set 1.

customer ID sales

Customer..		In / Out..	In / Out..	In / Out..	
GM-14680	Out	In	Out		3,164 35
GM-14695	Out	In	Out		6,050 189
GP-14740	Out	In	Out		237 32
GR-14560	Out	Out	Out		1,284 360
GT-14635	Out	In	Out		9,351 -4,109
GT-14710	In	Out	Out		11,820 2,163
GT-14755	Out	In	Out		226 -6
GW-14605	Out	In	Out		2,189 -269
GZ-14470	Out	Out	Out		4,355 1,088
GZ-14545	Out	Out	Out		2,455 829
HA-14905	Out	In	Out		2,163 271
HA-14920	Out	In	Out		2,584 99
HD-14785	Out	In	Out		251 -136
HE-14800	Out	In	Out		884 274
HF-14995	Out	In	Out		2,533 -14
HG-14845	Out	In	Out		786 147
HG-14965	Out	In	Out		3,248 -2,798

Sum of Sales and sum of Profit broken down by Customer ID, In / Out of Hgher sales, In / Out of negative profit and In / Out of Set 1.

customer ID sales

Customer..	In / Out..	In / Out..	In / Out..	
HG-15025	Out	Out	Out	3,690 805
HH-15010	Out	In	Out	219 87
HJ-14875	Out	In	Out	358 99
HK-14890	Out	Out	Out	4,878 957
HL-15040	In	Out	Out	12,873 5,622
HM-14860	Out	Out	Out	8,237 2,438
HM-14980	Out	In	Out	736 117
HP-14815	Out	Out	Out	1,990 374
HR-14770	Out	In	Out	1,299 186
HR-14830	Out	Out	Out	5,249 1,197
HW-14935	Out	Out	Out	9,300 2,164
HZ-14950	Out	In	Out	887 -130
IG-15085	Out	Out	Out	745 320
IL-15100	Out	Out	Out	5,041 1,122
IM-15055	Out	Out	Out	2,873 976
IM-15070	Out	Out	Out	4,930 515
JA-15970	Out	In	Out	6,491 -819

Sum of Sales and sum of Profit broken down by Customer ID, In / Out of Hgher sales, In / Out of negative profit and In / Out of Set 1.

customer ID sales

Customer..	In / Out..	In / Out..	In / Out..	
JB-15400	Out	In	Out	1,792 156
JB-15925	Out	In	Out	901 -287
JB-16000	Out	In	Out	644 127
JB-16045	Out	In	Out	2,518 202
JC-15340	Out	In	Out	71 0
JC-15385	Out	Out	Out	1,058 503
JC-15775	Out	Out	Out	2,772 280
JC-16105	Out	In	Out	859 202
JD-15790	Out	In	Out	2,152 -267
JD-15895	Out	Out	Out	7,611 1,050
JD-16015	Out	In	Out	385 27
JD-16060	Out	In	Out	695 111
JD-16150	Out	Out	Out	8,828 1,620
JE-15475	Out	Out	Out	1,389 276
JE-15610	Out	Out	Out	7,755 1,623
JE-15715	Out	Out	Out	8,698 1,262
JE-15745	Out	In	Out	6,761 222

Sum of Sales and sum of Profit broken down by Customer ID, In / Out of Hgher sales, In / Out of negative profit and In / Out of Set 1.

customer ID sales

Customer..	In / Out..	In / Out..	In / Out..	
JE-16165	Out	Out	Out	2,697 790
JF-15190	Out	Out	Out	2,280 575
JF-15295	Out	In	Out	955 97
JF-15355	Out	Out	Out	1,912 330
JF-15415	Out	Out	Out	2,371 636
JF-15490	Out	In	Out	1,083 -18
JF-15565	Out	Out	Out	4,198 1,073
JG-15115	Out	Out	Out	2,359 684
JG-15160	Out	Out	Out	6,366 1,416
JG-15310	Out	In	Out	2,241 4
JG-15805	Out	In	Out	1,507 206
JH-15430	Out	In	Out	309 -24
JH-15820	Out	In	Out	529 26
JH-15910	Out	In	Out	959 -14
JH-15985	Out	In	Out	7,955 -645
JH-16180	Out	In	Out	2,256 -97
JJ-15445	Out	In	Out	709 201

Sum of Sales and sum of Profit broken down by Customer ID, In / Out of Hgher sales, In / Out of negative profit and In / Out of Set 1.

customer ID sales

Customer..	In / Out..	In / Out..	In / Out..	
JJ-15760	Out	In	Out	19534
JK-15205	Out	Out	Out	4,4271,220
JK-15325	Out	In	Out	38455
JK-15370	Out	Out	Out	2,710330
JK-15625	Out	Out	Out	3,760751
JK-15640	Out	Out	Out	4,7601,173
JK-15730	Out	In	Out	4,86755
JK-16090	Out	Out	Out	3,748587
JK-16120	Out	In	Out	2,932123
JL-15130	Out	In	Out	1,215-208
JL-15175	Out	In	Out	1,572209
JL-15235	Out	In	Out	2,20455
JL-15505	Out	Out	Out	3,174592
JL-15835	Out	In	Out	9,800229
JL-15850	Out	Out	Out	2,725780
JM-15250	Out	In	Out	3,15920
JM-15265	Out	Out	Out	1,804503

Sum of Sales and sum of Profit broken down by Customer ID, In / Out of Hgher sales, In / Out of negative profit and In / Out of Set 1.

customer ID sales

Customer..	In / Out..	In / Out..	In / Out..	
JM-15535	Out	Out	Out	1,733 357
JM-15580	Out	In	Out	304 113
JM-15655	Out	In	Out	865 117
JM-15865	Out	Out	Out	7,625 1,575
JM-16195	Out	Out	Out	2,834 754
JO-15145	Out	Out	Out	3,255 581
JO-15280	Out	In	Out	1,934 202
JO-15550	Out	In	Out	1,091 168
JP-15460	Out	Out	Out	1,669 430
JP-15520	Out	Out	Out	3,636 757
JP-16135	Out	Out	Out	1,708 310
JR-15670	Out	In	Out	1,157 -785
JR-15700	Out	In	Out	864 108
JR-16210	Out	Out	Out	2,202 452
JS-15595	Out	In	Out	1,418 -176
JS-15685	Out	In	Out	1,131 -55
JS-15880	Out	Out	Out	3,868 565

Sum of Sales and sum of Profit broken down by Customer ID, In / Out of Hgher sales, In / Out of negative profit and In / Out of Set 1.

customer ID sales

Customer..		In / Out..	In / Out..	In / Out..	
JS-15940	Out	In	Out		469
					-328
JS-16030	Out	In	Out		2,516
					-311
JW-15220	Out	Out	Out		7,722
					2,174
JW-15955	Out	In	Out		1,244
					-30
JW-16075	Out	In	Out		1,429
					154
KA-16525	Out	In	Out		1,520
					235
KB-16240	Out	Out	Out		3,153
					764
KB-16315	Out	In	Out		1,569
					50
KB-16405	Out	In	Out		909
					274
KB-16585	Out	Out	Out		2,745
					579
KB-16600	Out	Out	Out		984
					294
KC-16255	Out	Out	Out		2,121
					846
KC-16540	Out	Out	Out		3,908
					709
KC-16675	Out	In	Out		1,146
					157
KD-16270	Out	Out	Out		8,282
					1,108
KD-16345	Out	Out	Out		1,889
					329
KD-16495	Out	Out	Out		8,181
					3,039

Sum of Sales and sum of Profit broken down by Customer ID, In / Out of Hgher sales, In / Out of negative profit and In / Out of Set 1.

customer ID sales

Customer..	In / Out..	In / Out..	In / Out..	
KD-16615	Out	Out	Out	2,244 540
KE-16420	Out	Out	Out	1,687 398
KF-16285	Out	Out	Out	10,604 1,660
KH-16330	Out	Out	Out	3,313 455
KH-16360	Out	Out	Out	3,101 528
KH-16510	Out	Out	Out	5,953 656
KH-16630	Out	Out	Out	3,919 727
KH-16690	Out	Out	Out	5,991 1,228
KL-16555	Out	In	Out	5,016 -183
KL-16645	In	Out	Out	14,175 807
KM-16225	Out	Out	Out	2,261 635
KM-16375	Out	Out	Out	5,620 974
KM-16660	Out	In	Out	454 91
KM-16720	Out	Out	Out	4,909 746
KN-16390	Out	In	Out	2,617 -151
KN-16450	Out	In	Out	2,172 114
KN-16705	Out	Out	Out	2,281 330

Sum of Sales and sum of Profit broken down by Customer ID, In / Out of Hgher sales, In / Out of negative profit and In / Out of Set 1.

customer ID sales

Customer..	In / Out..	In / Out..	In / Out..	
KS-16300	Out	In	Out	880
KT-16465	Out	In	Out	3,057254
KT-16480	Out	In	Out	4,642194
KW-16435	Out	Out	Out	4,4171,756
KW-16570	Out	In	Out	449108
LA-16780	Out	Out	Out	8,6732,059
LB-16735	Out	In	Out	5019
LB-16795	Out	In	Out	4,986-52
LC-16870	Out	In	Out	2,581-188
LC-16885	Out	Out	Out	7,6631,288
LC-16930	Out	Out	Out	4,493288
LC-16960	Out	Out	Out	3,247299
LC-17050	Out	In	Out	2,09587
LC-17140	Out	In	Out	2,634231
LD-16855	Out	In	Out	50
LD-17005	Out	Out	Out	1,962557
LE-16810	Out	In	Out	1,469162

Sum of Sales and sum of Profit broken down by Customer ID, In / Out of Hgher sales, In / Out of negative profit and In / Out of Set 1.

customer ID sales

Customer..	In / Out..	In / Out..	In / Out..	
LF-17185	Out	In	Out	3,931 -3,584
LH-16750	Out	In	Out	287 13
LH-16900	Out	Out	Out	2,295 526
LH-17020	Out	In	Out	318 -243
LH-17155	Out	Out	Out	1,740 317
LL-16840	Out	Out	Out	2,741 560
LM-17065	Out	In	Out	1,347 -45
LO-17170	Out	In	Out	644 150
LP-17080	Out	In	Out	757 111
LP-17095	Out	Out	Out	3,653 338
LR-16915	Out	Out	Out	5,143 535
LR-17035	Out	In	Out	1,879 -383
LS-16945	Out	In	Out	2,845 -319
LS-16975	Out	In	Out	2,989 263
LS-17200	Out	In	Out	1,010 244
LS-17230	Out	In	Out	369 39
LS-17245	Out	Out	Out	1,008 348

Sum of Sales and sum of Profit broken down by Customer ID, In / Out of Hgher sales, In / Out of negative profit and In / Out of Set 1.

customer ID sales

Customer..	In / Out..	In / Out..	In / Out..	
LT-16765	Out	In	Out	330 59
LT-17110	Out	Out	Out	2,936 321
LW-16825	Out	In	Out	2,238 33
LW-16990	Out	Out	Out	3,230 663
LW-17125	Out	In	Out	1,259 193
LW-17215	Out	Out	Out	5,421 837
MA-17560	Out	Out	Out	4,299 1,240
MA-17995	Out	Out	Out	2,453 281
MB-17305	Out	In	Out	1,549 212
MB-18085	Out	In	Out	1,428 118
MC-17275	Out	Out	Out	2,726 461
MC-17425	Out	Out	Out	4,432 1,802
MC-17575	Out	In	Out	1,304 211
MC-17590	Out	Out	Out	2,426 289
MC-17605	Out	In	Out	2,258 195
MC-17635	Out	In	Out	795 -248
MC-17845	Out	Out	Out	3,806 698

Sum of Sales and sum of Profit broken down by Customer ID, In / Out of Hgher sales, In / Out of negative profit and In / Out of Set 1.

customer ID sales

Customer..		In / Out..	In / Out..	In / Out..	
MC-18100	Out	In	Out	2,219	-64
MC-18130	Out	In	Out	1,582	122
MD-17350	Out	In	Out	3,766	-242
MD-17860	Out	In	Out	1,205	-4
ME-17320	In	Out	Out	10,664	1,859
ME-17725	Out	In	Out	1,908	78
ME-18010	Out	In	Out	1,257	107
MF-17665	Out	In	Out	937	-342
MF-18250	Out	Out	Out	1,758	457
MG-17650	Out	Out	Out	3,785	342
MG-17680	Out	In	Out	2,350	26
MG-17695	Out	In	Out	1,342	-399
MG-17875	Out	In	Out	1,243	-471
MG-17890	Out	In	Out	776	172
MG-18145	Out	In	Out	3,062	-94
MG-18205	Out	In	Out	17	-1
MH-17290	Out	In	Out	2,394	29

Sum of Sales and sum of Profit broken down by Customer ID, In / Out of Hgher sales, In / Out of negative profit and In / Out of Set 1.

customer ID sales

Customer..	In / Out..	In / Out..	In / Out..	
MH-17440	Out	In	Out	400 61
MH-17455	Out	Out	Out	2,456 485
MH-17620	Out	In	Out	1,253 122
MH-17785	Out	In	Out	2,204 239
MH-18025	Out	Out	Out	2,985 477
MH-18115	Out	In	Out	5,503 171
MJ-17740	Out	Out	Out	6,321 1,055
MK-17905	Out	In	Out	2,302 -405
MK-18160	Out	In	Out	1,032 228
ML-17395	Out	Out	Out	2,723 685
ML-17410	Out	In	Out	2,922 -76
ML-17755	Out	Out	Out	2,072 410
ML-18040	Out	In	Out	742 139
ML-18265	Out	In	Out	162 43
MM-17260	Out	In	Out	1,314 178
MM-17920	Out	In	Out	3,794 82
MM-18055	Out	In	Out	2,750 -520

Sum of Sales and sum of Profit broken down by Customer ID, In / Out of Hgher sales, In / Out of negative profit and In / Out of Set 1.

customer ID sales

Customer.. In / Out.. In / Out.. In / Out..				
MM-18280	Out	In	Out	775 59
MN-17935	Out	Out	Out	2,478 291
MO-17500	Out	In	Out	922 59
MO-17800	Out	In	Out	1,687 169
MO-17950	Out	In	Out	154 -82
MP-17470	Out	Out	Out	3,206 600
MP-17965	Out	Out	Out	3,984 638
MP-18175	Out	In	Out	5,088 226
MR-17545	Out	In	Out	639 163
MS-17365	Out	Out	Out	7,444 845
MS-17530	Out	In	Out	476 84
MS-17710	Out	In	Out	1,613 247
MS-17770	Out	Out	Out	3,145 281
MS-17830	Out	In	Out	370 19
MS-17980	Out	In	Out	855 55
MT-17815	Out	Out	Out	2,890 509
MT-18070	Out	In	Out	1,319 -24

Sum of Sales and sum of Profit broken down by Customer ID, In / Out of Hgher sales, In / Out of negative profit and In / Out of Set 1.

customer ID sales

Customer..	In / Out..	In / Out..	In / Out..	
MV-17485	Out	In	Out	1,560 189
MV-18190	Out	In	Out	1,735 274
MW-18220	Out	Out	Out	5,342 1,238
MW-18235	Out	Out	Out	5,254 1,666
MY-17380	Out	Out	Out	2,254 319
MY-18295	Out	In	Out	4,153 -372
MZ-17335	Out	In	Out	594 85
MZ-17515	Out	Out	Out	2,565 788
NB-18580	Out	In	Out	274 25
NB-18655	Out	In	Out	1,973 118
NC-18340	Out	Out	Out	2,461 580
NC-18415	Out	In	Out	2,219 -2,205
NC-18535	Out	Out	Out	8,242 1,315
NC-18625	Out	In	Out	1,822 -359
ND-18370	Out	Out	Out	4,326 354
ND-18460	Out	Out	Out	2,893 443
NF-18385	Out	In	Out	8,323 -1,696

Sum of Sales and sum of Profit broken down by Customer ID, In / Out of Hgher sales, In / Out of negative profit and In / Out of Set 1.

customer ID sales

Customer..	In / Out..	In / Out..	In / Out..	
NF-18475	Out	In	Out	377 86
NF-18595	Out	Out	Out	2,031 388
NG-18355	Out	Out	Out	1,870 314
NG-18430	Out	In	Out	1,396 217
NH-18610	Out	Out	Out	2,673 760
NK-18490	Out	In	Out	572 121
NL-18310	Out	Out	Out	1,418 344
NM-18445	Out	Out	Out	6,459 2,752
NM-18520	Out	Out	Out	2,162 789
NP-18325	Out	Out	Out	5,530 1,209
NP-18670	Out	Out	Out	3,908 515
NP-18685	Out	Out	Out	1,229 515
NP-18700	Out	Out	Out	7,903 631
NR-18550	Out	In	Out	2,367 -25
NS-18505	Out	In	Out	2,576 -12
NS-18640	Out	In	Out	2,965 -235
NW-18400	Out	Out	Out	7,234 1,023

Sum of Sales and sum of Profit broken down by Customer ID, In / Out of Hgher sales, In / Out of negative profit and In / Out of Set 1.

customer ID sales

Customer..	In / Out..	In / Out..	In / Out..	
NZ-18565	Out	Out	Out	2,488 402
ON-18715	Out	In	Out	1,568 -6
OT-18730	Out	In	Out	3,819 -925
PA-19060	Out	In	Out	729 226
PB-18805	Out	In	Out	740 229
PB-19105	Out	In	Out	688 218
PB-19150	Out	Out	Out	1,457 281
PB-19210	Out	In	Out	133 22
PC-18745	Out	In	Out	1,832 273
PC-19000	Out	In	Out	1,061 -184
PF-19120	Out	In	Out	9,063 -614
PF-19165	Out	In	Out	2,770 197
PF-19225	Out	Out	Out	2,206 591
PG-18820	Out	In	Out	3,087 137
PG-18895	Out	Out	Out	1,987 335
PH-18790	Out	In	Out	730 48
PJ-18835	Out	Out	Out	1,220 442

Sum of Sales and sum of Profit broken down by Customer ID, In / Out of Hgher sales, In / Out of negative profit and In / Out of Set 1.

customer ID sales

Customer..	In / Out..	In / Out..	In / Out..	
PJ-19015	Out	Out	Out	1,824 683
PK-18910	Out	In	Out	1,441 -799
PK-19075	Out	Out	Out	8,647 2,038
PL-18925	Out	In	Out	239 -1
PM-18940	Out	In	Out	1,405 158
PM-19135	Out	Out	Out	4,116 527
PN-18775	Out	In	Out	1,467 192
PO-18850	Out	In	Out	7,474 38
PO-18865	Out	Out	Out	2,493 438
PO-19180	Out	Out	Out	4,893 1,155
PO-19195	Out	In	Out	1,057 -50
PP-18955	Out	Out	Out	7,253 1,495
PR-18880	Out	In	Out	1,840 248
PS-18760	Out	In	Out	2,181 -134
PS-18970	Out	In	Out	1,279 199
PS-19045	Out	Out	Out	6,844 1,743
PT-19090	Out	In	Out	161 -20

Sum of Sales and sum of Profit broken down by Customer ID, In / Out of Hgher sales, In / Out of negative profit and In / Out of Set 1.

customer ID sales

Customer..	In / Out..	In / Out..	In / Out..	
PV-18985	Out	Out	Out	2,876 435
PW-19030	Out	Out	Out	3,455 804
PW-19240	Out	Out	Out	3,922 1,290
QJ-19255	Out	Out	Out	6,108 1,204
RA-19285	Out	Out	Out	2,618 546
RA-19885	Out	Out	Out	3,832 1,293
RA-19915	Out	Out	Out	4,794 305
RA-19945	Out	In	Out	1,687 -446
RB-19330	Out	In	Out	1,008 -164
RB-19360	In	Out	Out	15,117 6,976
RB-19435	Out	Out	Out	2,663 477
RB-19465	Out	Out	Out	4,715 641
RB-19570	Out	In	Out	529 77
RB-19645	Out	In	Out	221 73
RB-19705	Out	In	Out	2,067 243
RB-19795	Out	In	Out	5,633 -462
RC-19825	Out	In	Out	966 64

Sum of Sales and sum of Profit broken down by Customer ID, In / Out of Hgher sales, In / Out of negative profit and In / Out of Set 1.

customer ID sales

Customer..	In / Out..	In / Out..	In / Out..	
RC-19960	Out	In	Out	886 11
RD-19480	Out	Out	Out	4,273 481
RD-19585	Out	Out	Out	2,913 735
RD-19660	Out	Out	Out	2,787 836
RD-19720	Out	In	Out	1,420 207
RD-19810	Out	Out	Out	1,138 318
RD-19900	Out	Out	Out	3,134 456
RD-19930	Out	In	Out	971 35
RE-19405	Out	In	Out	48 6
RE-19450	Out	In	Out	877 209
RF-19345	Out	Out	Out	3,309 634
RF-19735	Out	Out	Out	2,341 712
RF-19840	Out	Out	Out	945 280
RH-19495	Out	Out	Out	3,621 564
RH-19510	Out	Out	Out	6,979 1,289
RH-19555	Out	In	Out	740 0
RH-19600	Out	In	Out	2,086 173

Sum of Sales and sum of Profit broken down by Customer ID, In / Out of Hgher sales, In / Out of negative profit and In / Out of Set 1.

customer ID sales

Customer..	In / Out..	In / Out..	In / Out..	
RK-19300	Out	In	Out	1,460 270
RL-19615	Out	Out	Out	6,235 488
RM-19375	Out	Out	Out	1,453 392
RM-19675	Out	Out	Out	5,979 1,903
RM-19750	Out	In	Out	98 29
RO-19780	Out	In	Out	3,815 -1,263
RP-19270	Out	In	Out	955 60
RP-19390	Out	Out	Out	5,153 465
RP-19855	Out	Out	Out	2,171 595
RR-19315	Out	In	Out	616 -74
RR-19525	Out	Out	Out	3,302 722
RS-19420	Out	Out	Out	3,221 633
RS-19765	Out	Out	Out	4,160 1,206
RS-19870	Out	In	Out	22 10
RW-19540	Out	Out	Out	7,397 1,587
RW-19630	Out	Out	Out	3,280 699
RW-19690	Out	Out	Out	3,496 708

Sum of Sales and sum of Profit broken down by Customer ID, In / Out of Hgher sales, In / Out of negative profit and In / Out of Set 1.

customer ID sales

Customer..	In / Out..	In / Out..	In / Out..	
SA-20830	Out	Out	Out	4,767 610
SB-20170	Out	In	Out	1,348 158
SB-20185	Out	Out	Out	6,411 885
SB-20290	Out	In	Out	8,058 -2,083
SC-20020	Out	In	Out	3,363 -317
SC-20050	Out	Out	Out	4,625 1,012
SC-20095	In	Out	Out	14,142 5,757
SC-20230	Out	Out	Out	4,372 440
SC-20260	Out	Out	Out	3,730 671
SC-20305	Out	In	Out	3,979 229
SC-20380	Out	In	Out	5,993 237
SC-20440	Out	Out	Out	1,875 380
SC-20575	Out	In	Out	903 100
SC-20680	Out	Out	Out	1,255 370
SC-20695	Out	Out	Out	2,576 612
SC-20725	Out	Out	Out	5,226 1,277
SC-20770	Out	In	Out	4,493 -671

Sum of Sales and sum of Profit broken down by Customer ID, In / Out of Hgher sales, In / Out of negative profit and In / Out of Set 1.

customer ID sales

Customer..	In / Out..	In / Out..	In / Out..	
SC-20800	Out	In	Out	279 52
SC-20845	Out	In	Out	281 31
SD-20485	Out	Out	Out	6,121 1,985
SE-20110	In	Out	Out	12,209 2,651
SF-20065	Out	In	Out	764 228
SF-20200	Out	Out	Out	3,423 287
SF-20965	Out	Out	Out	3,337 540
SG-20080	Out	Out	Out	3,407 570
SG-20470	Out	In	Out	1,885 -119
SG-20605	Out	Out	Out	3,125 463
SG-20890	Out	In	Out	48 -4
SH-19975	Out	Out	Out	3,407 558
SH-20395	Out	In	Out	2,181 -145
SH-20635	Out	In	Out	2,096 261
SJ-20125	Out	In	Out	3,950 144
SJ-20215	Out	In	Out	1,341 -24
SJ-20500	Out	In	Out	1,319 68

Sum of Sales and sum of Profit broken down by Customer ID, In / Out of Hgher sales, In / Out of negative profit and In / Out of Set 1.

customer ID sales

Customer..		In / Out..	In / Out..	In / Out..	
SK-19990	Out	In	Out		883
					169
SL-20155	Out	Out	Out		3,053
					528
SM-20005	Out	In	Out		244
					-27
SM-20320	In	In	In		25,043
					-1,981
SM-20905	Out	In	Out		1,043
					-237
SM-20950	Out	Out	Out		5,563
					582
SN-20560	Out	In	Out		1,860
					-717
SN-20710	Out	Out	Out		3,128
					482
SO-20335	Out	In	Out		2,603
					-81
SP-20545	Out	In	Out		1,306
					-119
SP-20620	Out	In	Out		5,440
					-270
SP-20650	Out	In	Out		1,872
					268
SP-20860	Out	Out	Out		4,283
					567
SP-20920	Out	In	Out		3,991
					15
SR-20425	Out	In	Out		3,233
					-3,334
SR-20740	Out	Out	Out		4,346
					1,990
SS-20140	Out	Out	Out		1,324
					332

Sum of Sales and sum of Profit broken down by Customer ID, In / Out of Hgher sales, In / Out of negative profit and In / Out of Set 1.

customer ID sales

Customer..		In / Out..	In / Out..	In / Out..	
SS-20410	Out	In	Out		3,057 -1,011
SS-20515	Out	In	Out		613 200
SS-20590	Out	In	Out		418 136
SS-20875	Out	In	Out		965 -76
ST-20530	Out	In	Out		433 84
SU-20665	Out	Out	Out		2,595 763
SV-20365	In	Out	Out		11,471 1,199
SV-20785	Out	Out	Out		4,105 485
SV-20815	Out	In	Out		1,271 200
SV-20935	Out	In	Out		1,903 107
SW-20245	Out	In	Out		1,085 -20
SW-20275	Out	Out	Out		1,967 333
SW-20350	Out	In	Out		1,019 96
SW-20455	Out	Out	Out		2,922 794
SW-20755	Out	In	Out		759 68
SZ-20035	Out	Out	Out		3,625 366
TA-21385	In	Out	Out		14,596 4,704

Sum of Sales and sum of Profit broken down by Customer ID, In / Out of Hgher sales, In / Out of negative profit and In / Out of Set 1.

customer ID sales

Customer..	In / Out..	In / Out..	In / Out..	
TB-21055	Out	Out	Out	1,468 390
TB-21175	Out	Out	Out	3,589 829
TB-21190	Out	In	Out	816 179
TB-21250	Out	In	Out	1,602 261
TB-21280	Out	Out	Out	2,198 491
TB-21355	Out	In	Out	834 269
TB-21400	Out	Out	Out	9,134 2,798
TB-21520	Out	In	Out	4,737 -1,603
TB-21595	Out	In	Out	1,388 -136
TB-21625	Out	Out	Out	2,798 380
TC-20980	In	Out	Out	19,052 8,981
TC-21145	Out	In	Out	1,038 266
TC-21295	Out	Out	Out	4,267 606
TC-21475	Out	In	Out	1,245 119
TC-21535	Out	In	Out	743 218
TD-20995	Out	In	Out	1,435 88
TG-21310	Out	Out	Out	3,058 682

Sum of Sales and sum of Profit broken down by Customer ID, In / Out of Hgher sales, In / Out of negative profit and In / Out of Set 1.

customer ID sales

Customer..		In / Out..	In / Out..	In / Out..	
TG-21640	Out	Out	Out		2,075 366
TH-21100	Out	In	Out		2,423 -135
TH-21115	Out	In	Out		2,943 -253
TH-21235	Out	In	Out		1,022 93
TH-21550	Out	In	Out		4,234 -572
TM-21010	Out	Out	Out		2,955 573
TM-21490	Out	Out	Out		1,095 293
TN-21040	Out	In	Out		3,130 -692
TP-21130	Out	Out	Out		4,454 1,129
TP-21415	Out	In	Out		5,329 -1,087
TP-21565	Out	In	Out		1,937 139
TR-21325	Out	In	Out		676 220
TS-21085	Out	In	Out		5 -3
TS-21160	Out	In	Out		2,164 261
TS-21205	Out	Out	Out		5,371 863
TS-21340	Out	In	Out		975 -185
TS-21370	In	Out	Out		11,892 2,372

Sum of Sales and sum of Profit broken down by Customer ID, In / Out of Hgher sales, In / Out of negative profit and In / Out of Set 1.

customer ID sales

Customer..	In / Out..	In / Out..	In / Out..	
TS-21430	Out	In	Out	2,054 49
TS-21505	Out	In	Out	2,243 11
TS-21610	Out	In	Out	2,820 -295
TS-21655	Out	In	Out	3,368 221
TT-21070	Out	Out	Out	4,916 752
TT-21220	Out	Out	Out	1,427 279
TT-21265	Out	In	Out	440 94
TT-21460	Out	Out	Out	5,365 1,124
TW-21025	Out	Out	Out	5,279 737
TZ-21580	Out	In	Out	1,707 225
VB-21745	Out	Out	Out	2,006 371
VD-21670	Out	Out	Out	6,442 1,618
VF-21715	Out	In	Out	848 -96
VG-21790	Out	In	Out	846 144
VG-21805	Out	In	Out	427 -52
VM-21685	Out	Out	Out	2,455 514
VM-21835	Out	In	Out	381 117

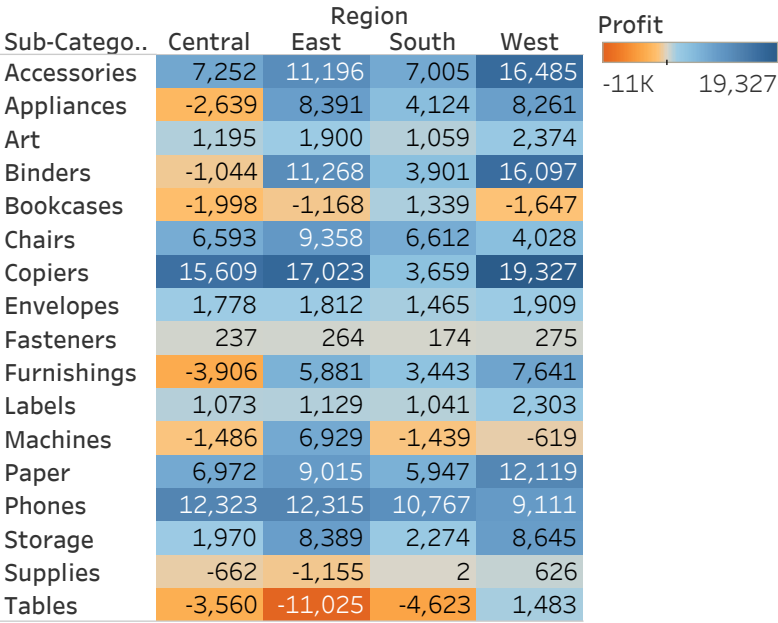
Sum of Sales and sum of Profit broken down by Customer ID, In / Out of Hgher sales, In / Out of negative profit and In / Out of Set 1.

customer ID sales

Customer..	In / Out..	In / Out..	In / Out..	
VP-21730	Out	In	Out	994 205
VP-21760	Out	In	Out	3,361 -1,019
VS-21820	Out	In	Out	1,056 -263
VT-21700	Out	In	Out	1,737 -224
VW-21775	Out	In	Out	6,134 -875
WB-21850	Out	Out	Out	6,160 714
XP-21865	Out	Out	Out	2,375 621
YC-21895	Out	Out	Out	5,454 1,306
YS-21880	Out	Out	Out	6,720 1,778
ZC-21910	Out	In	Out	8,026 -1,032
ZD-21925	Out	In	Out	1,494 249

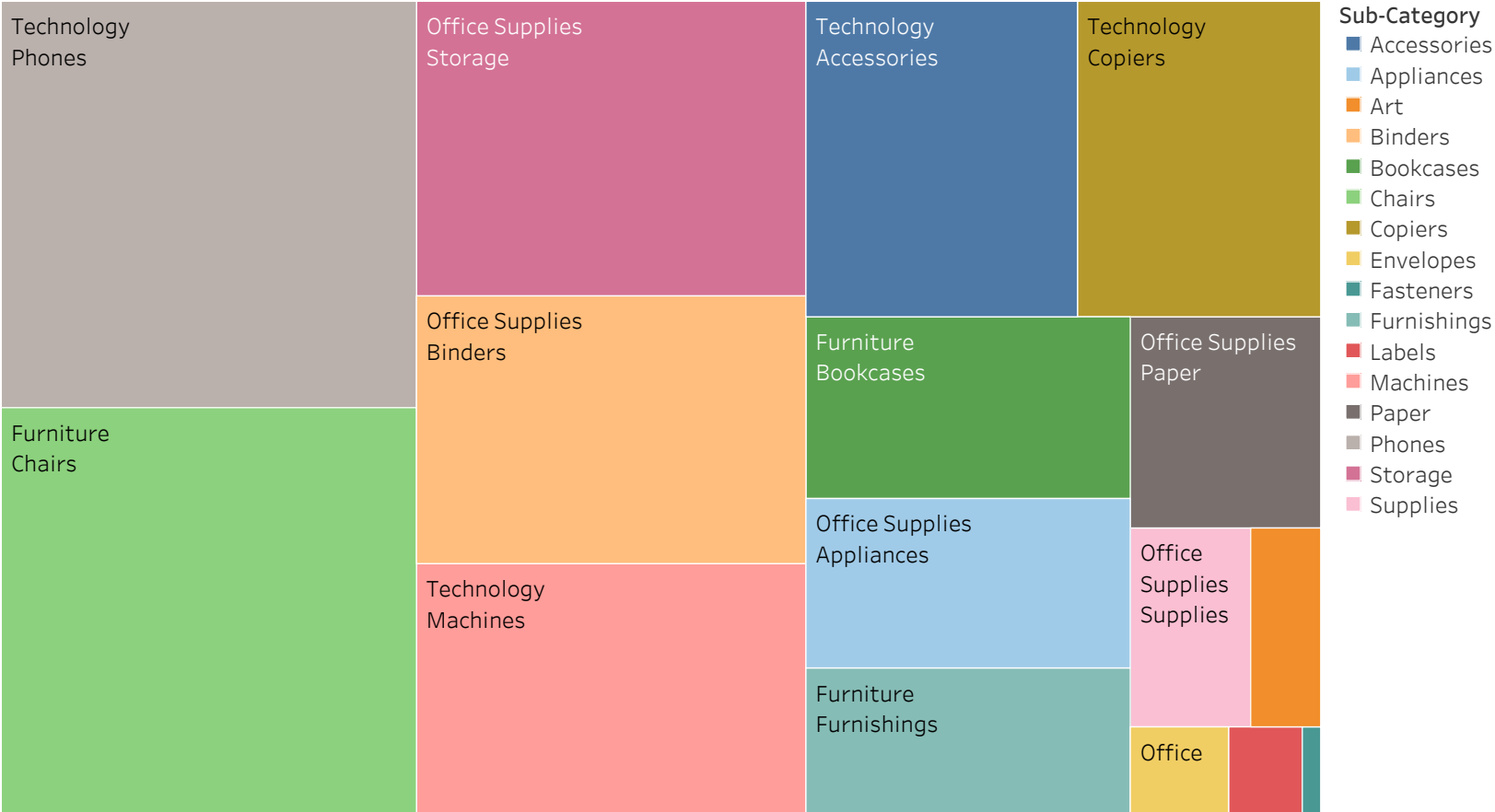
Sum of Sales and sum of Profit broken down by Customer ID, In / Out of Hgher sales, In / Out of negative profit and In / Out of Set 1.

Region with sub category



Sum of Profit broken down by Region vs.
Sub-Category. Color shows sum of Profit. The
marks are labeled by sum of Profit.

Category,subcategory with sales



Category and Sub-Category. Color shows details about Sub-Category. Size shows sum of Sales. The marks are labeled by Category and Sub-Category. The view is filtered on Exclusions (Category,Sub-Category), which keeps 16 members.

orders by year,quarter,
month

Year of..	Quarte..	Month of ..	
2014	Q1	January	
		February	-68.25%
		March	1132.13%
	Q2	April	-49.19%
		May	-16.42%
		June	46.29%
	Q3	July	-1.88%
		August	-17.78%
		September	193.01%
	Q4	October	-61.54%
		November	149.98%
		December	-11.55%
2015	Q1	January	-73.87%
		February	-34.24%
		March	224.03%
	Q2	April	-11.70%
		May	-11.88%
		June	-17.70%
	Q3	July	16.00%
		August	28.27%
		September	75.06%
	Q4	October	-51.38%
		November	141.91%
		December	-1.39%
2016	Q1	January	-75.25%
		February	23.93%
		March	125.06%
	Q2	April	-25.07%
		May	47.06%
		June	-29.20%
	Q3	July	-2.68%

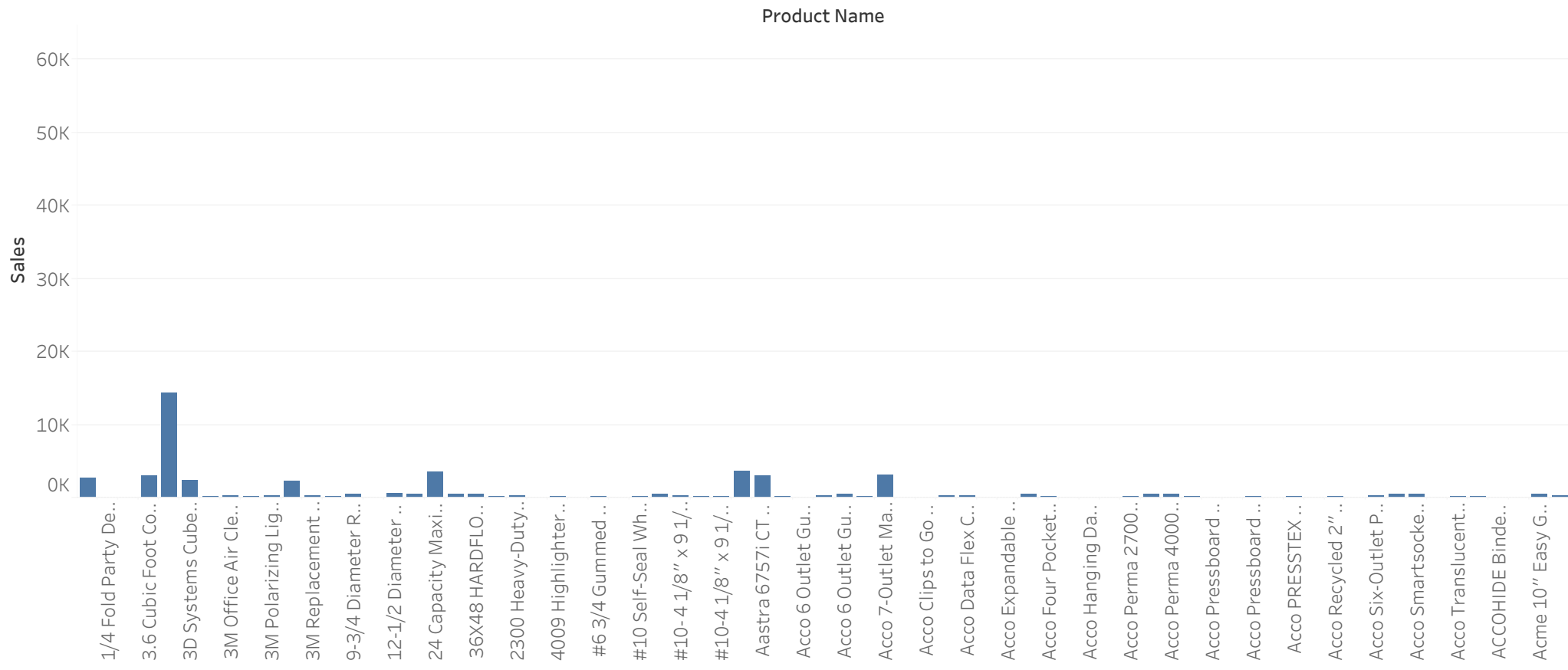
Calculation1 broken down by Order Date
Year, Order Date Quarter and Order Date
Month. The data is filtered on count of
Sample - Superstore.csv, which includes
everything.

orders by year,quarter,
month

Year of..	Quarte..	Month of ..	
2016	Q3	August	-20.75%
		September	135.93%
	Q4	October	-18.69%
		November	33.05%
		December	22.15%
2017	Q1	January	-54.67%
		February	-53.83%
		March	190.00%
	Q2	April	-37.96%
		May	21.19%
		June	19.70%
	Q3	July	-14.57%
		August	39.45%
		September	39.20%
	Q4	October	-11.48%
		November	52.29%
		December	-29.23%

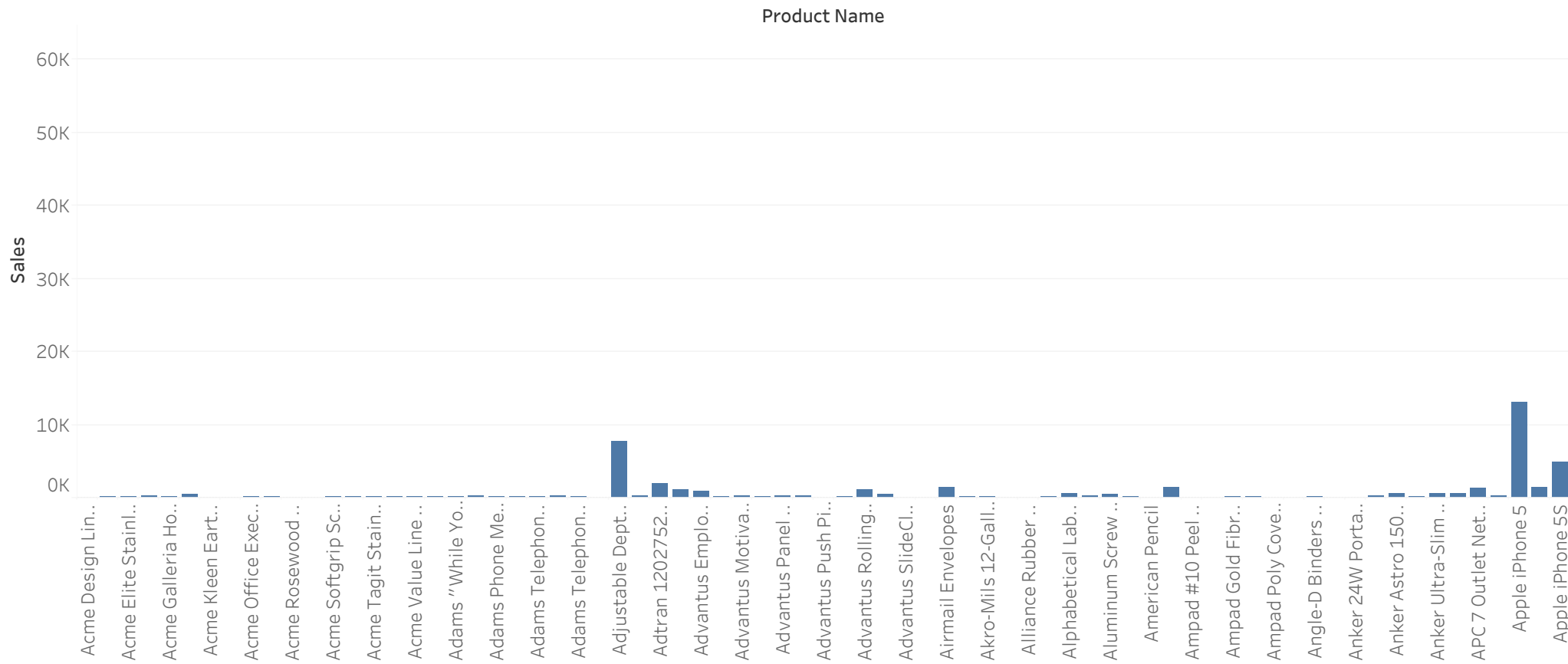
Calculation1 broken down by Order Date
Year, Order Date Quarter and Order Date
Month. The data is filtered on count of
Sample - Superstore.csv, which includes
everything.

Sheet 13



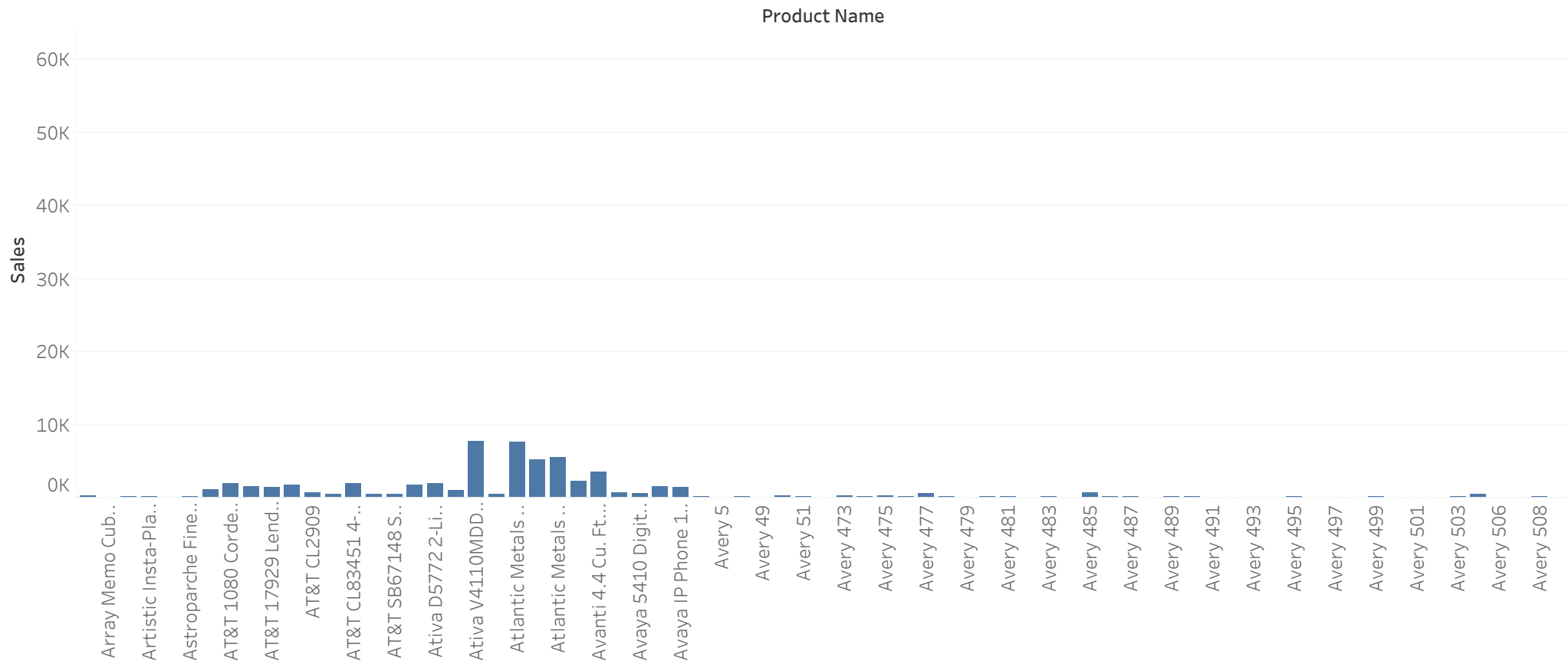
Sum of Sales for each Product Name.

Sheet 13

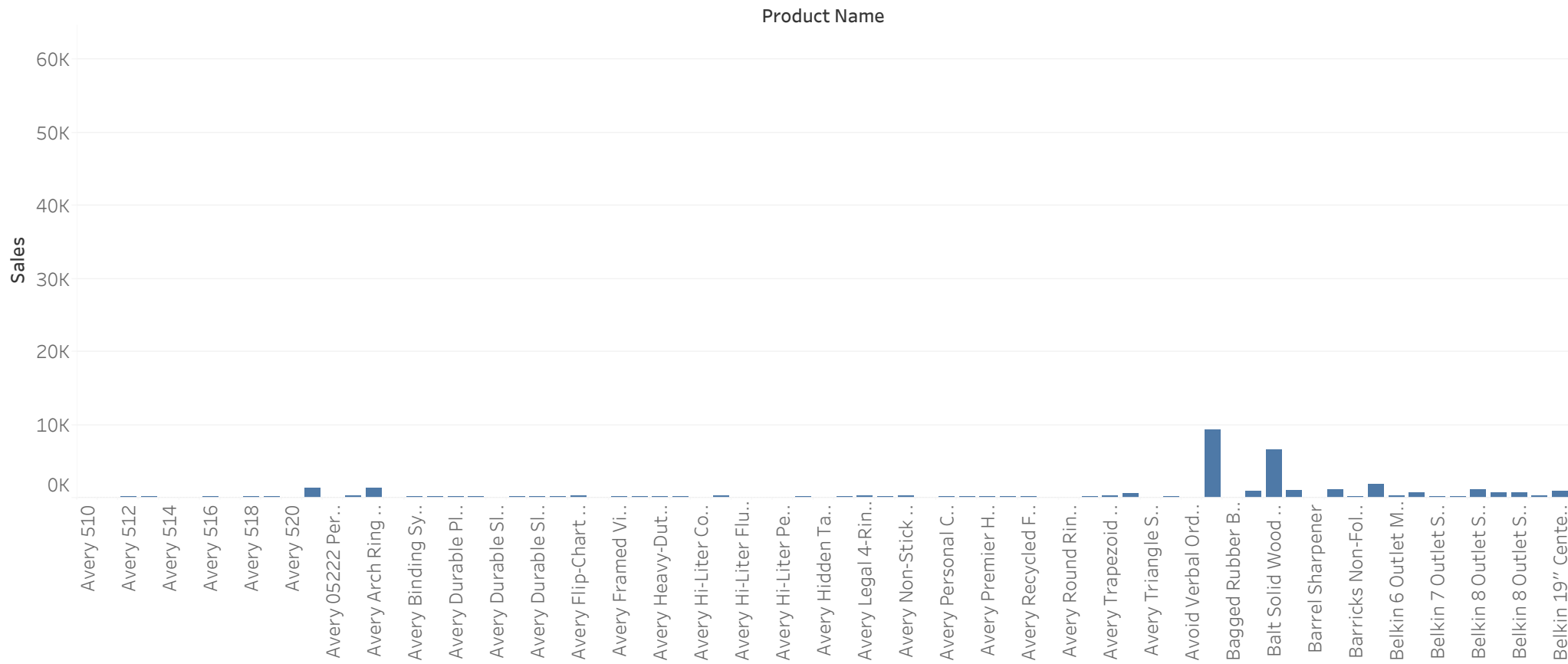


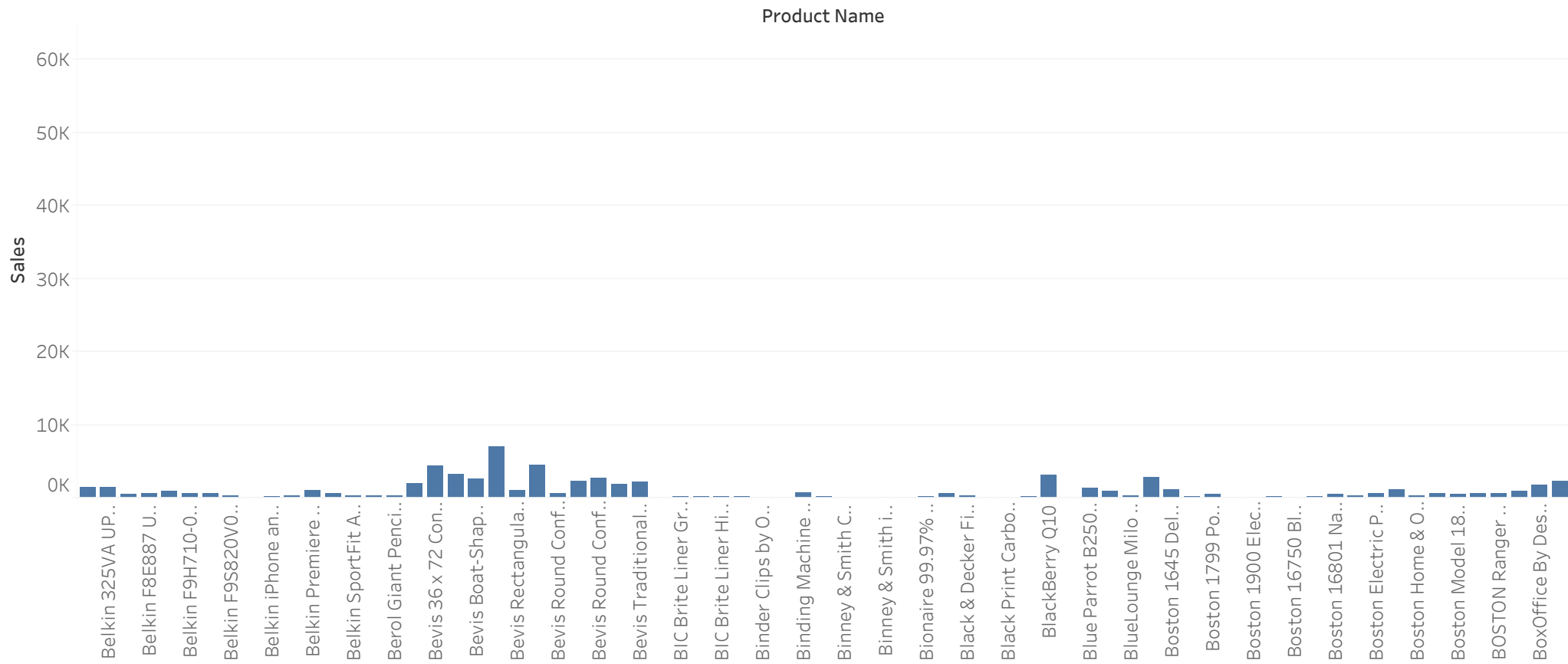
Sum of Sales for each Product Name.

Sheet 13

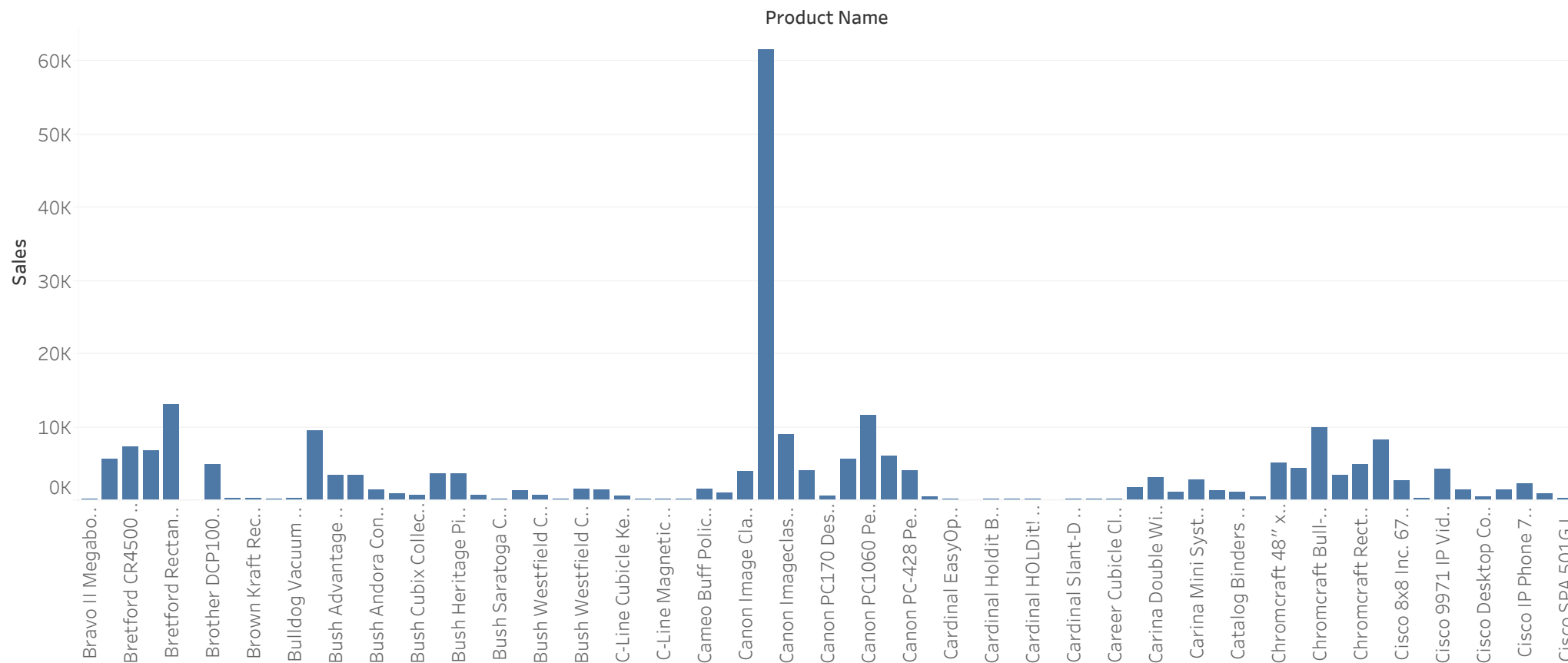


Sum of Sales for each Product Name.



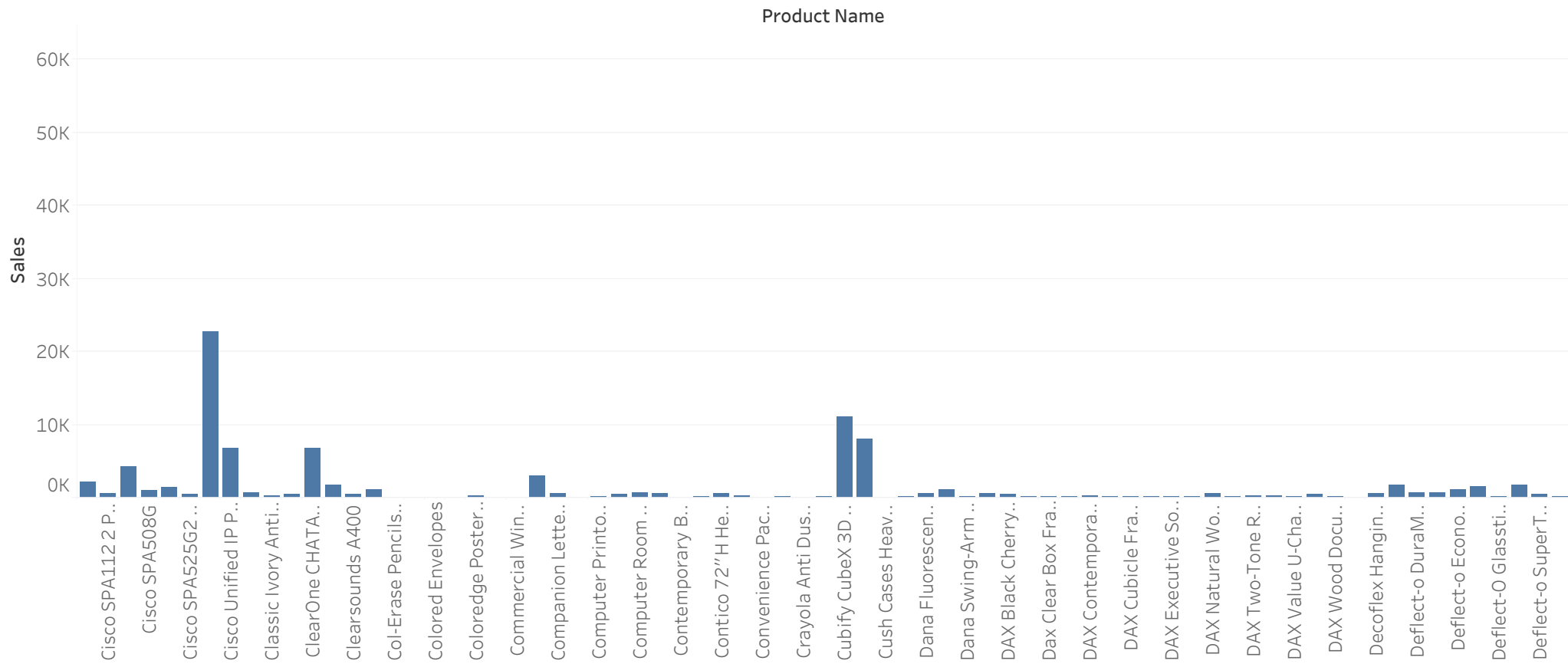


Sheet 13



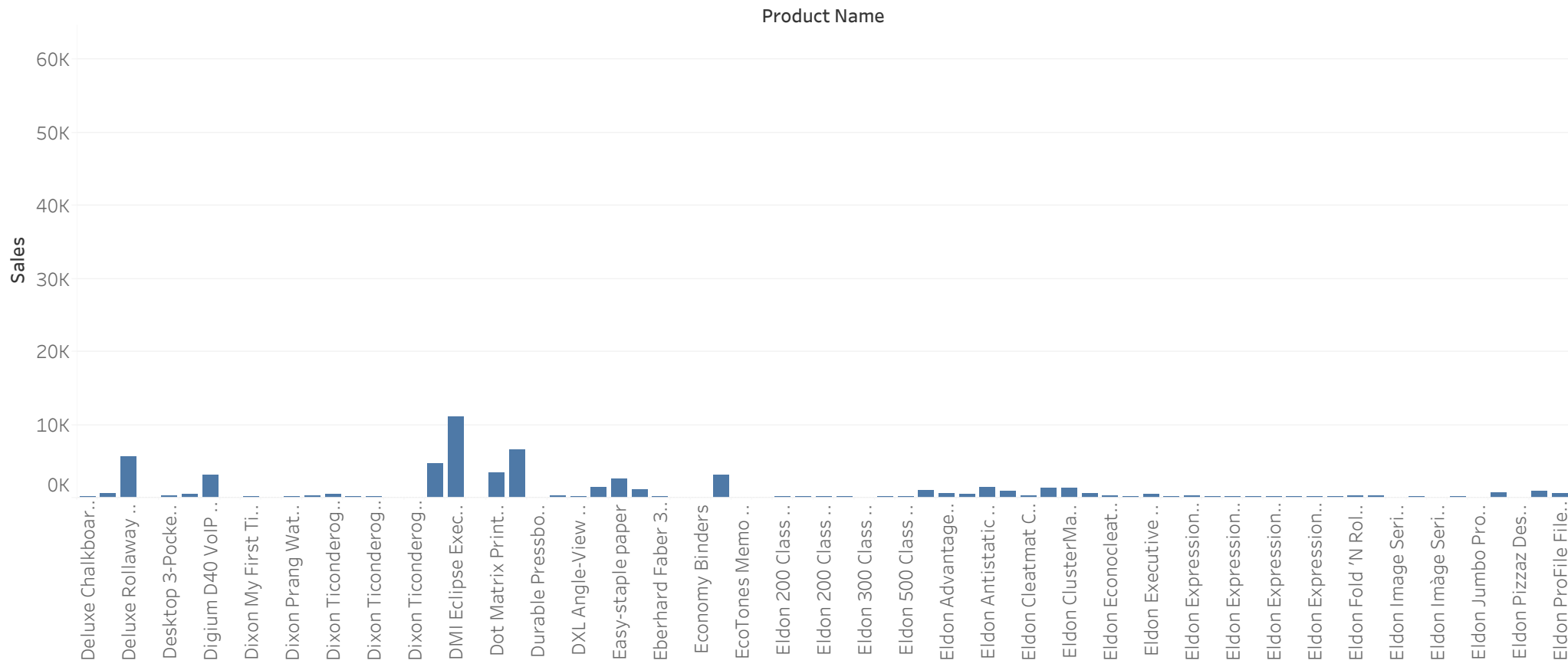
Sum of Sales for each Product Name.

Sheet 13

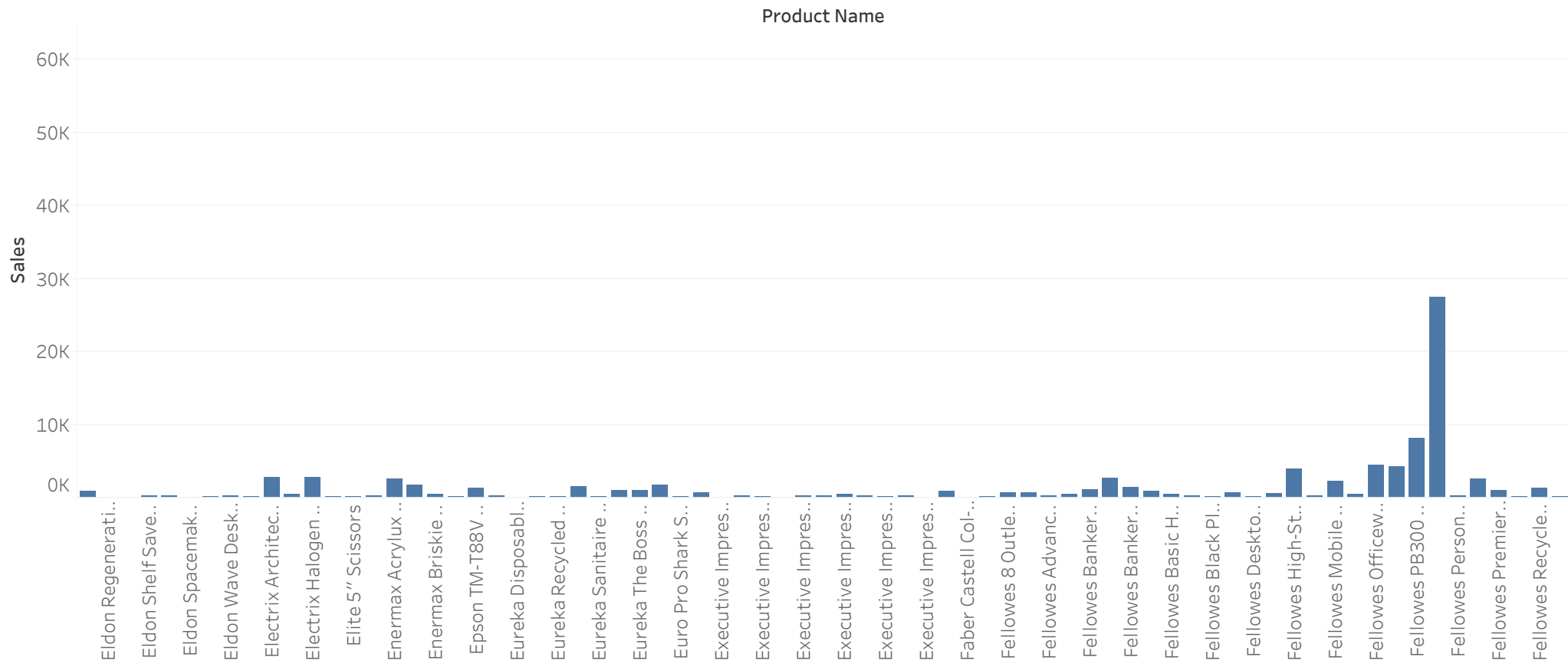


Sum of Sales for each Product Name.

Sheet 13

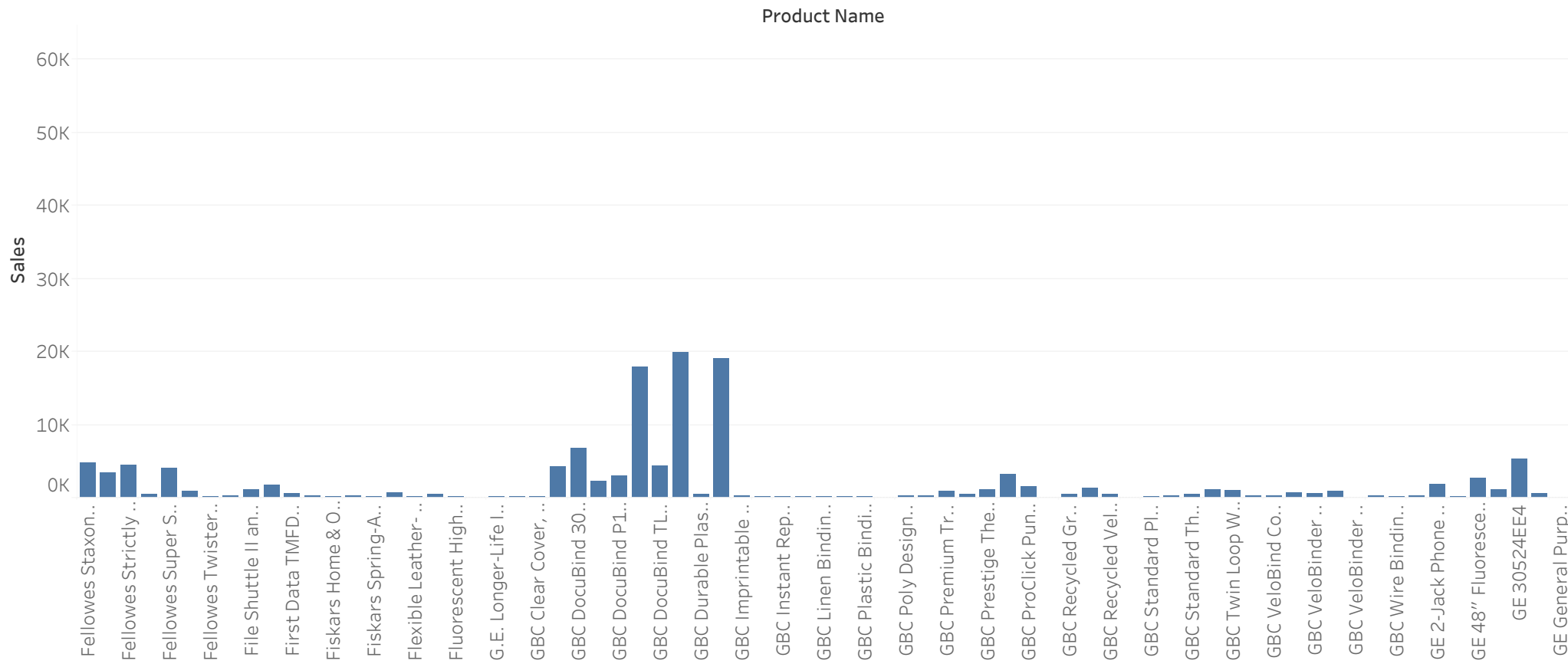


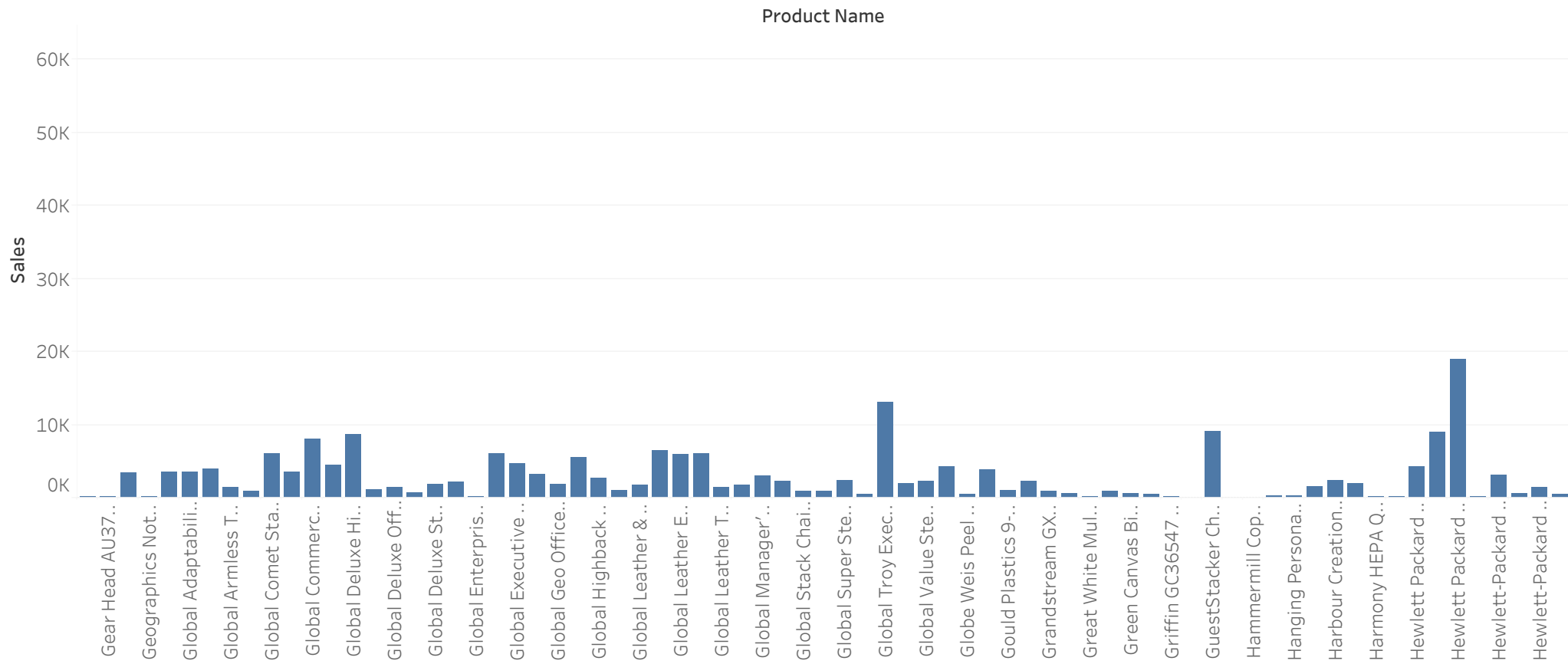
Sum of Sales for each Product Name.



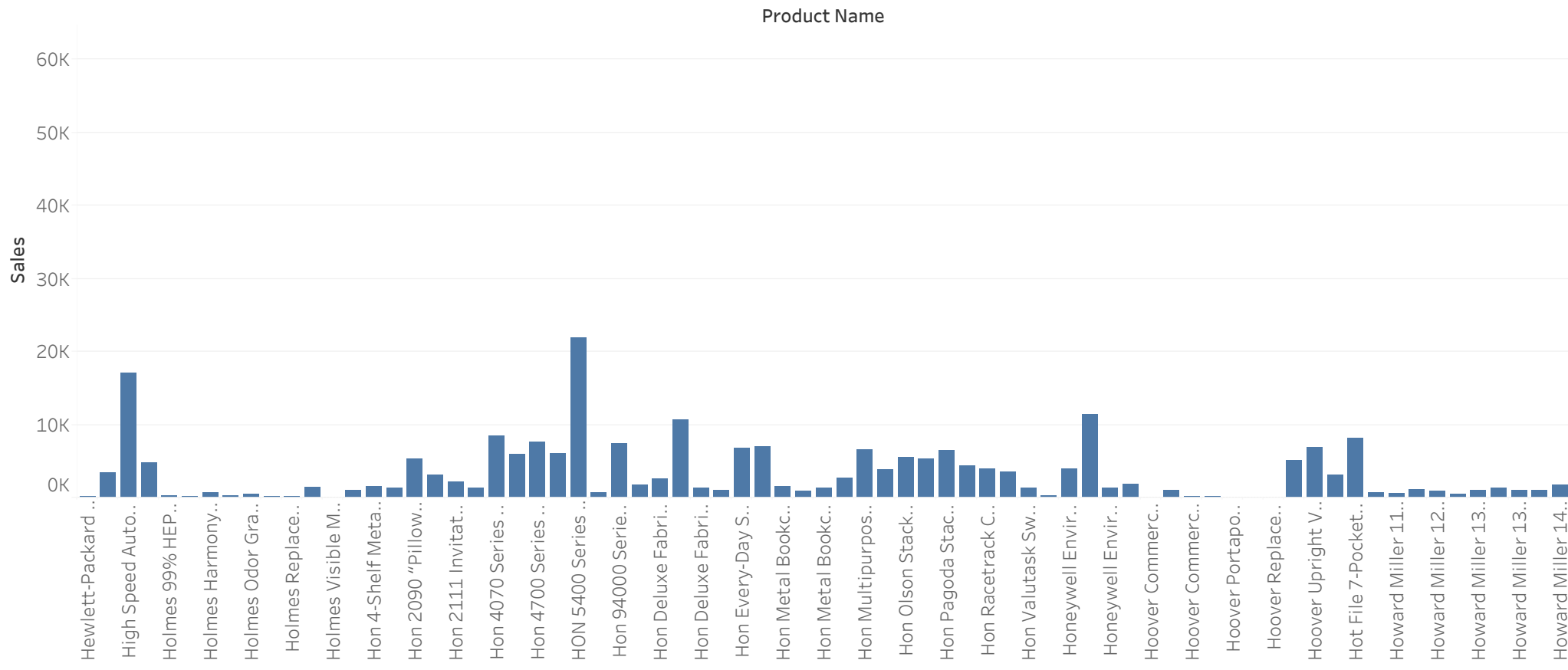
Sum of Sales for each Product Name.

Sheet 13

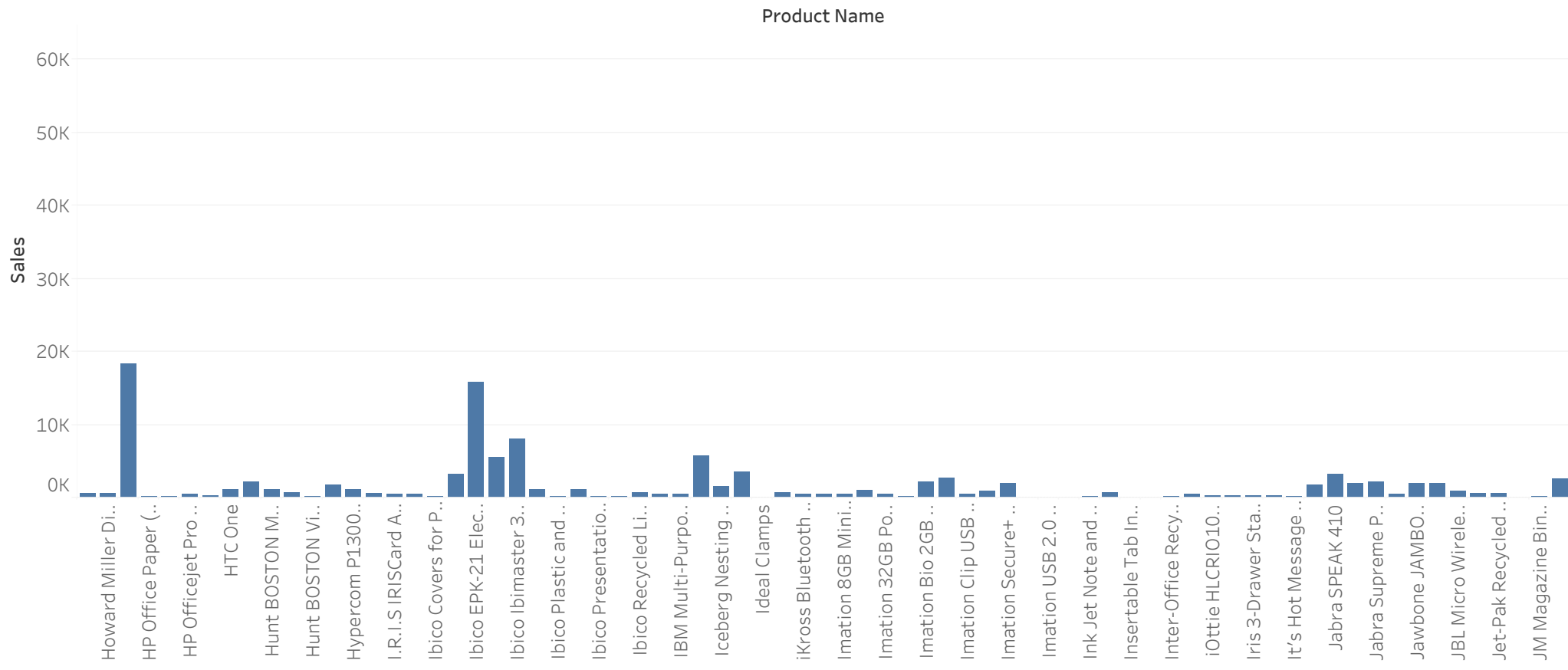




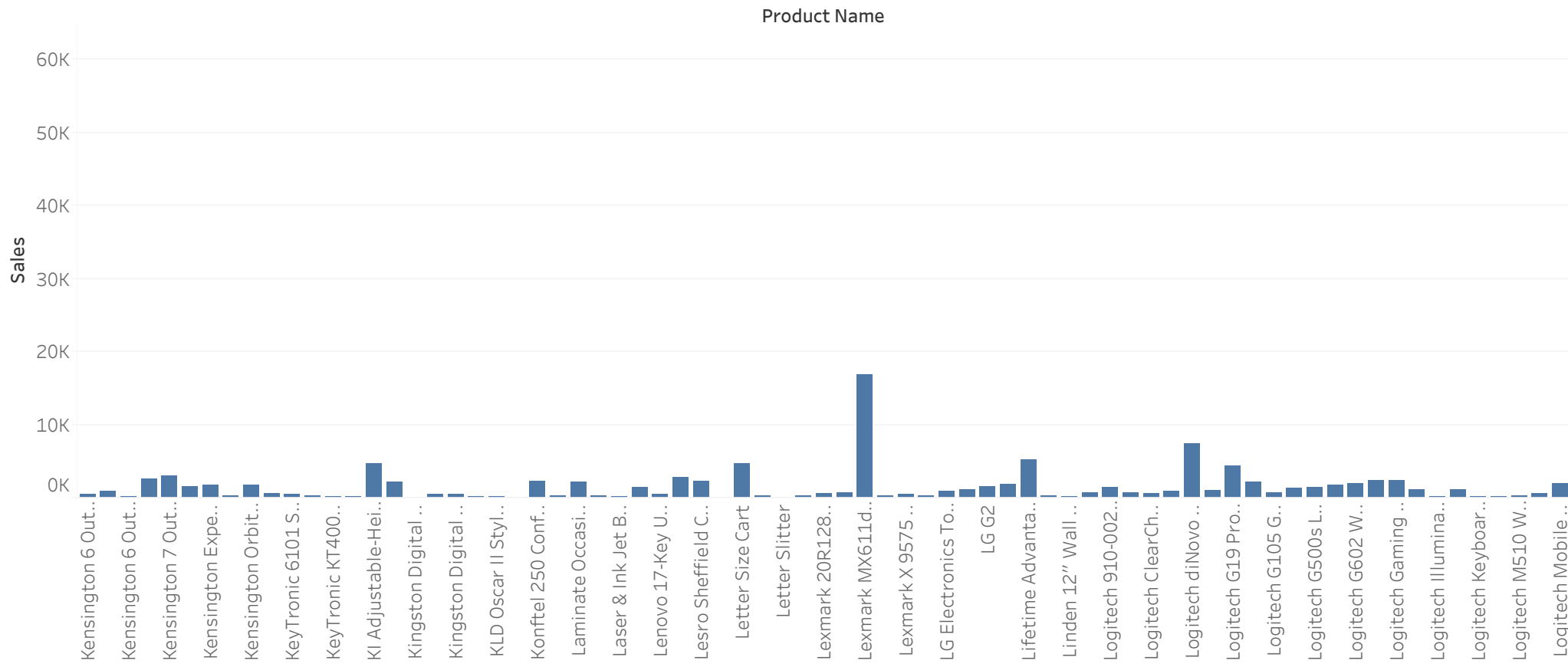
Sum of Sales for each Product Name.



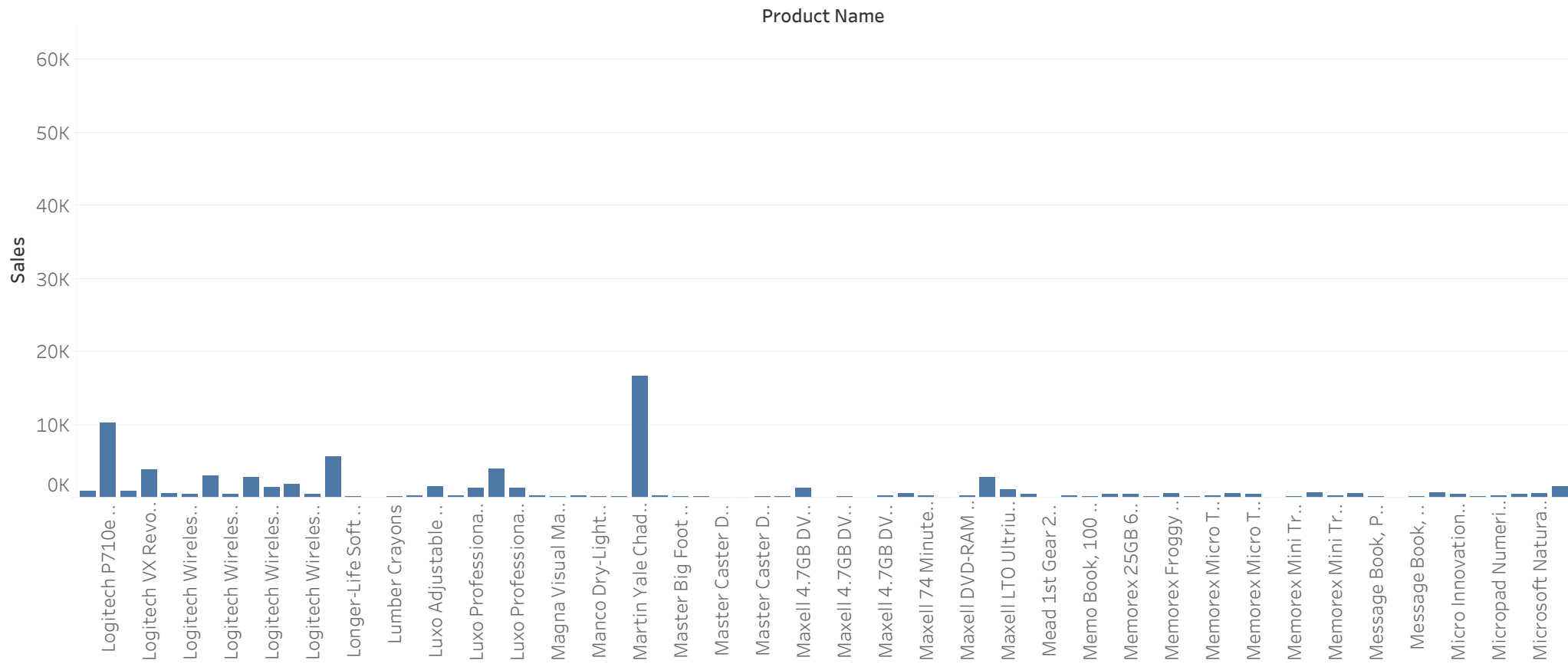
Sum of Sales for each Product Name.



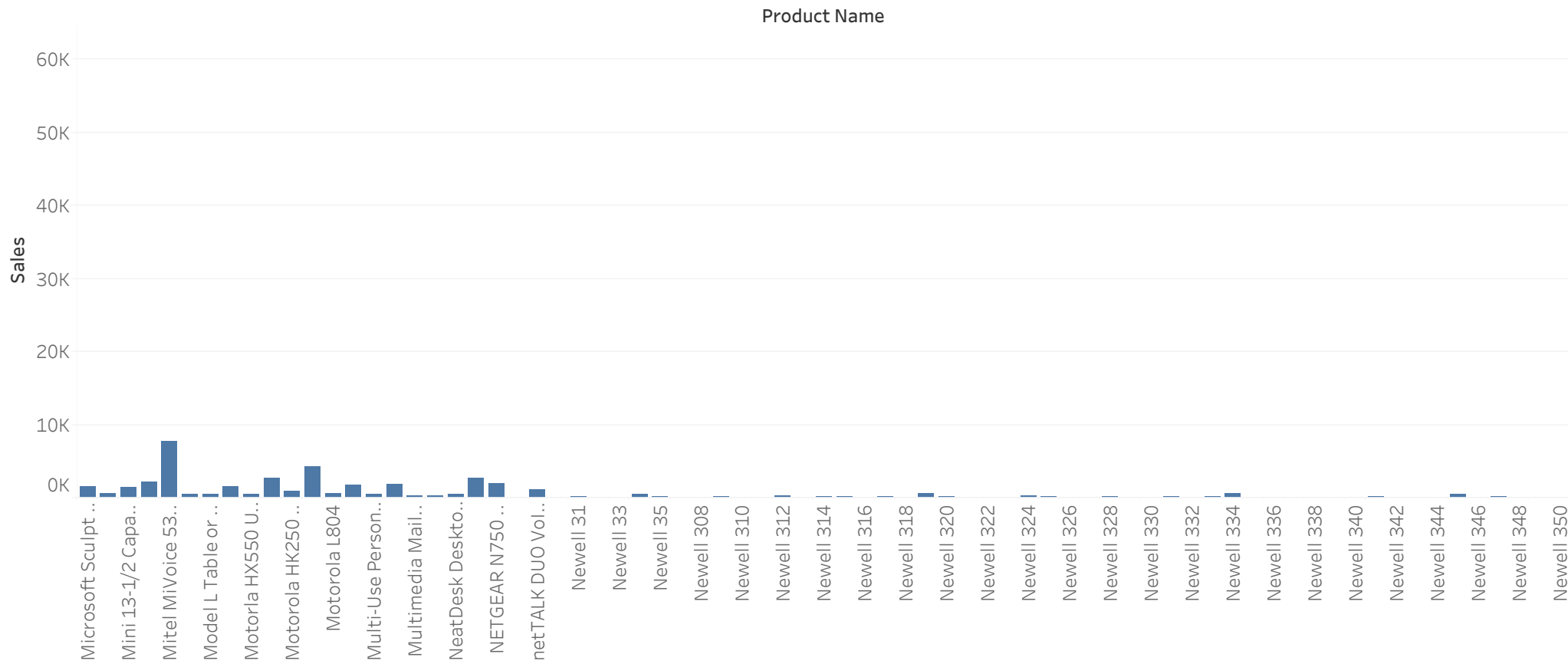
Sum of Sales for each Product Name.



Sum of Sales for each Product Name.

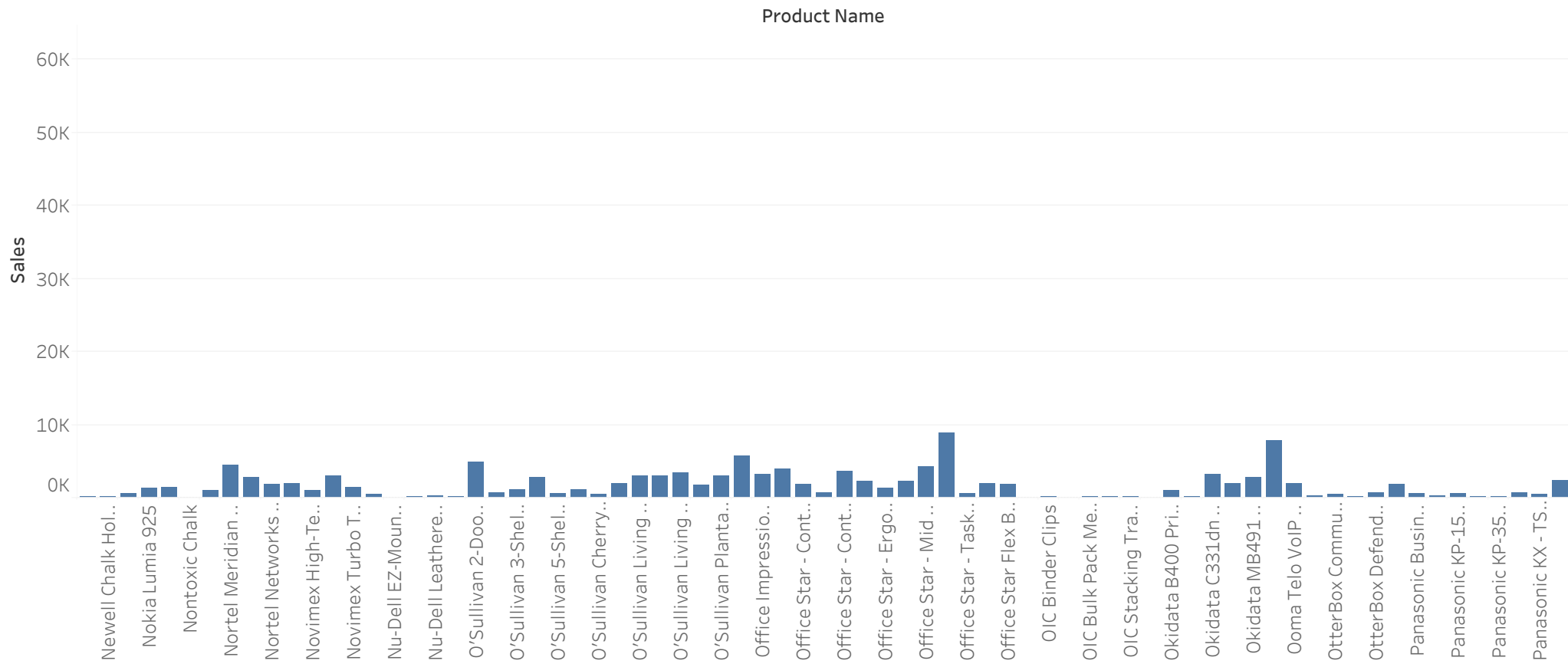


Sheet 13



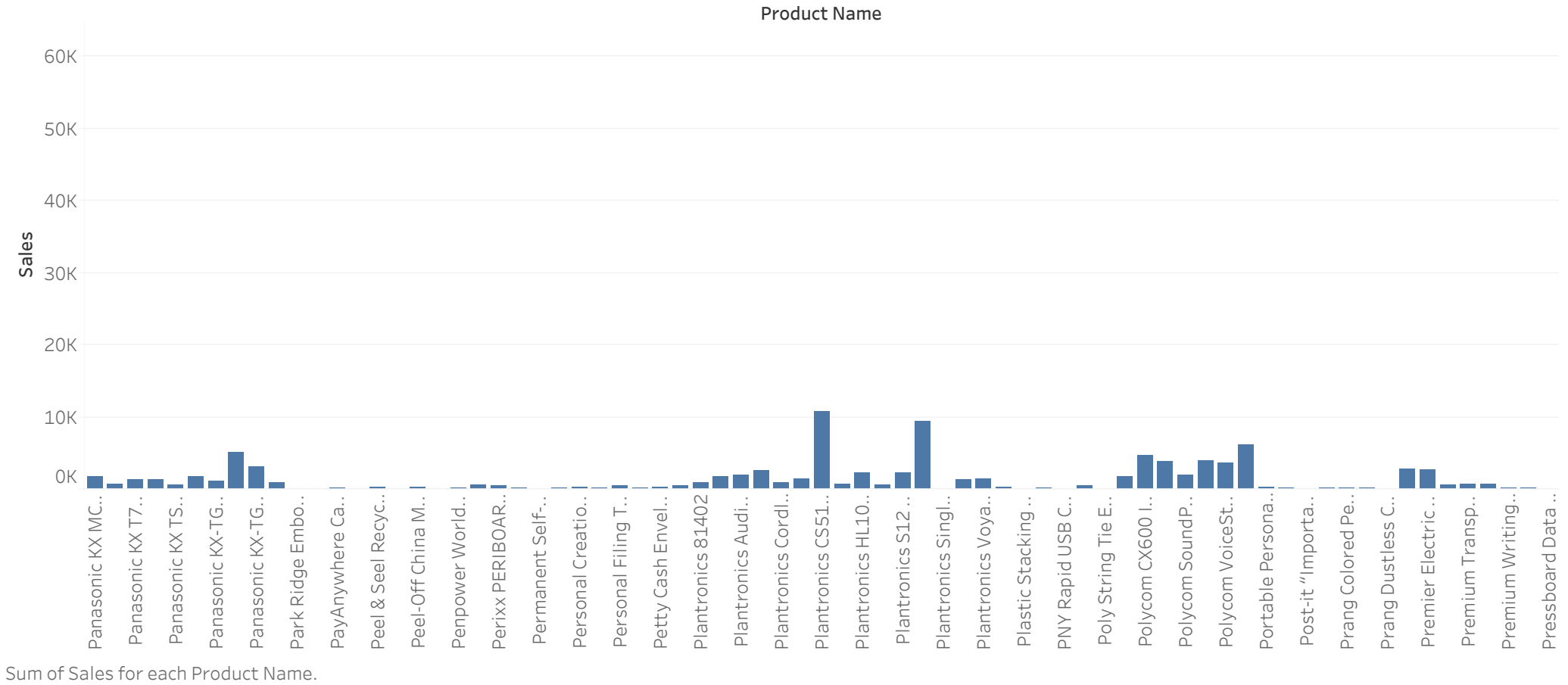
Sum of Sales for each Product Name.

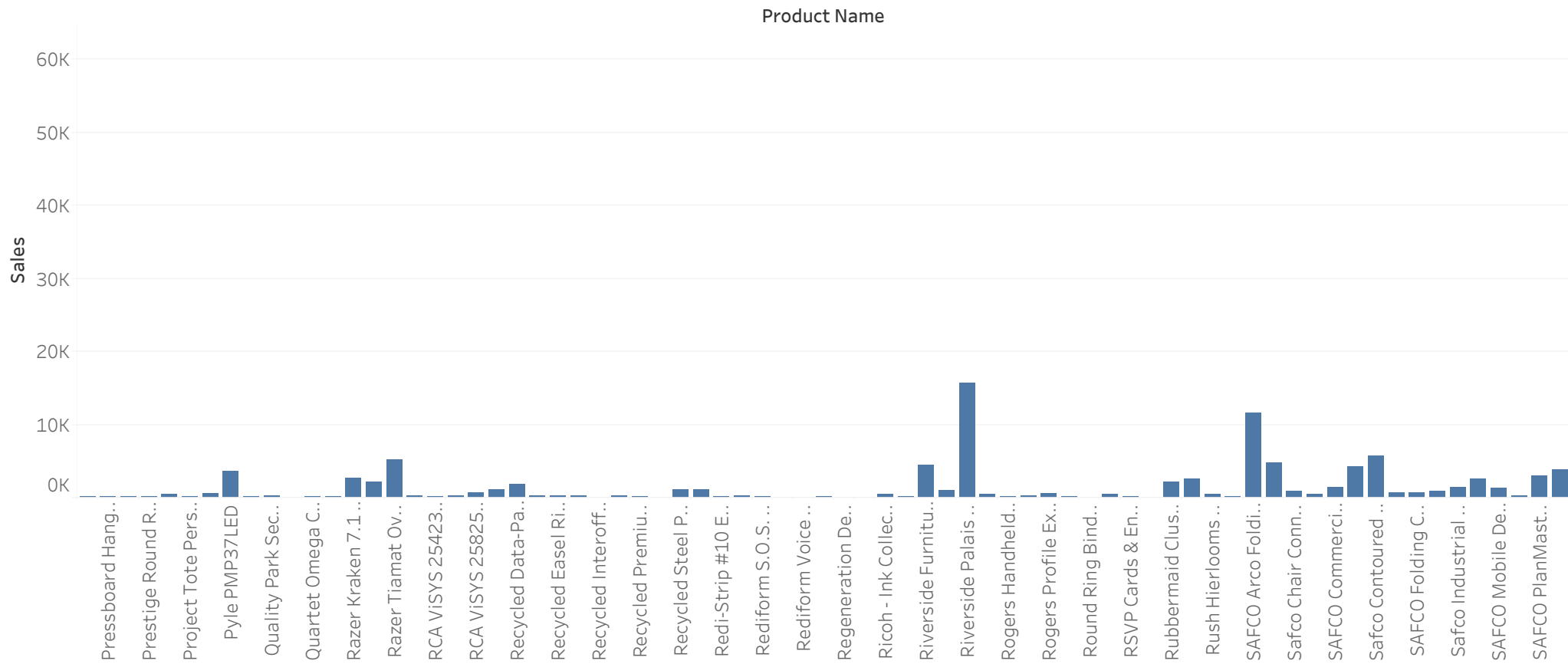
Sheet 13



Sum of Sales for each Product Name.

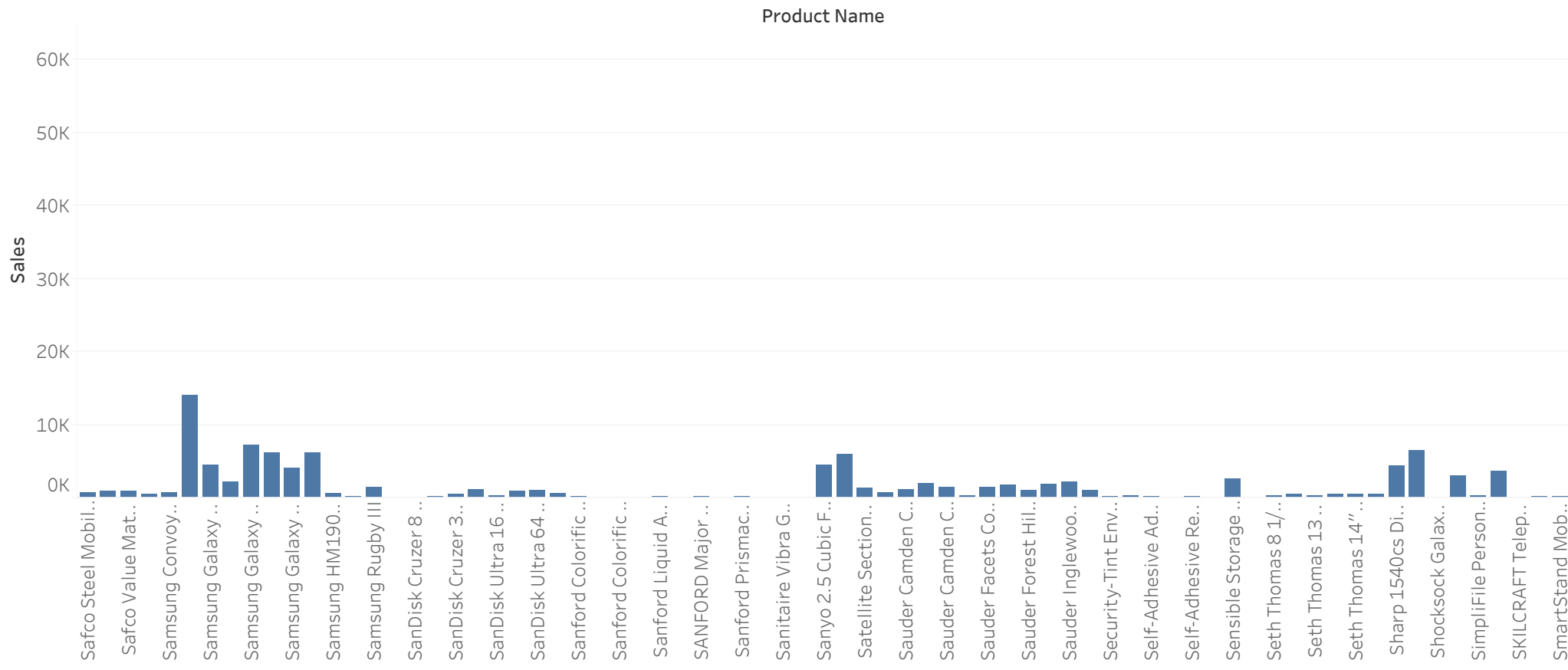
Sheet 13





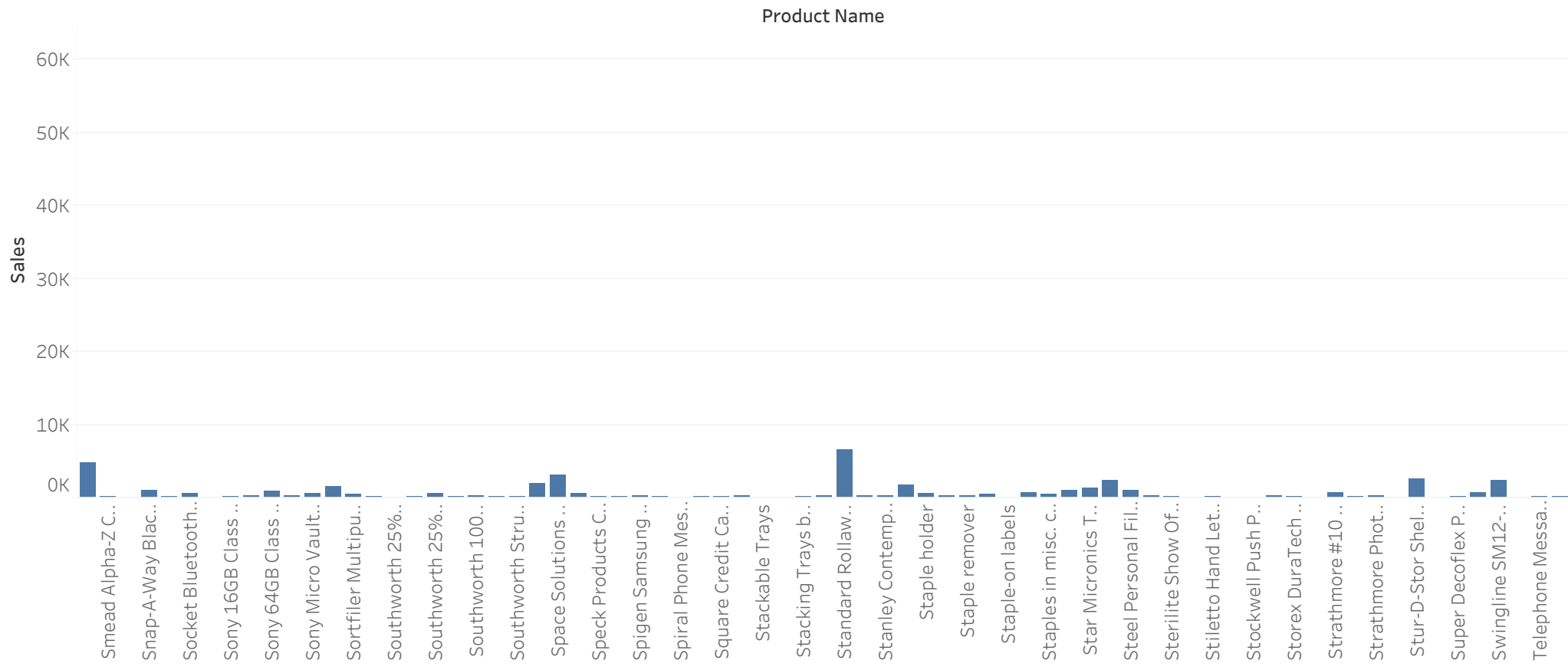
Sum of Sales for each Product Name.

Sheet 13



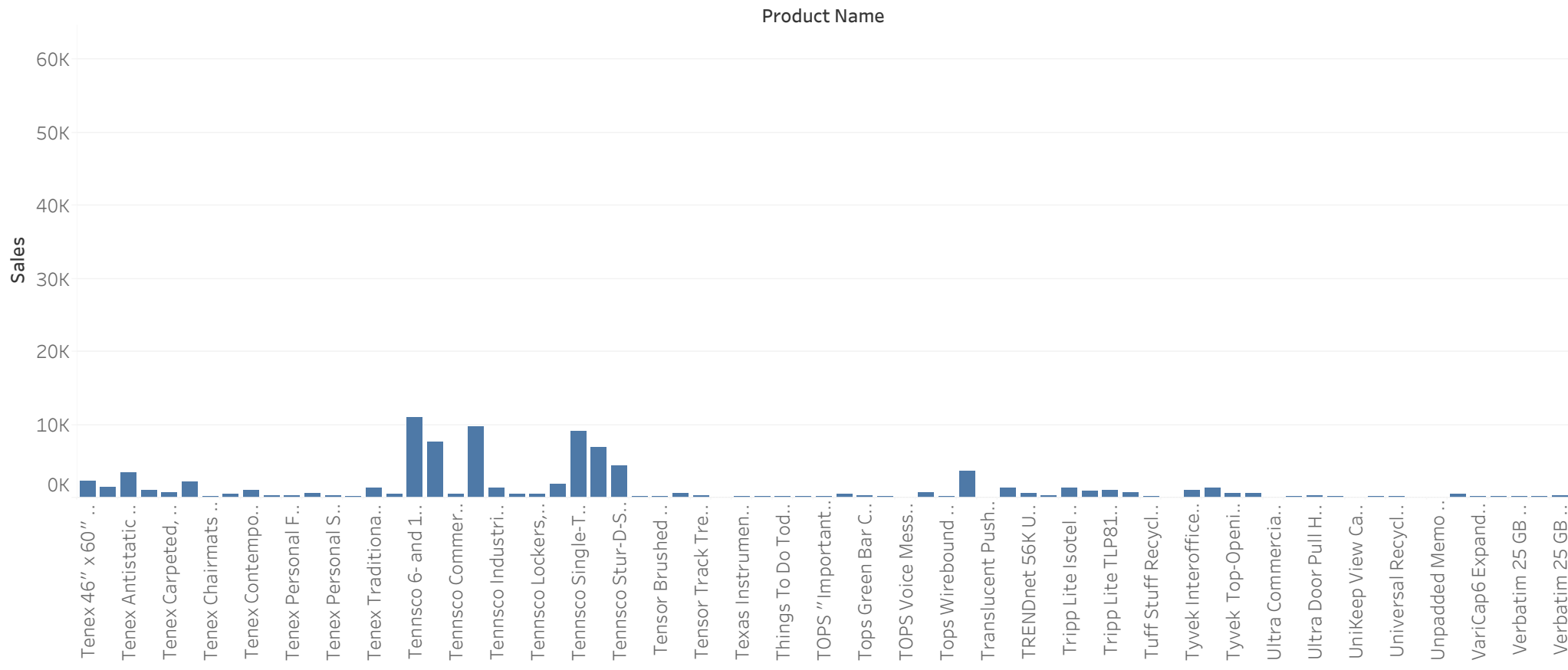
Sum of Sales for each Product Name.

Sheet 13

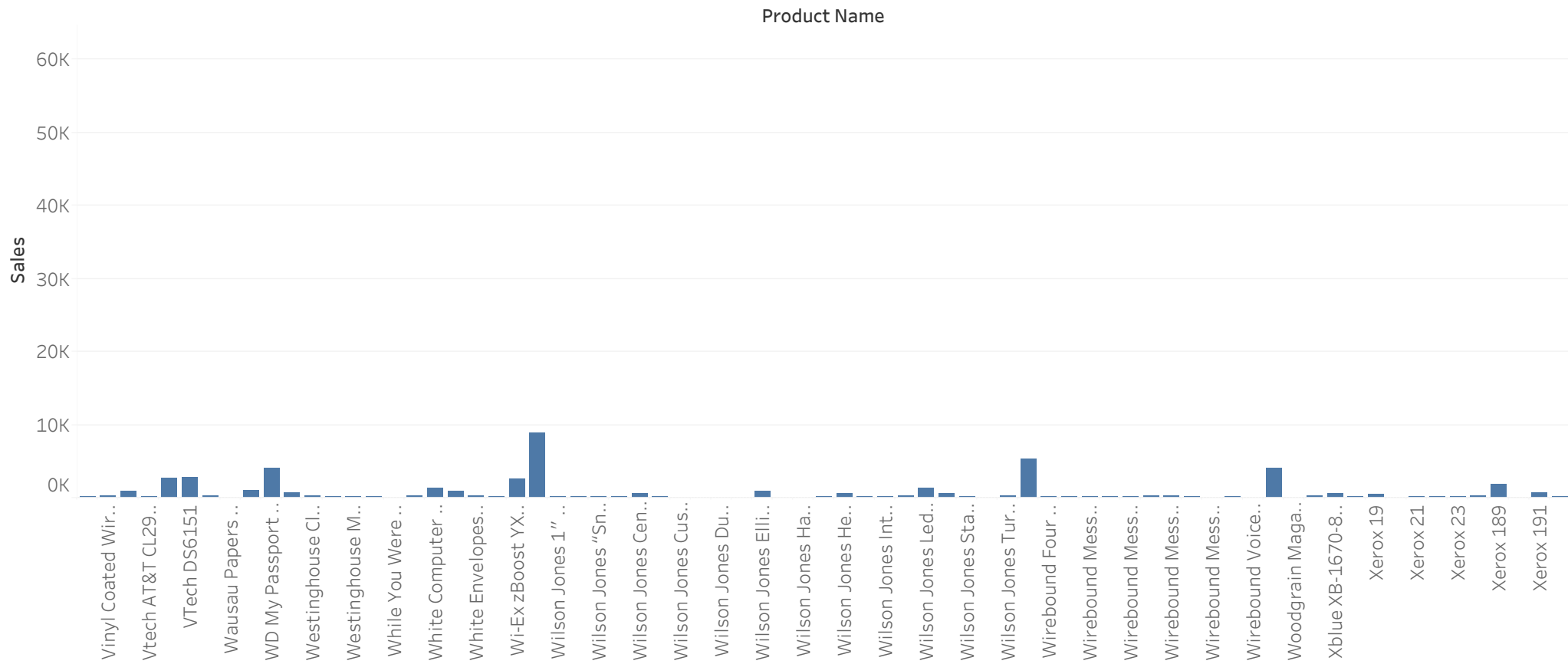


Sum of Sales for each Product Name.

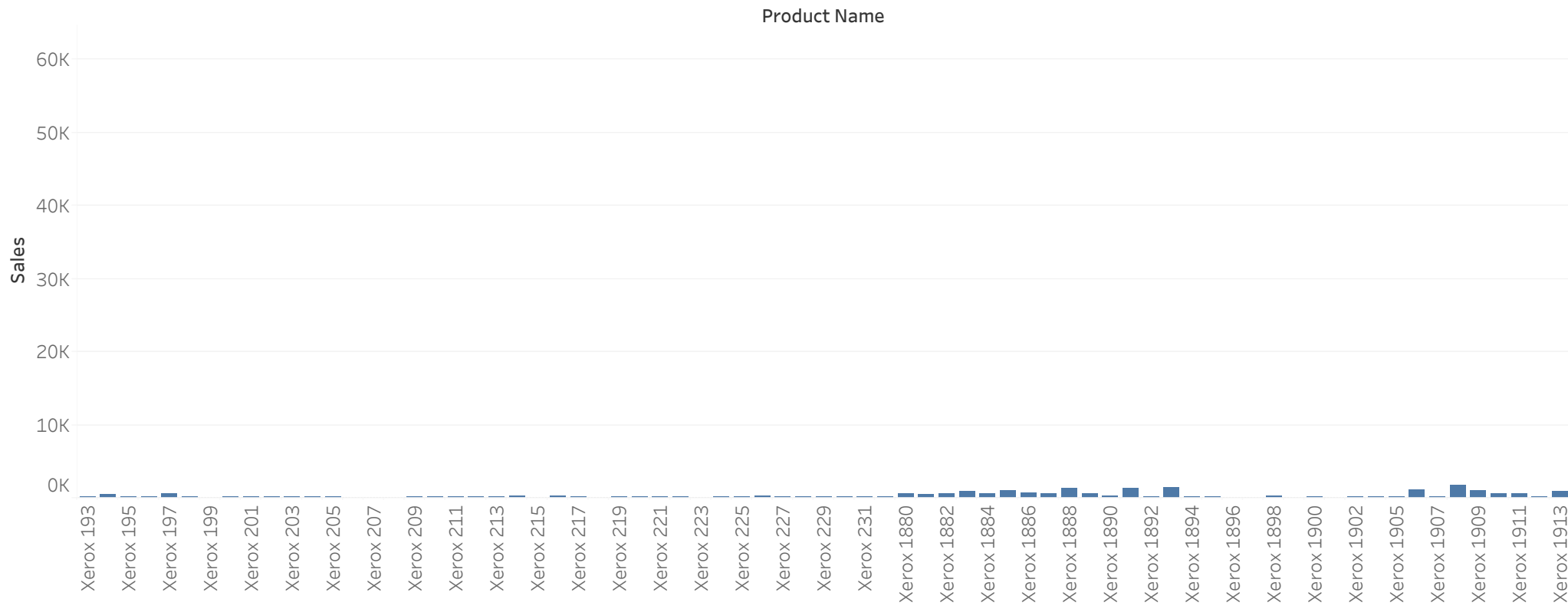
Sheet 13



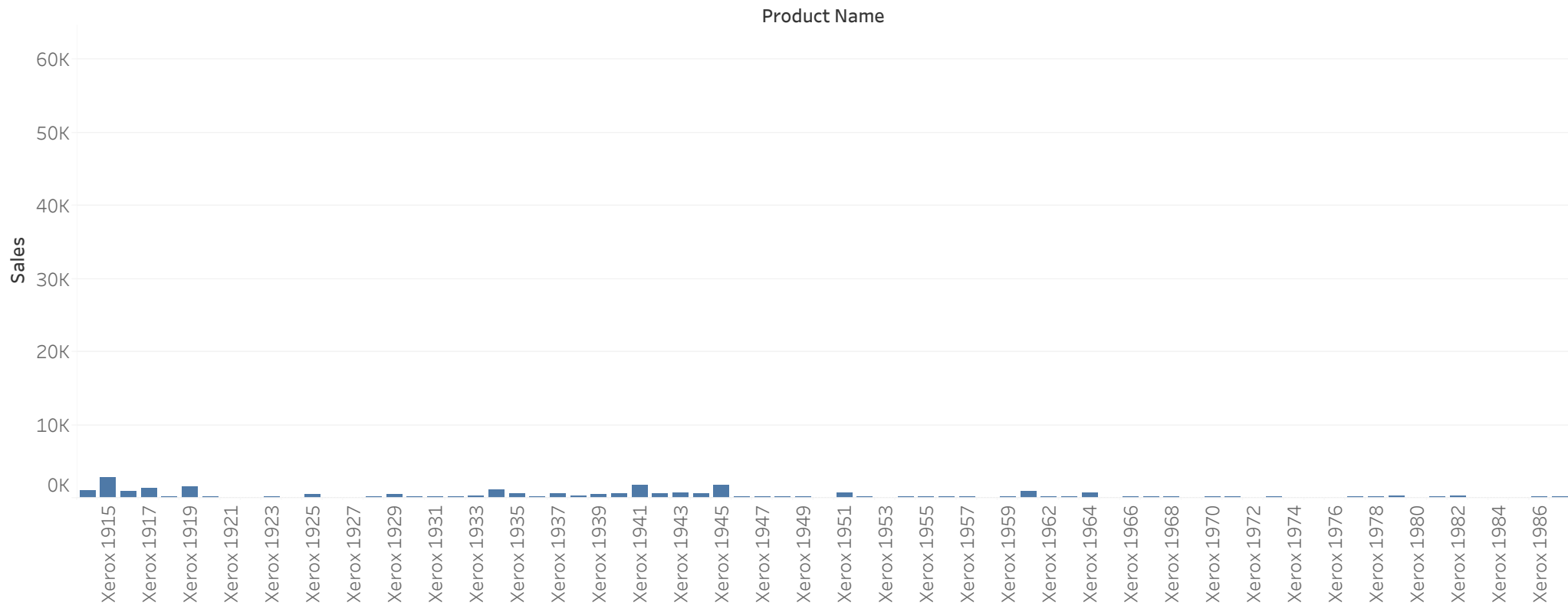
Sheet 13



Sum of Sales for each Product Name.

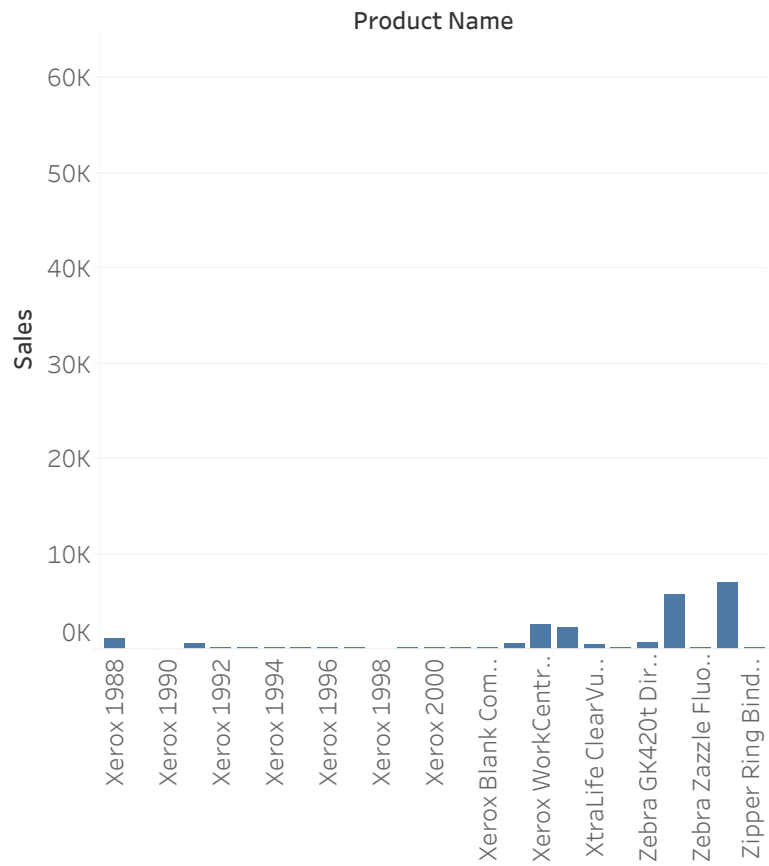


Sum of Sales for each Product Name.



Sum of Sales for each Product Name.

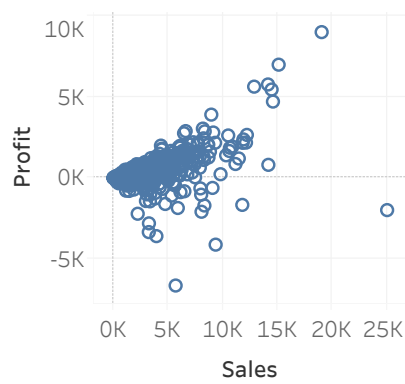
Sheet 13



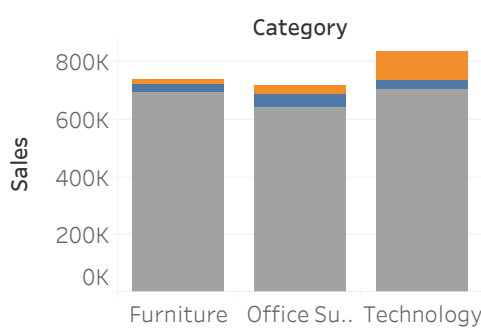
Sum of Sales for each Product Name.

Sales Dashboard

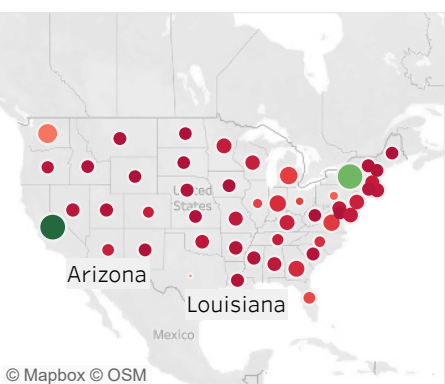
sales by profit



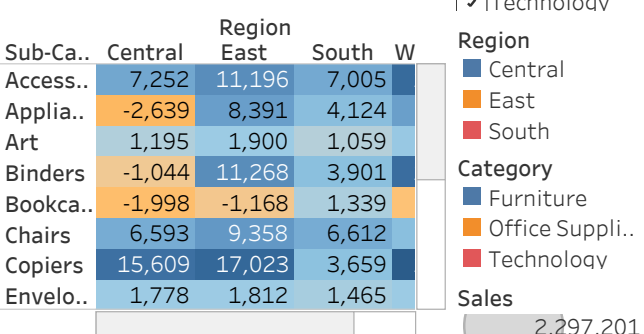
category by sales with high,low



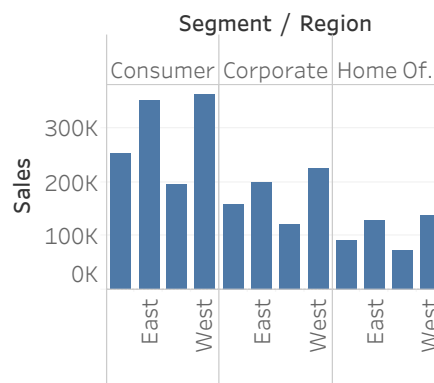
sales by cities



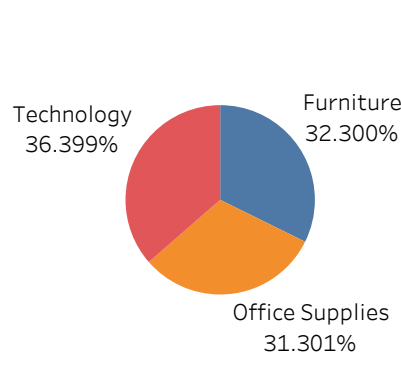
Region with sub category



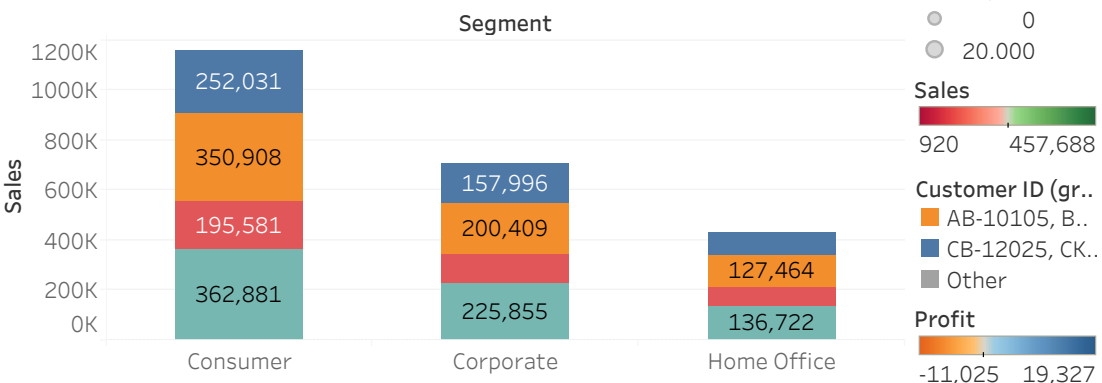
Region,segment by sales



Sales by Category

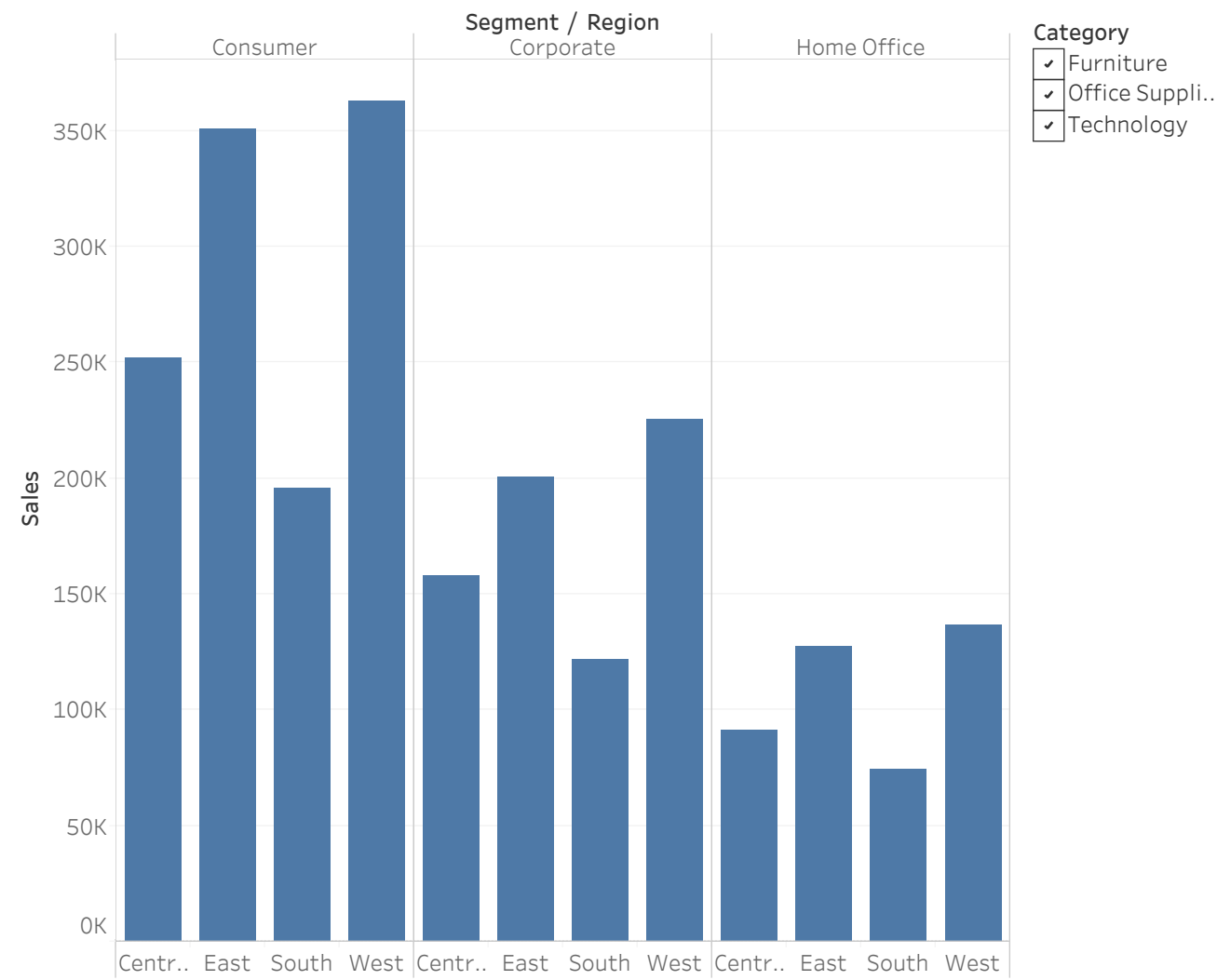


segment by sales by highlighting



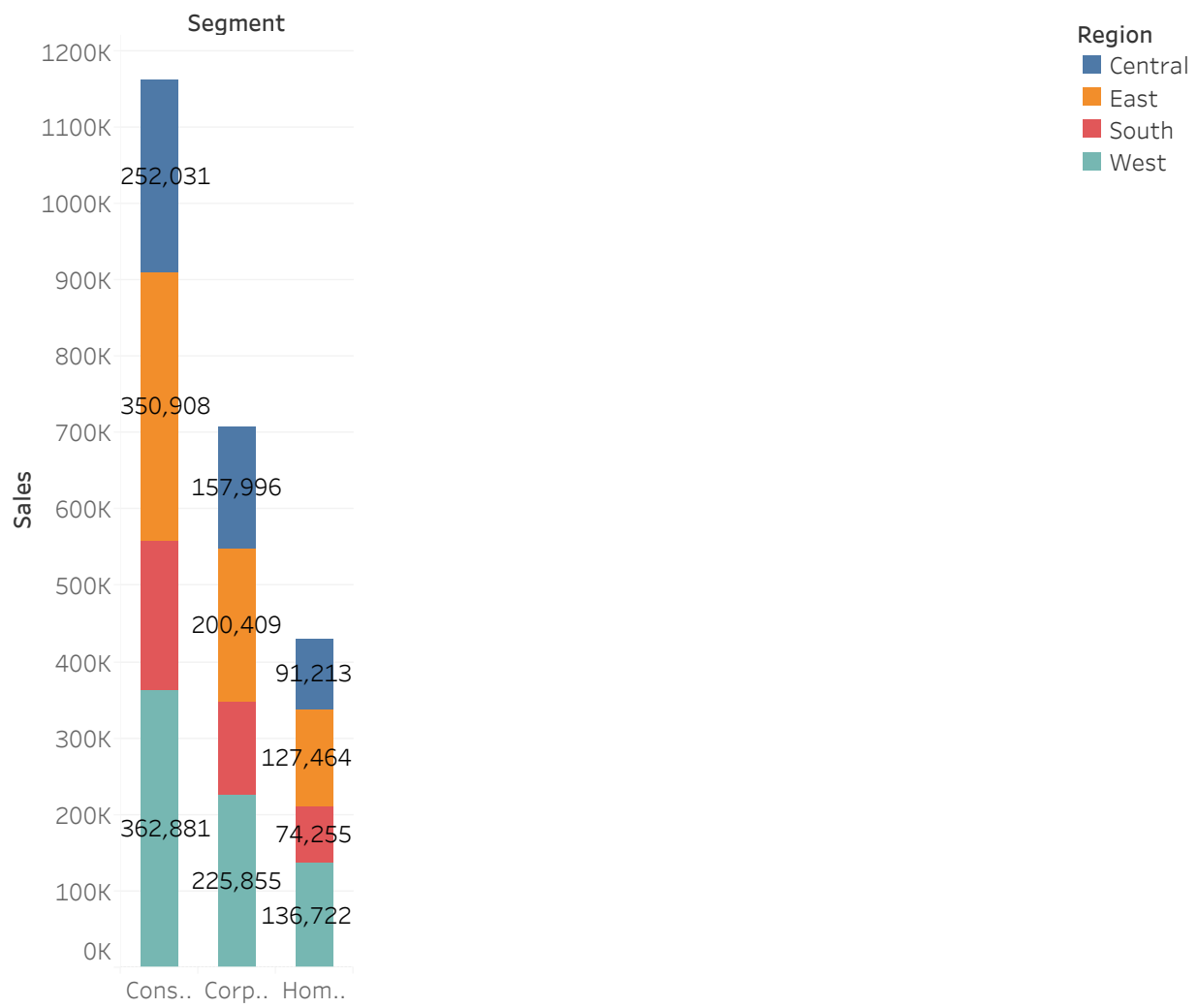
Story 1

1	2	3	4
---	---	---	---

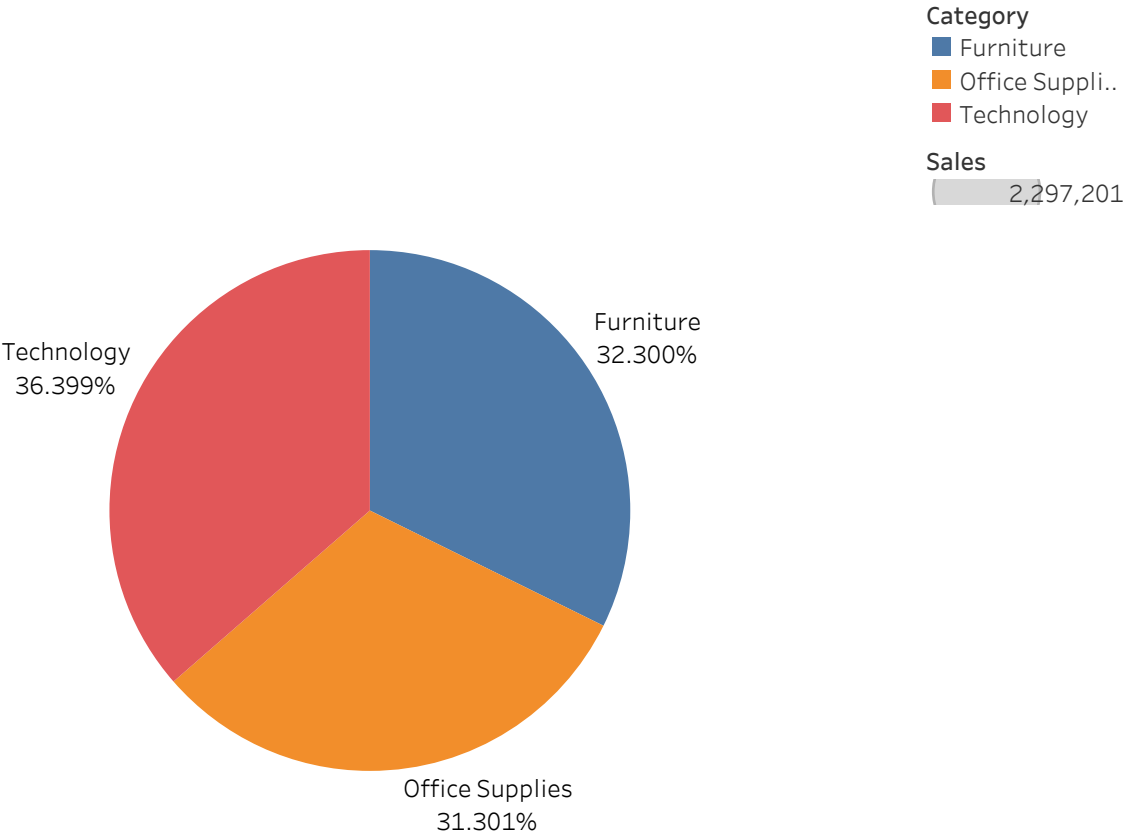


Story 1


1	2	3	4
---	---	---	---



Story 1



Story 1



Sales Dashboard

