

Credit Card Transaction Report

Revenue

56.5M

Amount

45.5M

Interaset

8.0M

Count

667.2K

Card_Category	Sum of Revenue	Sum of Interest_Earned	Sum of Total_Trans_Amt
Blue	47188612	66,14,172.62	37840749
Gold	2533682	3,84,755.16	2091362
Platinum	1135608	1,61,629.05	953314
Silver	5659109	8,21,922.98	4647596
Total	56517011	79,82,479.81	45533021

Q4

Q3

Q2

Q1

F

M

Week_Start_Date

All

Gold

Silver

Blue

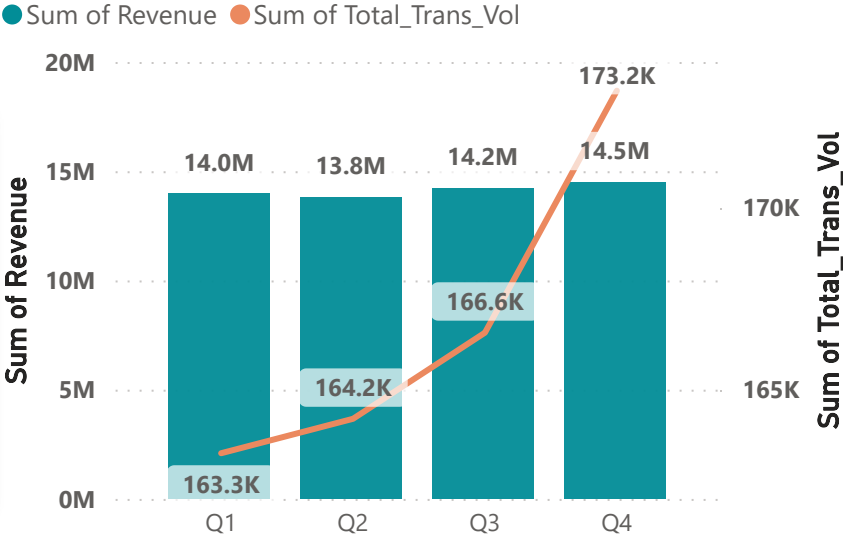
Plati...

Low

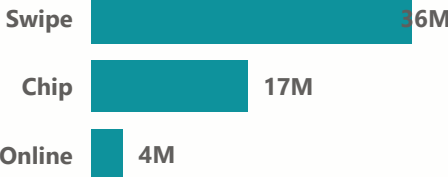
Medium

high

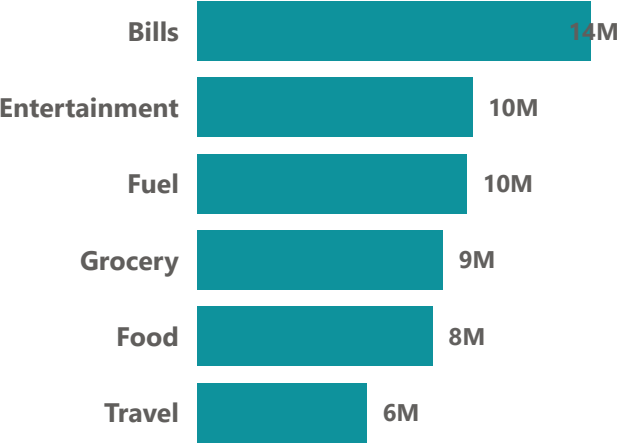
QTR Revenue and total trans count



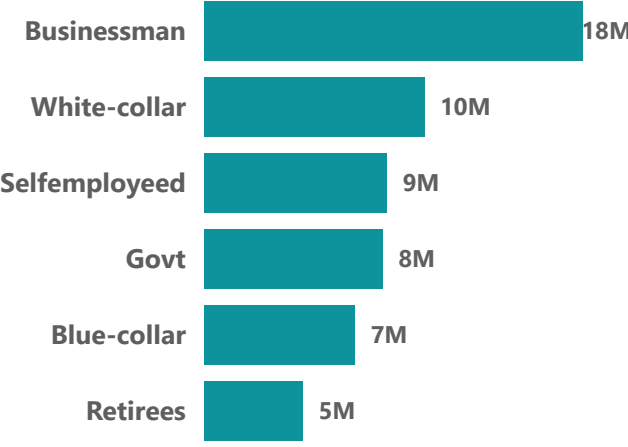
Revenue by Use Chip



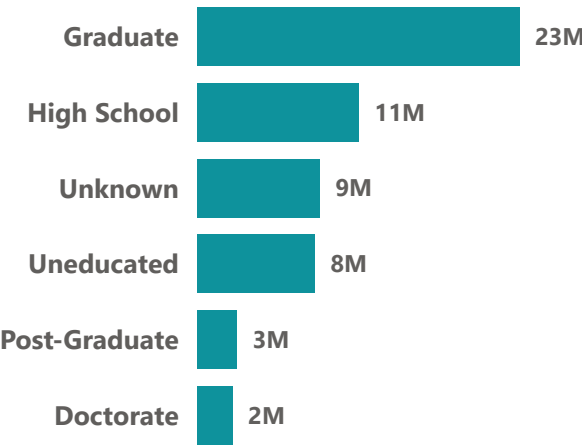
Sum of Revenue by exp type



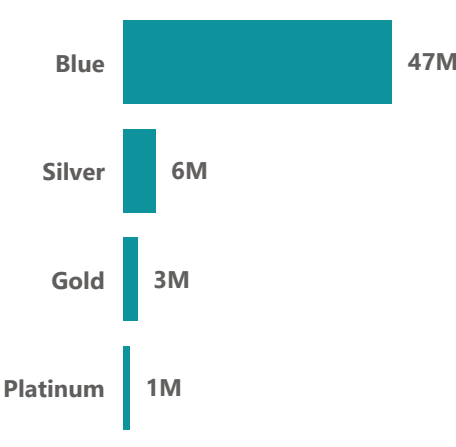
Revenue by Customer_Job



Revenue by Education_Level



Revenue by Card_Category



Credit Card Customer Report

Revenue
56.5M

Interest
8.0M

Income
588M

CSS
3.19

Week_Start_Date

All

F

M

Q4

Q3

Q2

Q1

Swipe

Online

Chip

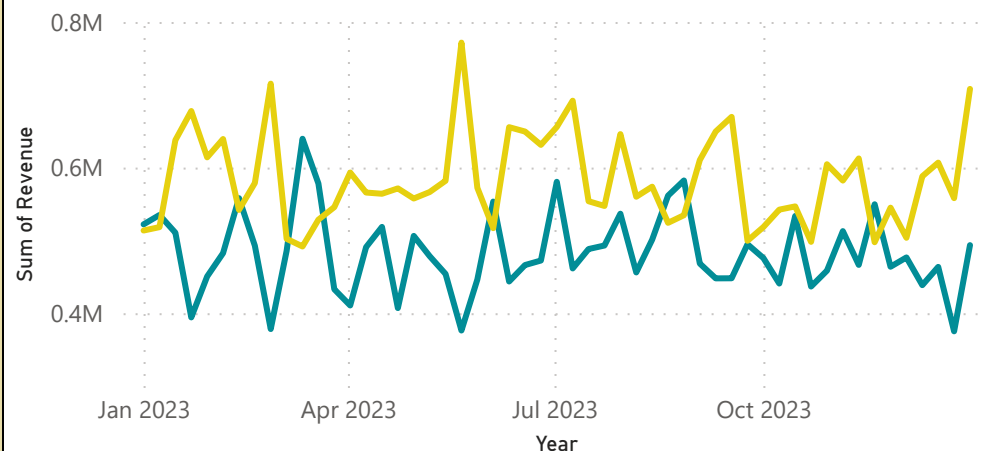
Gold

Silver

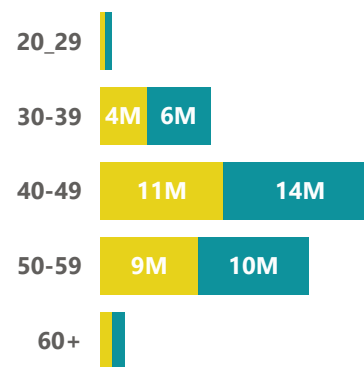
Blue

Platinum

Revenue by Week

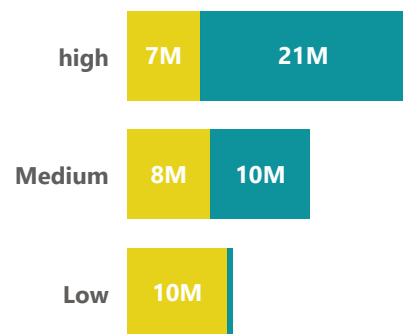


Revenue by Age Group

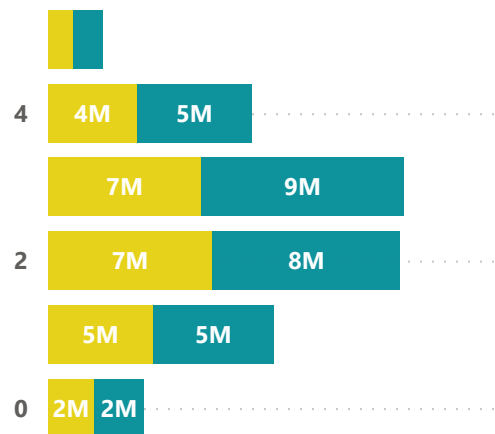


Customer_Job	Sum of Income	Sum of Revenue	Sum of Interest_Earned
Blue-collar	73516911	7040606	9,67,751.42
Businessman	190350431	17697472	25,84,604.01
Govt	90834727	8335534	11,82,230.84
Retirees	49619308	4617448	6,41,692.22
Selfemployed	77659931	8542826	11,41,510.40
White-collar	105618475	10283124	14,64,690.92
Total	587599783	56517011	79,82,479.81

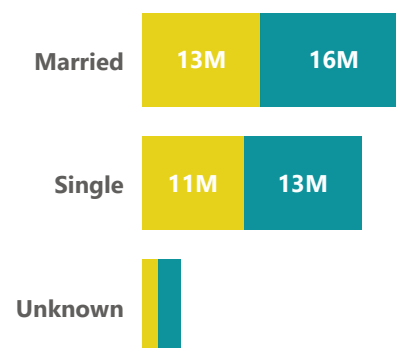
Revenue by Income Group



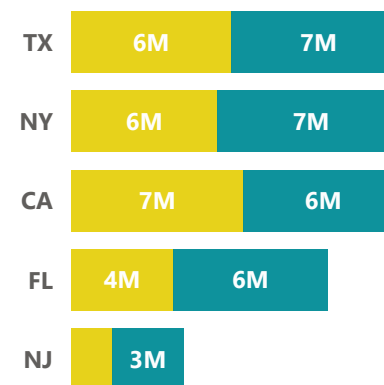
Revenue by Dependent



Revenue by Marital status



Top 5 state



Revenue by Dependent

