

Coffee Sales Analysis

Current Month Sales
\$1,18,941

▲ +20.34% | +23.1k vs LM


Current Month Orders
25,335

▲ +19.34% | +4.1k vs LM

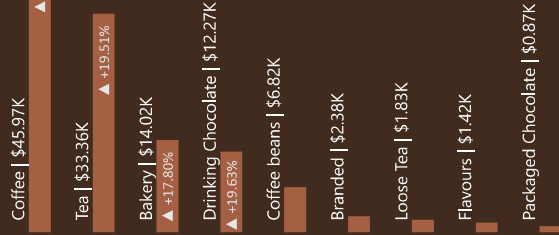
CM Quantity Sold
36,469

▲ +19.94% | +6.1k vs LM

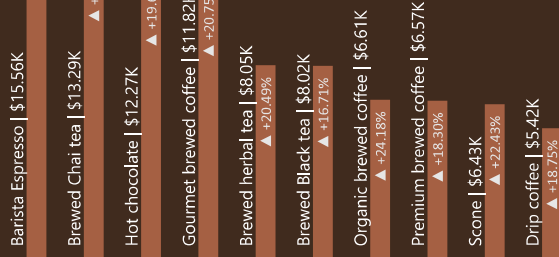
Sales Trend over period



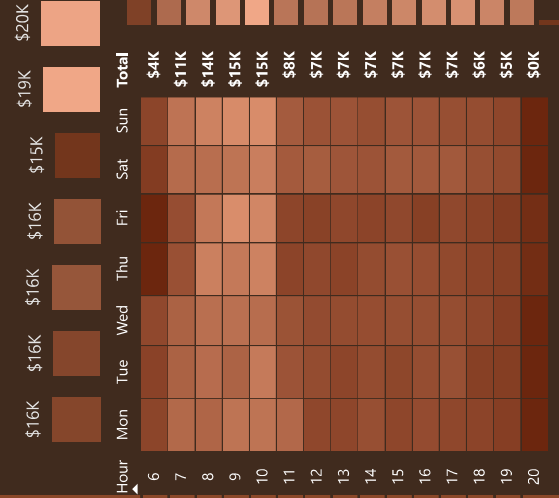
Sales By Product Category



Top 10 Products



Sales By Days and Hours



Month

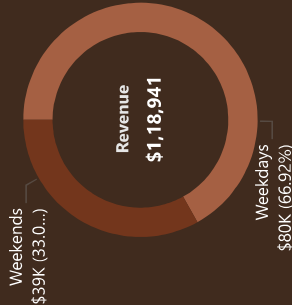
Apr 2023

Apr 2023

Mon	Tue	Wed	Thu	Fri	Sat	Sun
3	4	5	6	7	8	9
10	11	12	13	14	15	16
17	18	19	20	21	22	23
24	25	26	27	28	29	30

Hover on this visual to see the details

Sales by Weekdays/Weekends



Sales By Store Location

