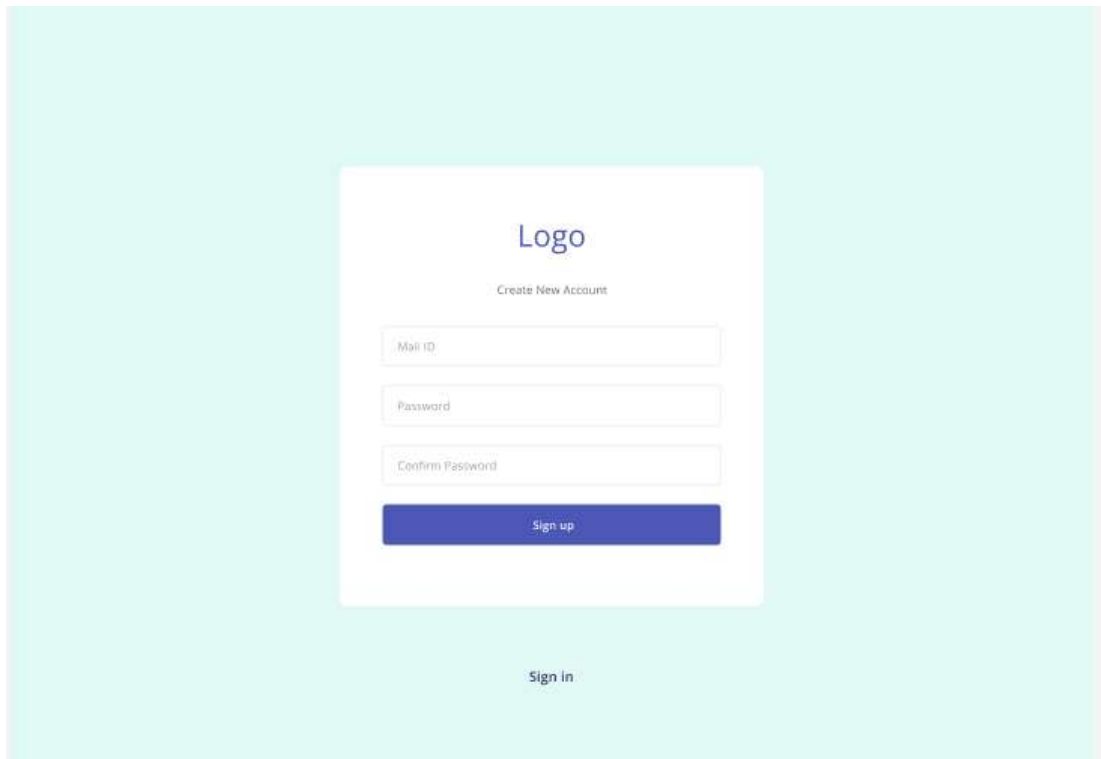


SIGN UP PAGE:

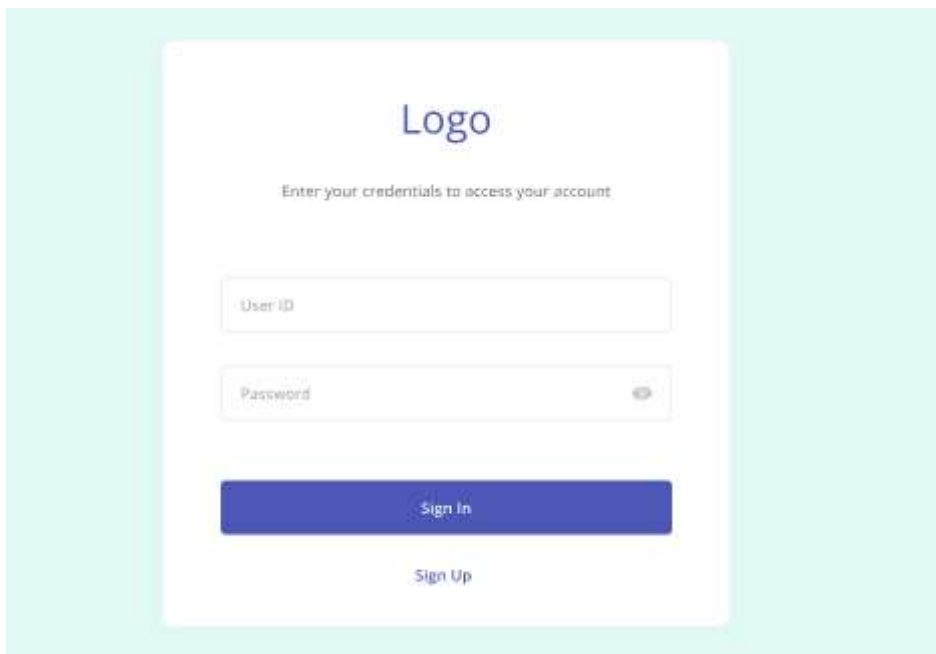
Note: Create a field for Name also, to display the user's name



A mockup of a sign-up page. It features a light blue background. In the center is a white card with rounded corners. At the top of the card is the word "Logo" in a blue serif font. Below it is the text "Create New Account" in a small, gray sans-serif font. There are three input fields stacked vertically: "Mail ID", "Password", and "Confirm Password", all in a light gray sans-serif font. Below these fields is a solid blue button with the text "Sign up" in white. At the bottom of the card, centered, is the text "Sign in" in a small, gray sans-serif font.

MODEL:

User - MAIL, password, Name

























A mockup of a sign-in page. It features a light blue background. In the center is a white card with rounded corners. At the top of the card is the word "Logo" in a blue serif font. Below it is the text "Enter your credentials to access your account" in a small, gray sans-serif font. There are two input fields stacked vertically: "User ID" and "Password", both in a light gray sans-serif font. The "Password" field has a small eye icon on its right side. Below these fields is a solid blue button with the text "Sign In" in white. At the bottom of the card, centered, is the text "Sign Up" in a small, gray sans-serif font.

3. Listings page;

Model Name : **Listings:(Fields)**

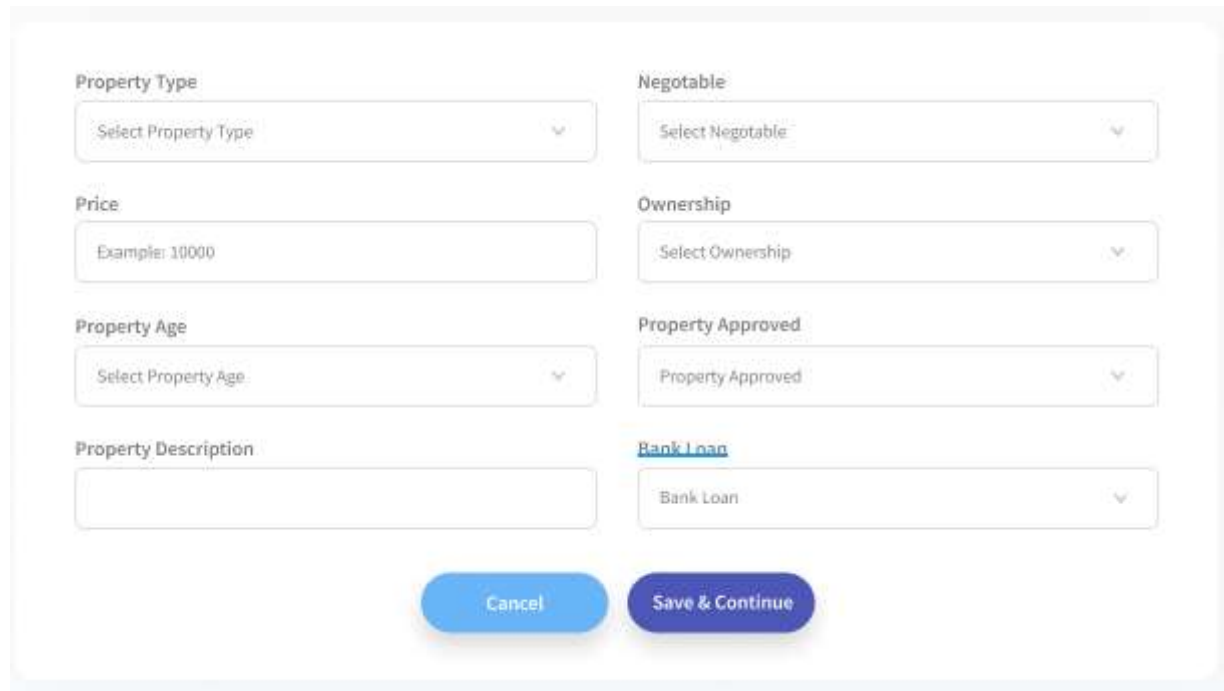
1. **PPD ID**
2. **IMAGE** : (Get it from location info image upload icon)
3. **PROPERTY** : (Basci_info:property_type filed)
4. **CONTACT**: (gET IS FROM LOCATION INFO)
5. **AREA** : (Get it from: property details filed = total_area)
6. **VIEWS** : Random
7. **STATUS** : **Sold/Unsold**
8. **DAYS LEFT** : Random(range 0- 30)
9. **(action)/(edit)**

PPD ID	Image	Property	Contact	Area	Views	Status	Days Left	Action
PPD1125		Plot	97852 52525	1200	02	Sold	00	 
PPD1202		House	97852 52525	2500	02	Unsold	35	 
PPD1235		House	97852 52525	1800	05	Unsold	12	 
PPD1278		House	97852 52525	800	03	Unsold	23	 
PPD1311		Flat	97852 52525	2000	10	Sold	00	 
PPD1323		House	97852 52525	1250	02	Unsold	02	 
PPD1278		House	97852 52525	800	03	Unsold	23	 
PPD1311		Flat	97852 52525	2000	10	Sold	00	 
PPD1323		House	97852 52525	1250	02	Unsold	02	 

4.

MODEL: BASIC_INFO

1. **FIELDS: PROPERTY TYPE** (Plot, house, Flat)
2. **NEGOTIABLE** (yes/no)
3. **PRICE** : Number
4. **OWNERSHIP** : string (owned)
5. **PROPERTY AGE**: Number()
6. **PROPERTY APPROVED**: String (yes / no)
7. **PROEPTY DESCRIPTON** : String
8. **BANK LOAN** : String (yes/No)



A screenshot of a web form titled "Property Details". The form is organized into two columns. The left column contains fields for "Property Type" (a dropdown menu with "Select Property Type"), "Price" (a text input with "Example: 10000"), "Property Age" (a dropdown menu with "Select Property Age"), and "Property Description" (a text input). The right column contains fields for "Negotiable" (a dropdown menu with "Select Negotiable"), "Ownership" (a dropdown menu with "Select Ownership"), "Property Approved" (a dropdown menu with "Property Approved"), and "Bank Loan" (a dropdown menu with "Bank Loan"). At the bottom of the form, there are two buttons: "Cancel" and "Save & Continue".

Property Type	Negotiable
Price	Ownership
Property Age	Property Approved
Property Description	Bank Loan

Cancel Save & Continue


5.Model: Property Details:

1. Length :Number
2. Breadth:Number
3. Total Area:Number
4. Area Unit: NUmber - show it on listings page
5. Number of bhk : Number
6. No. of Floors: Number
7. Attached: String
8. Western Toilet ;String (yes/no)
9. Furnished: string(Yes/No)
10. Car parking: string(Yes/No)
11. Lift: string(Yes/No)
12. Electricity: string(Yes/No)
13. Facing: String

Length <input type="text" value="Example: 1000"/>	Breath <input type="text" value="Example: 1000"/>
Total Area <input type="text" value="Example: 7500"/>	Area Unit <input type="text" value="Area Unit"/>
No of BHK <input type="text" value="Select No of BHK"/>	No of Floor <input type="text" value="Select No of Floor"/>
Attached <input type="text" value="Select Attached"/>	Western Toilet <input type="text" value="Select Western Toilet"/>
Furnished <input type="text" value="Select Furnished"/>	Car Parking <input type="text" value="Select Car Parking"/>
Lift <input type="text" value="Select Lift"/>	Electricity <input type="text" value="Example: 3 phase"/>
Facing <input type="text" value="Select Facing"/>	
<div> <div>Previous</div> <div>Save & Continue</div> </div>	

6. Model : General_info

1. Name: String
2. Mobile: Number
3. Posted By: String
4. Sale Type: ()
5. Featured Package:
6. PPD Package:

Name <input type="text" value="Owner"/>	Mobile <input type="text" value="Enter Mobile Number"/>
Posted by <input type="text" value="Posted By"/>	Sale Type <input type="text" value="Please Select"/>
Featured Package <input type="text" value="Please Select"/>	PPD Package <input type="text" value="Please Select"/>
<div> <div>  Add Photo </div> </div>	
<div> <div>Previous</div> <div>Save & Continue</div> </div>	

7.

Model : Location_info

1. Email: string
2. City:string
3. Area:string
4. Pin code:Number
5. Address:string
6. Land Mark:string
7. Latitude:string (Get from google)
8. Longitude: string (Get from google)

ADD NEW PROPERTY

1 Basic Info

2 Property Detail

3 General Info

4 Location Info

Email

Email

City

Select City

Area

Select Area

Pincode

Select Pincode

Address

Address

Landmark

Landmark

Latitude

Latitude

Longitude

Longitude

Previous

Add Property