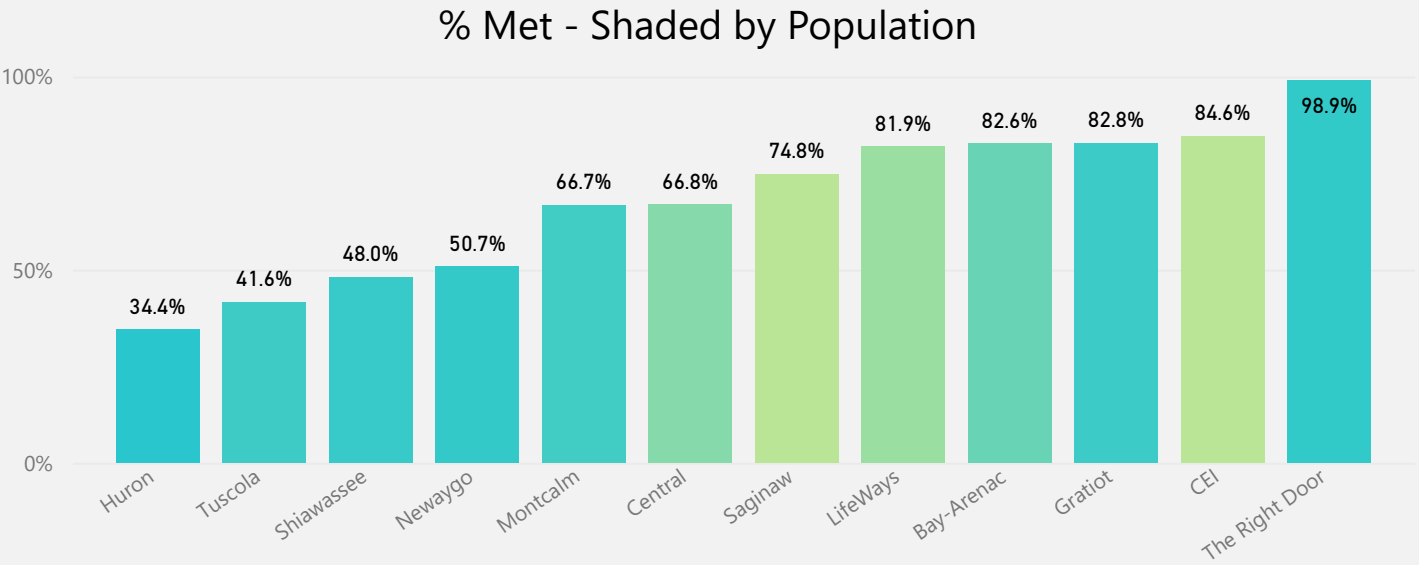
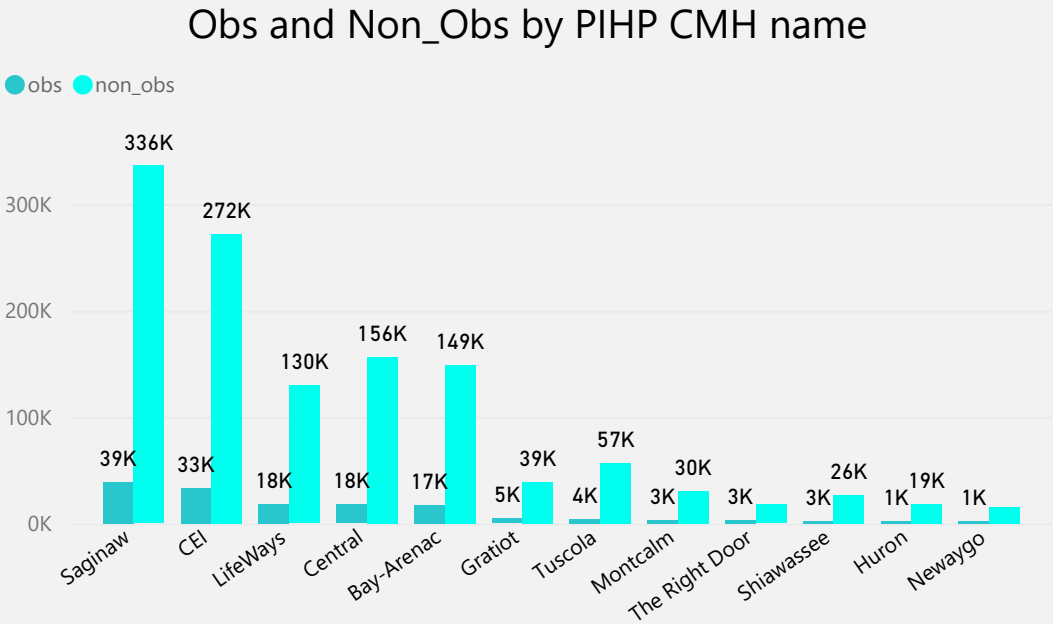
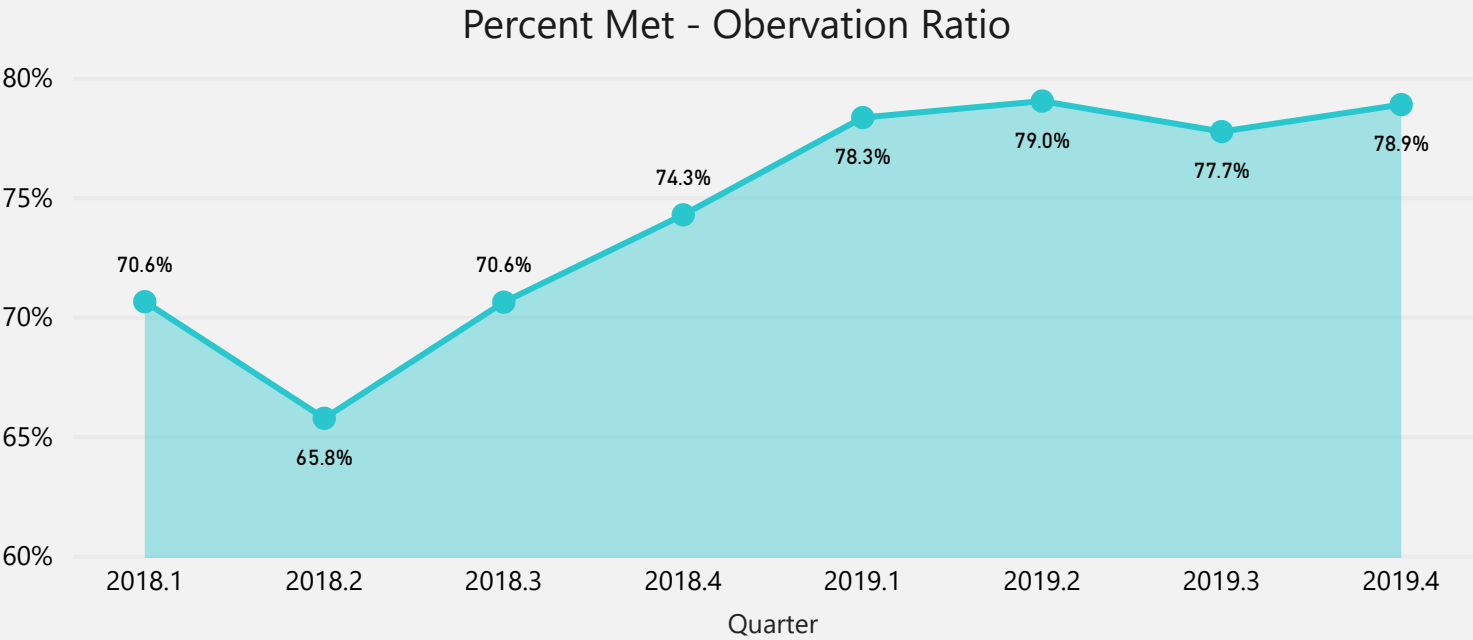


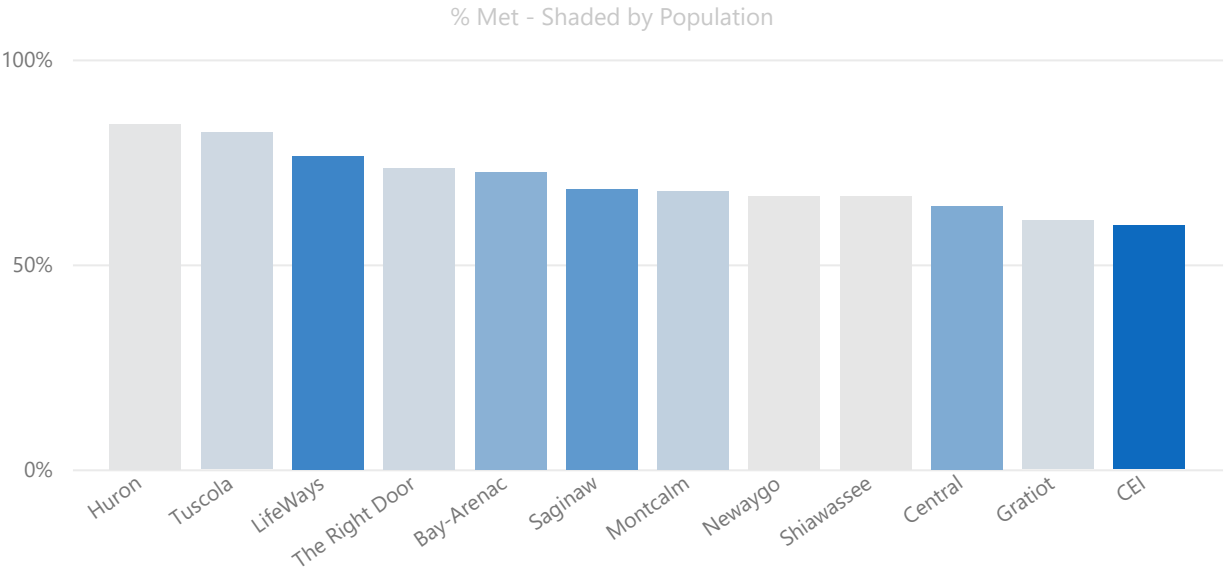
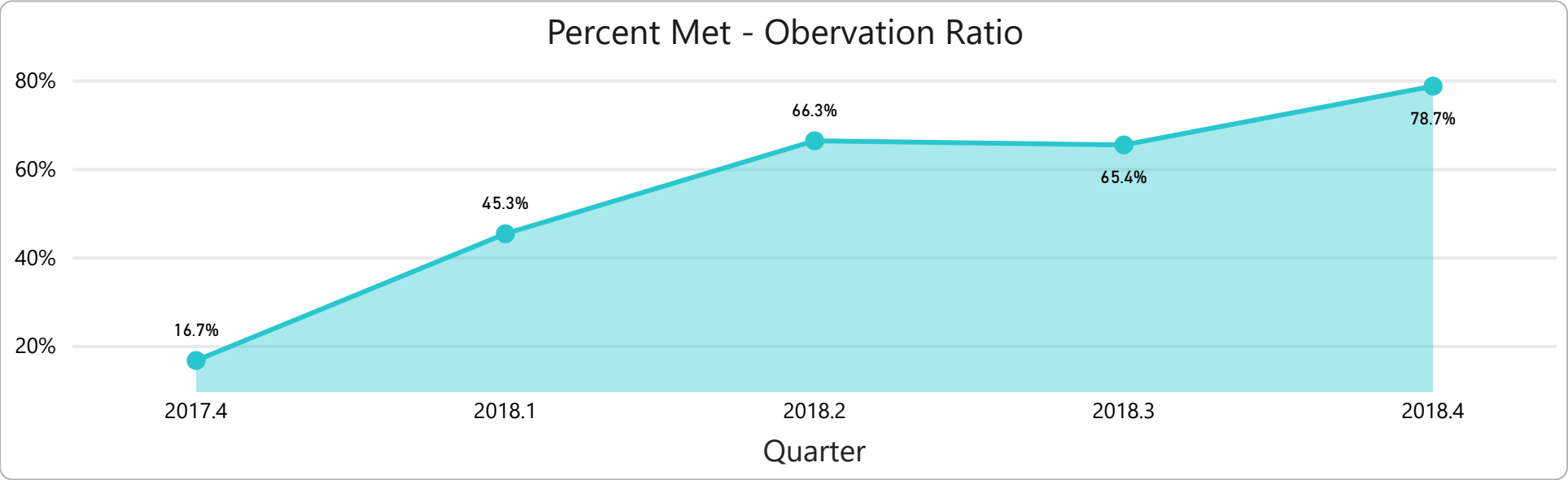
ABA_providers	Average of comply	Count of Svc Weeks	Count of id
Sara Dodson	90.0%	10	1
MSU ELI	90.0%	10	1
Comprehensive Behavioral Interv...	90.0%	10	1
1099005343	90.0%	10	1
ELI-MSU	80.4%	46	2
Katherine Lalonde	80.4%	46	2
Comprehensive Behavioral Interv...	80.4%	46	2
1149817899	87.0%	23	1
1149815070	73.9%	23	1
Wedgewood Christian Services	75.0%	4	1
Total	75.0%	73750	1430



Provider Information				
ABA_providers	Avg. Obs Ratio	Obs.	Non Obs.	Comply Flag
Centria Health Care	12.2%	40005	351162	872.00
Residential Options Inc	12.8%	13468	110107	334.00
ABA Pathways	10.3%	9712	91494	166.00
Gateway Pediatric Therapy	13.7%	8912	68372	279.00
Spectrum Autism Center	11.9%	6050	56028	74.00
Thumb Area Psychological Services	5.9%	2857	47372	36.00
Autism Center of MI	15.6%	6267	43639	189.00
Mercy Plus	11.7%	4945	43516	90.00
Autism Plus	11.7%	4186	38177	99.00
Michigan State University-Early Learning Institute	10.2%	3457	33267	44.00
Central Michigan University	15.7%	3703	33023	144.00
Comprehensive Speech and Therapy	21.0%	6628	32603	193.00
Encompass Therapy Center	11.3%	3459	29910	36.00
Game Changers Pediatric Therapy	12.0%	3360	28281	78.00
Total	13.2%	146981	1245835	3,406.00

799

of Beneficiaries



ABA_providers	Comply %	# of Review Periods	# of beneficiaries	Nbr. of Services
Centria Health Care	68.0%	469	299	1694
Linna Windhurst	57.1%	28	12	60
Melissa Cote	74.1%	27	21	147
Anne Ross	57.9%	19	12	38
Nadia Borboni	84.2%	19	14	124
Sara Richards	84.2%	19	16	74
Kim Carter	68.8%	16	14	56
Linaye Whitehead	80.0%	15	9	49
Tina Mueller	73.3%	15	8	83
Cheri Cramer	50.0%	14	10	42
Mickaela Perez	85.7%	14	11	52
Maureen Wargo	50.0%	12	9	43
Crystal Johnson	72.7%	11	5	43
Jennifer Giron	81.8%	11	9	41
Kristina Bozzer	63.6%	11	10	28
Total	68.0%	1336	799	4883

