


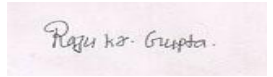


CENTRE FOR RAILWAY INFORMATION SYSTEMS

(An Organisation of the Ministry of Railways, Govt. of India)


IMPORTANT :- Please take the printout in colour format only with clear vision of Photograph

E-ADMIT CARD

| | | | |
|-------------------------|------------------------------|--|---|
| CANDIDATE'S NAME | Raju Kumar Gupta | PLEASE AFFIX/ PASTE (DO NOT STAPLE) RECENT COLOR PHOTOGRAPH AS UPLOADED IN ONLINE APPLICATION AND SIGN ACROSS |  |
| FATHER'S/HUSBAND'S Name | Munni Sah | | |
| Roll No | 0407020463 | | |
| D.O.B | 20-09-1990 | | |
| Post Applied | Junior Software Engineer JSE | | |
| Application Seq No | CRIS153663 | | |
| Category | OBC | | |
| Gender | Male |  | |

NAME & ADDRESS OF TEST CENTRE:

iON Digital Zone iDZ Green Park
FIT Campus, Green Park, Mawana Road, Meerut, Uttar Pradesh, India - 250001

| Test Date & Time | Reporting Time | No entry will be allowed after |
|--|--|---|
| 24th June 2017 and 10:00 AM - 12:00 PM | 08:30 AM | 09:30 AM |
| Certificate: I have verified the photo printed above with the face of the candidate. | |  |
| (Signature of Candidate) [To be done in presence of Invigilator] | (Thumb Impression of Candidate) [To be done in presence of Invigilator] | (Invigilator's Signature) |
| | | (Authorised Signatory) |

IMPORTANT INSTRUCTIONS TO CANDIDATE

Dear Candidate,


Please read the following important instructions for appearing in **Computer Based Test** carefully:


- The candidate must carry printed coloured copy of E-Admit Card** on the day of examination to the allocated Test Centre on the Date and Time mentioned above. **The printed E-Admit Card must be presented for verification along with atleast one ORIGINAL (not photocopy or scanned copy) valid PHOTO IDENTIFICATION CARD, viz. Voter Identification Card, Driving License, PAN Card, Unique ID Card/Passport or Aadhaar Card. THE CANDIDATE SHOULD AFFIX/ PASTE (DO NOT STAPLE) RECENT COLOUR PHOTOGRAPH (AS UPLOADED IN ONLINE APPLICATION) AT SPACE PROVIDED AND SIGN ACROSS.**
No candidate will be allowed to enter at the Test Centre without valid E-Admit Card and Photo Identification Card as mentioned above.
In the case of post marriage or change in the name, the candidate must bring the original matriculation certificate along with original Identification Card. The identity of the candidate will be matched from the proofs to be provided by the candidates.
- The link/URL to the E-Admit Cards is also made available on CRIS website: www.cris.org.in for downloading and printing by candidate. In case your E-Admit Card is without photograph, you are advised to bring two recent passport size photographs to the test centre along with original photo Identification proof for pasting in attendance sheet/admit card by the Invigilator.
- The E-Admit Card is required to be handed over to the room invigilator.
- NO REQUEST FOR CHANGE IN TEST DATE/SESSION/CENTRE/VENUE WILL BE CONSIDERED UNDER ANY CIRCUMSTANCES.


5. The total duration of Test is **2 hours with** 120 objective-type multiple choice questions bilingual (Hindi/English) carrying equal marks on **subject relating to educational qualifications**. Each question shall carry one mark and there will be 1/4th Negative marking for each wrong answer.
Nobody shall be allowed to go outside the classroom during the examination period.
6. Candidates are advised to locate the Test Centre and its accessibility at least a day before the test so that they can reach the test centre on time for the test. CRIS will not be responsible for late coming.
7. Candidates must report to their allotted Test Centre at least one and a half hour before the commencement of test i.e., Reporting Time mentioned in E-Admit Card so that identity verification/registration formalities i.e., Biometric and Frisking can be done prior to allotment of computer nodes for appearing in test. The entry gates of Test Centre will be closed half an hour before commencement of test. **NO LATE COMING ENTRY WILL BE ALLOWED THEREAFTER.**
8. Once the Biometric Attendance Registration and Capturing of Photograph are done at Registration Desk by Test Administrators, the Candidate should not leave the Test Centre Hall/Room till completion of Computer Based Test. **No candidate shall be allowed to leave the Test Centre before the scheduled time for conclusion of Computer Based Test.**
9. The User ID and PASSWORD for the Computer Based Test will be provided to the Candidates 10 minutes before commencement of test at their respective computer terminal by test administrators/invigilators. The candidate will be required to enter Login ID and PASSWORD for appearing in Computer Based Test. Please ensure that candidate particulars appearing on the computer screen are correct after Login.
10. **Candidates should check the particulars i.e., Name, Date of Birth, Photograph, Signature, Category, etc mentioned in E-Admit Card carefully and also eligibility in all respects as per recruitment criteria. In case of any discrepancy, the registered candidates may log grievances, if any, with CRIS Recruitment Help Desk Email: jsejne2017@cris.org.in.**
In case grievance w. r. t. i.e., Name, Date of Birth, Photograph, Signature, Category, etc mentioned in E-Admit Card or any admit card related query is not resolved, then the candidate is advised to personally report at the "Facilitation Counters" on 23/06/2017 listed in CRIS website from 10:00 AM to 12:00 Noon with printouts of Registration Slip, Online Application, copies of certificates, testimonials, photo Identification card, etc. for redressing grievances, if any. The addresses of "Facilitation Counters" and scheduled dates will be hosted at CRIS website for information to applicants.
11. Candidates appearing in the computer based test should, in their own interest, check their eligibility for the post applied as per recruitment advertisement of CRIS and ensure that he/she fulfils all eligibility criteria in all respects as mentioned therein for the post before appearing in Computer Based Test to avoid disappointment at any later stage as his/her candidature is liable to be cancelled if found ineligible for the post at later stages of selection process pending scrutiny of eligibility and verification of testimonials, certificates and documents regarding eligibility.
12. Your candidature for the computer based test is **"PURELY PROVISIONAL"** pending detailed scrutiny of eligibility as per CRIS's Advertisement and recruitment rules of CRIS. In case, it is found at any stage of recruitment/selection process that the candidate do not fulfil the eligibility criteria and information provided by the candidate is found to be false or is not in conformity with the eligibility criteria mentioned in advertisement including Fee, Age, Caste Category, Sub-Category, Educational Qualification, etc the candidature of the applicant/candidate will be rejected at any stage of recruitment/selection process and even after appointment.
13. **The candidate should bring only E-Admit Card, valid Photo Identification Card, 02 recent colour passport size photographs (If Photograph is not printed on E-Admit Card) and Blue Ball Point Pen to Test Centre.**
Frisking will be done at entry gates. Candidates are strictly advised not to bring any electronic devices, viz., mobile/cellular/smart phones, electronic gadgets, pen drives, hard disks, earphones or microphones, electronic watches with computing facilities, electronic or non-electronic communication devices, hand bags, purse, calculator, log tables, pagers, digital diaries, books, note books, etc which are strictly prohibited in test centres. If any candidate found in possession of any of these devices/documents, his/her candidature is liable to be disqualified. Candidates are also advised not to bring any valuable costly items to the test centres as arrangement for safe keeping will not be provided and test centre will not be responsible for safe custody, loss or theft.
14. Anyone found to be disclosing, publishing, reproducing, transmitting, storing or facilitating transmission and storage of test contents in any form or any information therein in whole or part thereof or by any means i.e., verbal or written, electronic or mechanical or taking away the papers supplied in the test centre or found to be in unauthorised possession of test content will be considered as serious misconduct and will be debarred/disqualified from selection process. CRIS will take disciplinary and legal action as per rules and such cases will be reported to police, if necessary.
15. Any query/objection related to any question and its response(s) by the candidates will be addressed only through "ONLINE OBJECTION LINK" which will be provided at CRIS website and will be communicated to all present candidates on their registered Email ID followed by mobile alerts. Thereafter, no representation in this regard will be entertained. Objection/complaint received through any other mode of communication/channel will not be entertained under any circumstances.
16. The candidates should regularly visit CRIS website for latest updates through notification, instruction, circulars related to recruitment/selection process.
17. Please note down your Roll Number and Registration Number for future reference as this E-Admit Card will be collected from you for in the examination hall for record.
18. The admit card does not constitute an offer of employment. No travelling expenses will be admissible for appearing in Computer Based Test.
19. **Important:** The result of this written test will be published on CRIS's Website: www.cris.org.in All candidates are advised to remain in constant touch with CRIS website for further information.
20. **Reservations:** Candidates claiming reservation under reserve class category shall have to submit valid certificate issued by the "competent Authority" on prescribed formats of Government of India. Further, **OBC candidates are required to submit caste certificate of current financial year certifying 'non creamy layer' status** applicable for service under Government of India, failing which they will not be given benefits under OBC category.


COMPUTER BASED TEST INSTRUCTIONS


1. Total duration of examination is 2 hours.
2. The clock will be set at the server. The countdown timer in the top right corner of screen will display the remaining time available for you to complete the examination. When the timer reaches zero, the examination will end by itself. You will not be required to end or submit your examination.
3. The Question Palette displayed on the right side of screen will show the status of each question using one of the following symbols:


 You have not visited the question yet.

 You have not answered the question.

 You have answered the question.

 You have NOT answered the question, but have marked the question for review.

 The question(s) "Answered and Marked for Review" will be considered for evaluation.

 The question(s) "Marked for Review" will be not be considered for evaluation. Hence, no marks will be allocated for the same.

The Marked for Review status for a question simply indicates that you would like to look at that question again. **If a question is answered and Marked for Review, your answer for that question will not be considered in the evaluation.**

Navigating to a Question:

- 4 To answer a question, do the following:
 - a. Click on the question number in the Question Palette at the right of your screen to go to that numbered question directly. Note that using this option does NOT save your answer to the current question.
 - b. Click on **Save & Next** to save your answer for the current question and then go to the next question.
 - c. Click on **Mark for Review & Next** to save your answer for the current question, mark it for review, and then go to the next question.

Answering a Question:

- 5 Procedure for answering a multiple choice type question:
 - a. To select your answer, click on the button of one of the options.
 - b. To deselect your chosen answer, click on the button of the chosen option again or click on the **Clear Response** button.
 - c. To change your chosen answer, click on the button of another option
 - d. To save your answer, you MUST click on the **Save & Next** button.
- 6 To mark the question for review, click on the **Mark for Review & Next** button. **If any answer is selected for a question that is Marked for Review, that answer will not be considered in the evaluation.**