

Performance Report

Region ▾

- ☒ Segment
- ☒ Home Office
- ☒ Corporate
- ☒ Consumer

- ☒ Category
- ☒ Technology
- ☒ Office Supplies
- ☒ Furniture

- ☒ Ship Mode
- ☒ Standard Class
- ☒ Second Class
- ☒ Same Day
- ☒ First Class

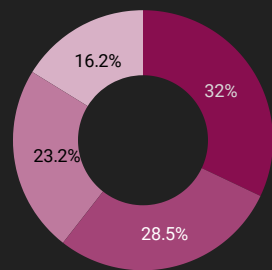
No of Orders
9,994

No of Customers
793

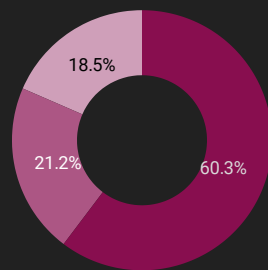
No of States
49

No of Segments
3

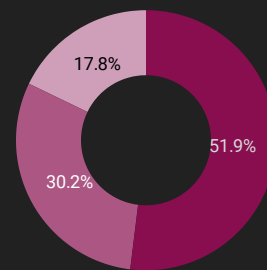
No of Orders by Region



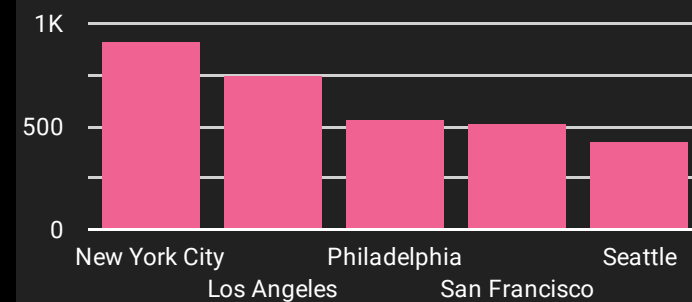
No of Orders by Category



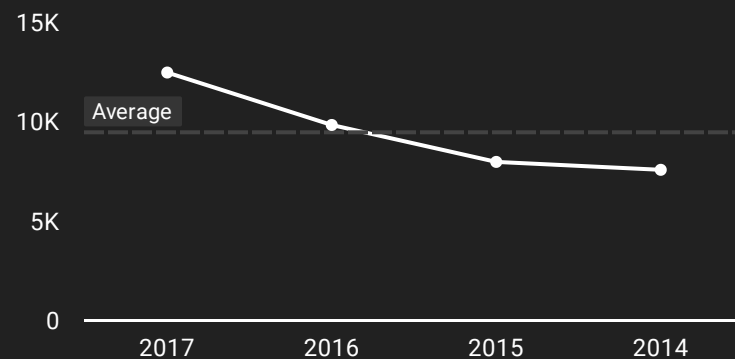
No of Orders by Segment



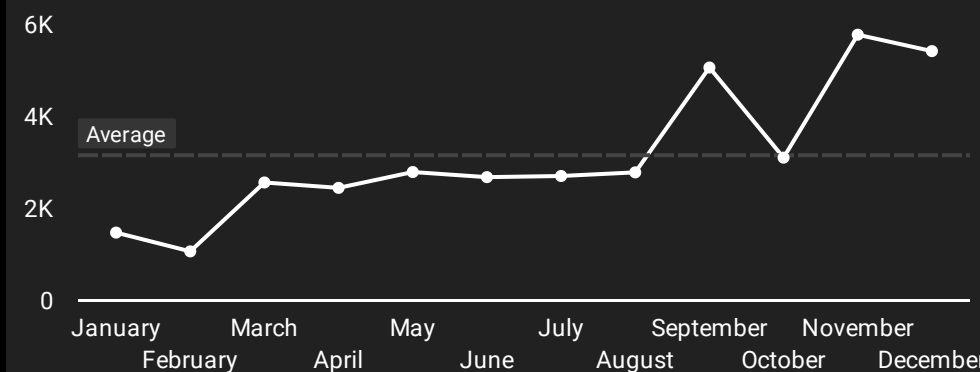
No of Orders by City



Orders - Trend[Year]



Orders - Trend[Month]



Order Date	Order ID	Quantity ▾
Sep 20, 2017	CA-2017-100111	52 <div></div>
Sep 13, 2016	CA-2016-105732	46 <div></div>
Dec 8, 2017	CA-2017-117457	46 <div></div>
Oct 31, 2014	CA-2014-106439	45 <div></div>
Dec 11, 2016	CA-2016-165330	43 <div></div>
1 - 100 / 5009 < >		

State	Region	Quantity ▾
California	West	7,667 <div></div>
New York	East	4,224 <div></div>
Texas	Central	3,724 <div></div>
Pennsylvania	East	2,153 <div></div>
Washington	West	1,883 <div></div>
1 - 49 / 49 < >		

Customer ID	Quantity ▾
JD-15895	150 <div></div>
WB-21850	146 <div></div>
JL-15835	143 <div></div>
PP-18955	138 <div></div>
SC-20725	133 <div></div>
1 - 100 / 793 < >	