

Home

Action

Details



HR DASHBOARD

Full Insights

Total Employee

1470



Male

882

60%



Female

588

40%

Due For Promotion

72

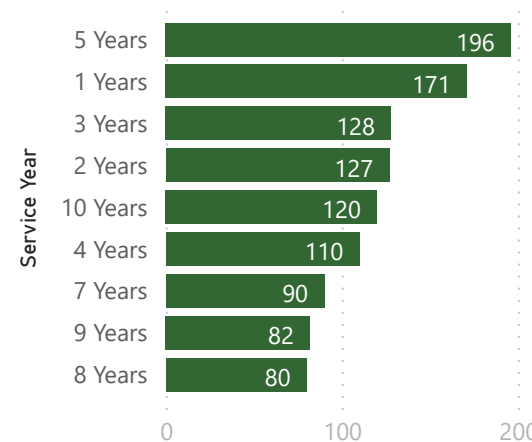
5%

Not Due For Promotion

1398

95.10%

Service Year



On Service

1353

92%

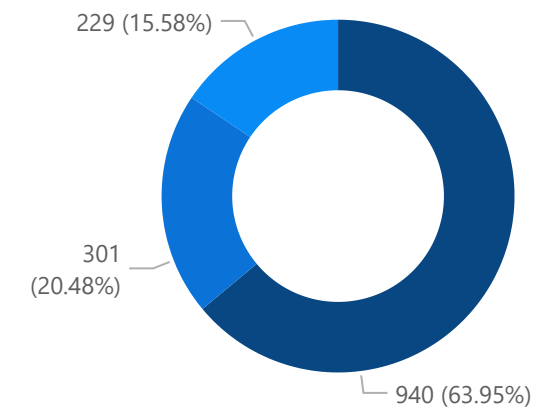
Will Retrenched

117

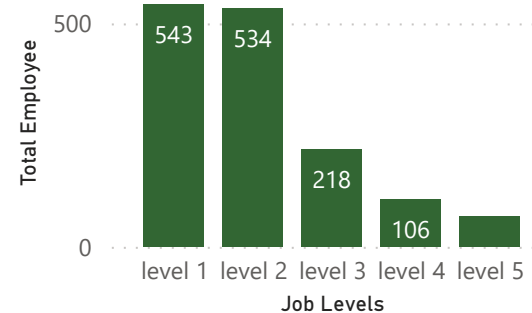
8%

Distance Status

● Very Close ● Close ● Very Far



Job Levels







HR DASHBOARD
Full Insights

Total Employee

1470



Male
882
60%



Female
588
40%

| HR employe data | Due for Promotion |
|---------------------|-------------------|
| Adelaide L Harrop | 1 |
| Aiko Blossom | 1 |
| Alexis Q Grose | 1 |
| Aliza X Sammons | 1 |
| America V Lobel | 1 |
| Amiee Z Chaffins | 1 |
| Andrew Detweiler | 1 |
| Brendon E Mone | 1 |
| Buck H Rancourt | 1 |
| Candelaria Zajicek | 1 |
| Carlotta T Ryles | 1 |
| Carmelia E Bergeron | 1 |
| Carolin T Loya | 1 |
| Carolynn V Moynihan | 1 |
| Cecily D Houser | 1 |
| Celine Baskin | 1 |
| Christie Rodger | 1 |
| Total | 72 |

| HR employe data | Will Retrenched |
|-----------------------|-----------------|
| Adalberto W Creek | 1 |
| Adelaide L Harrop | 1 |
| Alexis Q Grose | 1 |
| Allyn O Farrior | 1 |
| America V Lobel | 1 |
| Amiee Z Chaffins | 1 |
| Andrew Detweiler | 1 |
| Asa E Kunze | 1 |
| August C Navarette | 1 |
| Bell N Molinaro | 1 |
| Bennie E Manfredi | 1 |
| Benny S Brinker | 1 |
| Bernie M Kish | 1 |
| Brendon E Mone | 1 |
| Bridget D Spadaro | 1 |
| Buck H Rancourt | 1 |
| Cameron A Chamberland | 1 |
| Total | 117 |

Those are the employes that would either need to be promoted or retired

HR DASHBOARD

Full Insights

Total Employee

1470

Male

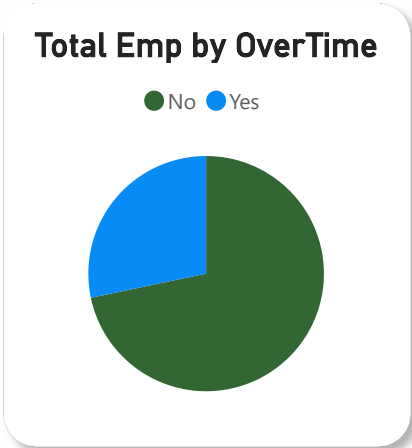
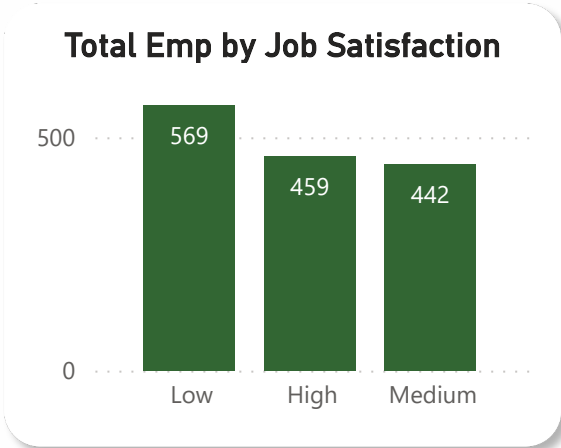
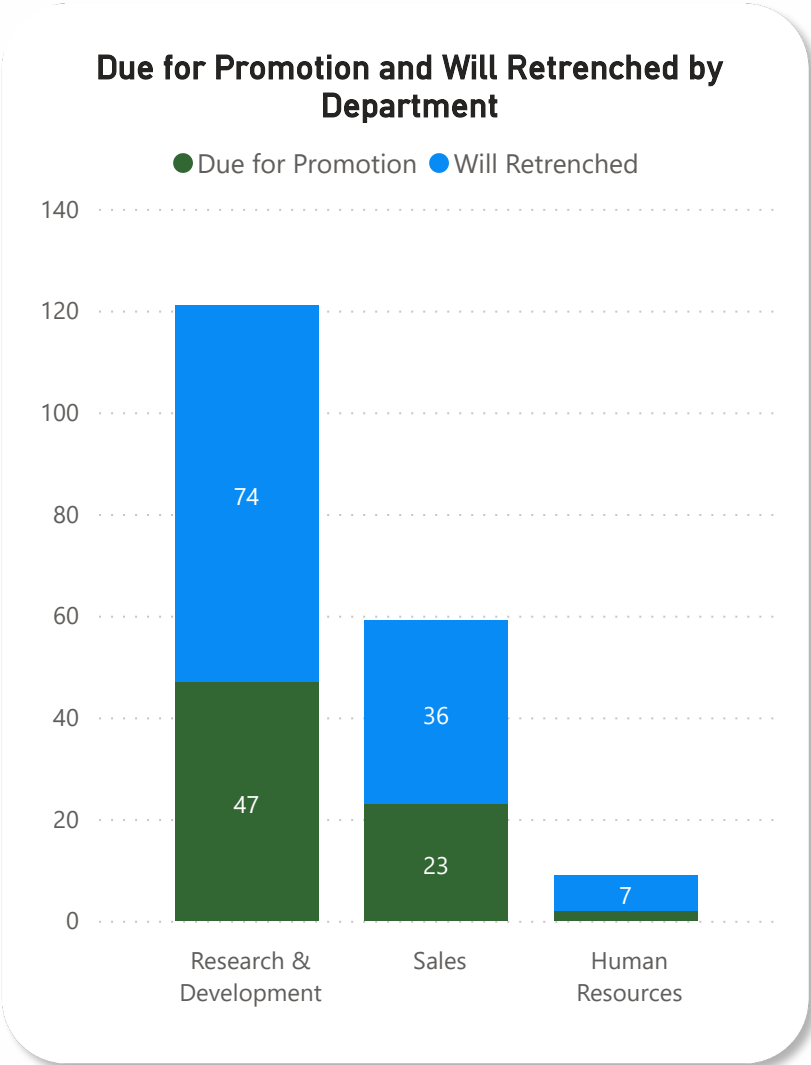
882

60%

Female

588

40%



Higher Rated

15...

Lower Rated

85...

| JobRole | Total Employee | Due for Promotion | Will Retrenched |
|---------------------------|----------------|-------------------|-----------------|
| Sales Representative | 83 | | |
| Human Resources | 52 | | 1 |
| Laboratory Technician | 259 | 3 | 5 |
| Research Scientist | 292 | 3 | 5 |
| Manufacturing Director | 145 | 4 | 9 |
| Healthcare Representative | 131 | 16 | 13 |
| Research Director | 80 | 8 | 20 |
| Sales Executive | 326 | 16 | 20 |
| Total | 1470 | 72 | 117 |