




Analysis on Social Buzz's Popular Content Categories



Today's Agenda

- ❖ Project recap
 - ❖ Problem
 - ❖ The Analytics team
 - ❖ Process
 - ❖ Insights
 - ❖ Summary
- 

Project Recap

Social Buzz is a fast growing technology unicorn that need to adapt quickly to it's global scale.

Accenture has begun a **3 month POC** focusing on these tasks:

- ✓ **An audit of Social Buzz's big data practice**
- ✓ **Recommendations for a successful IPO**
- ✓ **Analysis to find Social Buzz's top 5 most popular categories of content**




Problem

- Over 100,000 post per day!
- 36,500,000 pieces of content every year!

But how to capitalize on it when there is so much?

Analysis to find Social Buzz's top 5 most popular categories of content



The Analytics Team

accenture

SocialBUZZ
SMART BUSINESS GROWTH



Rakib Hasan
Data Analyst



Marcus Rompton
Senior Principle



Andrew Fleming
Chief Technical Architect

Process



1

Data Understanding

2

Data Cleaning

3

Data Modelling

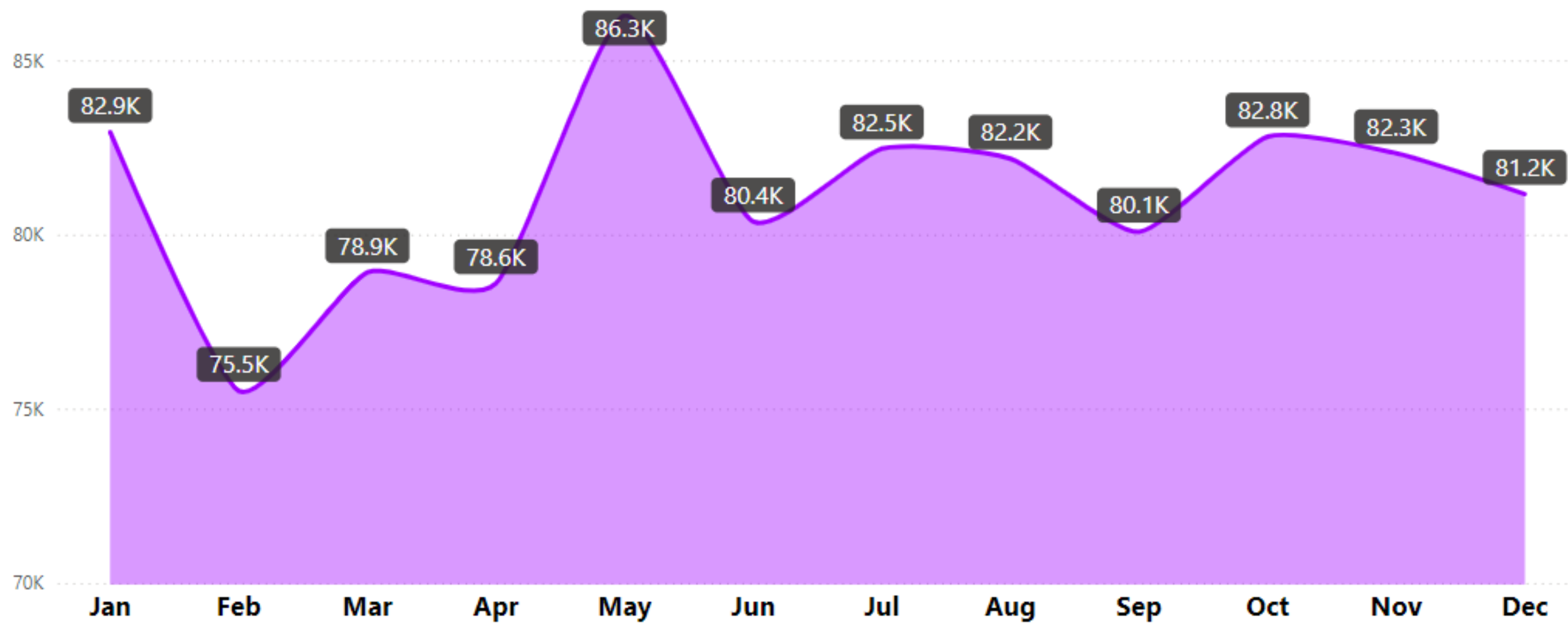
4

Data Analysis

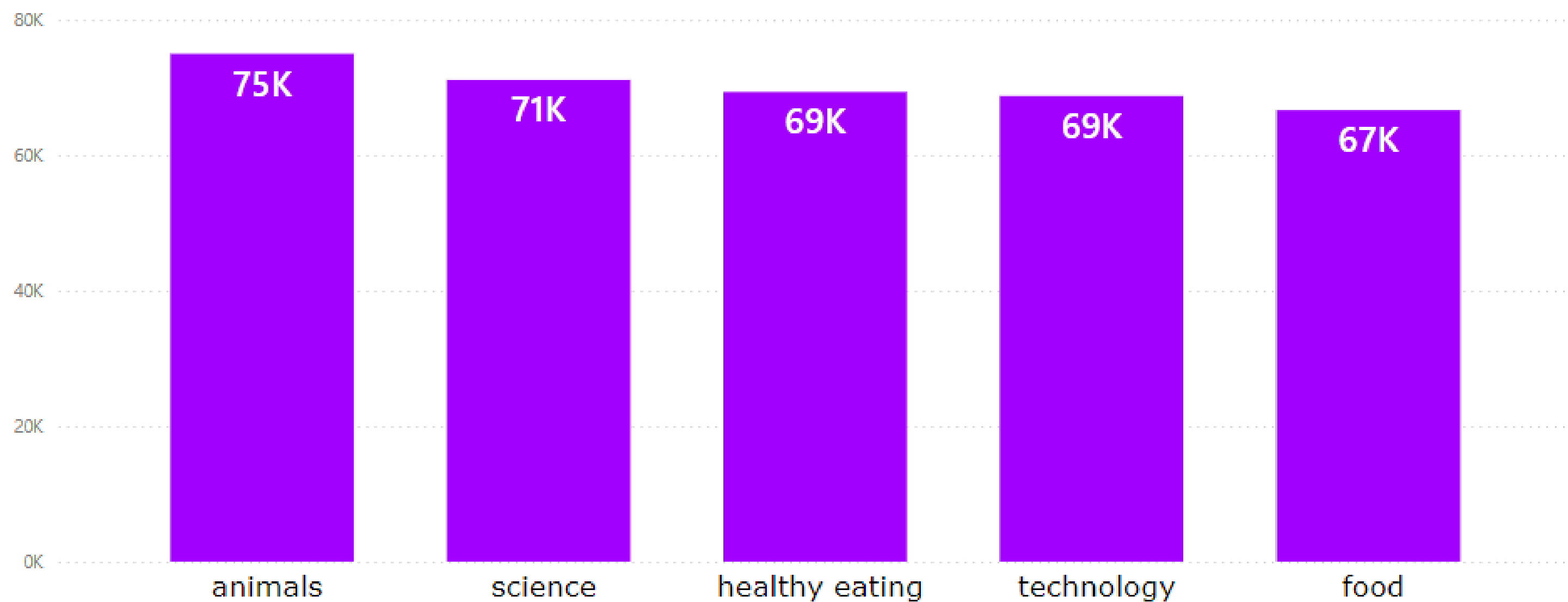
5

Uncover Insights

Popularity Monthly Trends



Top 5 Popular Categories



Total Reactions

24,573

Total Popularity Score

973.65K

Select Year

Select all

2020

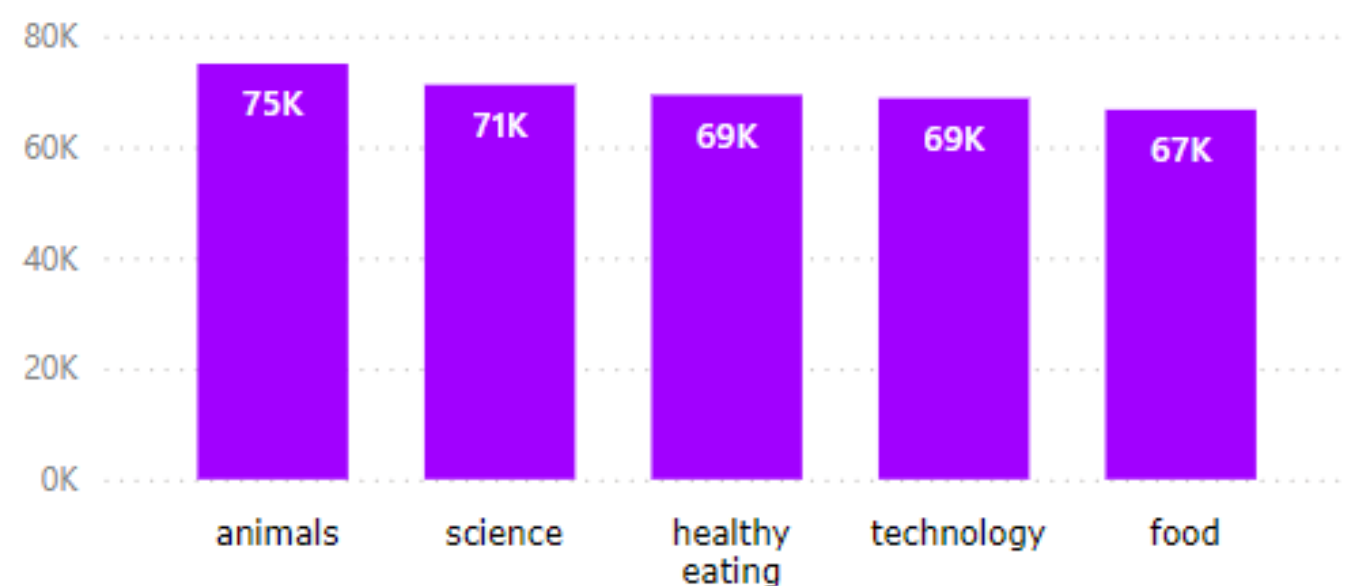
2021

Select Content Type

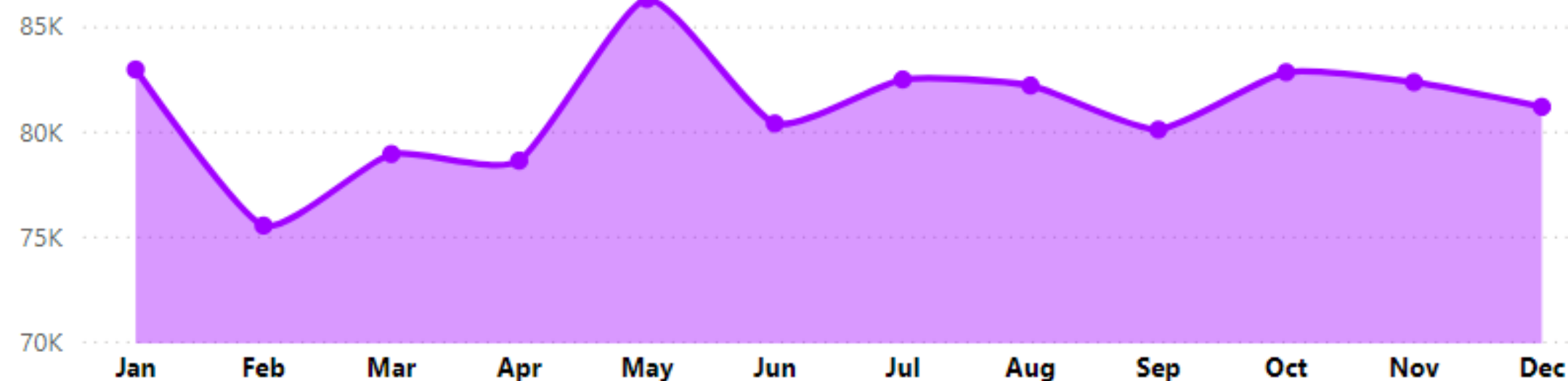
All



Top 5 Popular Categories




Popularity Monthly Trends



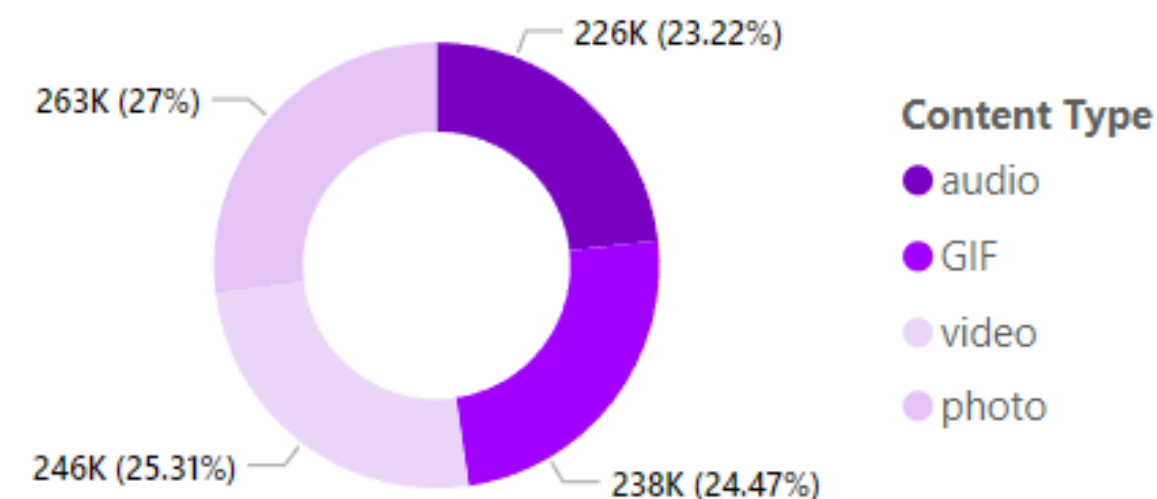
Percentage of all Categories



5 Less Performing Categories



Popularity by Content Type




Summary



From our analysis,

- ✓ **Animals** is the most popular content category with a popularity score of **74,965** and total **1,897** reactions.
- ✓ **Science** is the next most popular content category with a popularity score of **71,168** and total **1,796** reactions.
- ✓ Healthy eating, technology and food are also among the top 5 popular categories.
- ✓ On the other hand, **Public speaking** is in the bottom of the rank with only **49,264** popularity score and **1,217** reactions.
- ✓ We can see that reactions of **2020** has more popularity than **2021**. With a **difference** of more than **117,000** popularity score.
- ✓ **Photos** and **Videos** are the most popular content type, although the 4 content types don't have major difference when it comes to comparison.



THANK YOU!

ANY QUESTIONS?