

Food & Beverage Sale Analysis Dashboard

Quarter

▼

All▼

Channel

▼

All▼

ProductCategory

▼

All▼

Revenue


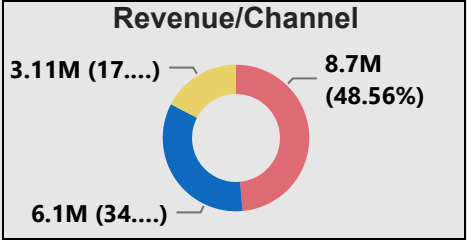
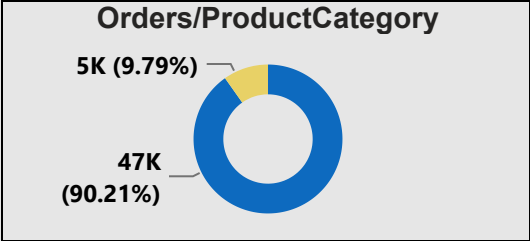
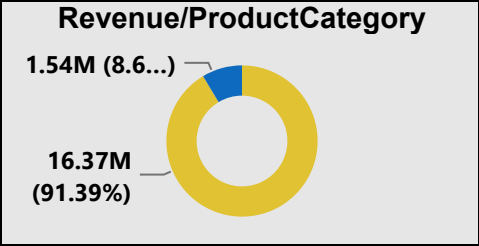
17.91M

Orders

53K

ATP

340.73



Salesperson	Orders	Average_Ticket_Price	Revenue
Carla Ferreira	9570	491.89	4,707,402.4
Estevan Souza	1455	240.48	349,897.2
Felipe Goncalves	6285	266.72	1,676,337.6
Gustavo Barros	2497	265.99	664,172.2
Gustavo Gomes	6790	360.40	2,447,136.0
Isabella Sousa	1772	491.14	870,301.6
Julia Silva	2973	219.33	652,072.2
Julieta Gomes	99	263.17	26,053.8
Julio Lima	10022	329.42	3,301,482.2
Total	52560	340.74	17,909,232.4

