

ROAD ACCIDENT ANALYSIS

Road Surface

All

Weather Conditions

All

Total CY Casualties

196K

-11.9%

Total CY Accidents

94K

-11.70%

CY Fatal Casualties

1K

-46.7%

CY Serious Casualties

14K

-12.5%

CY Slight Casualties

166K

-10.6%

Agricultural vehicle

399

Bike

15610

Bus

6573

Car

155804

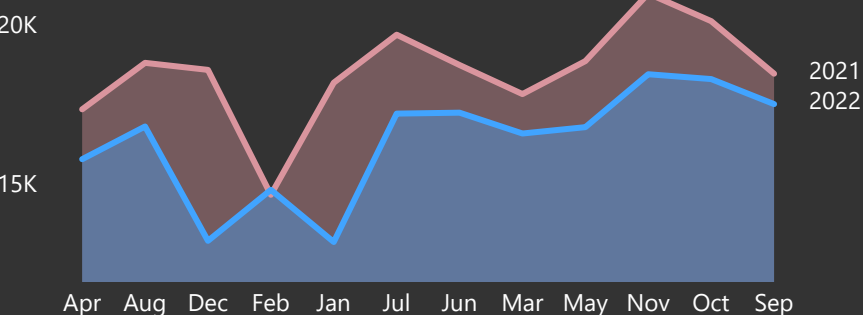
Others

1446

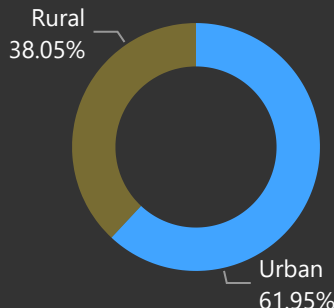
Van

15905

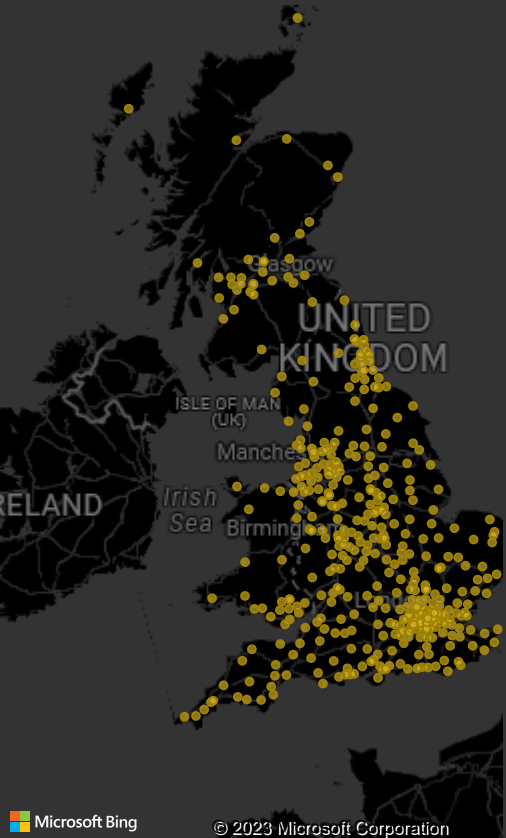
CY Casualties VS PY Casualties



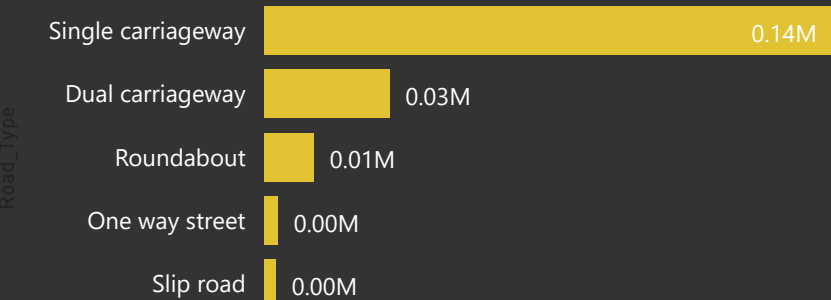
CY Casualties by Urban/Rural



Casualties by location



CY Casualties by RoadType



CY Casualties by Dark/Light

