

FOOD AND BEVERAGE SALES ANALYSIS REPORT

ProductCategory

Drink

Food

Channel

Distributor

Online

Retail

Quarter

1

2

3

4



\$17.91M

Revenue



\$340.73

Average ticket price



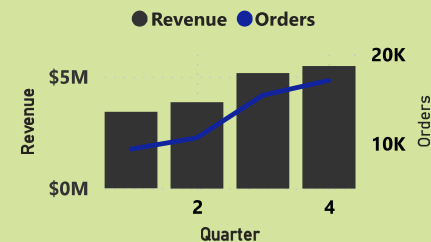
52.56K

Orders

Revenue and Orders by Month

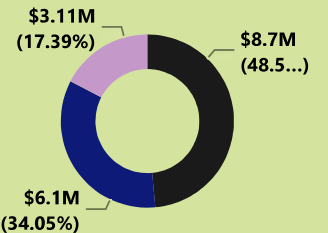


Revenue and Orders by Quarter



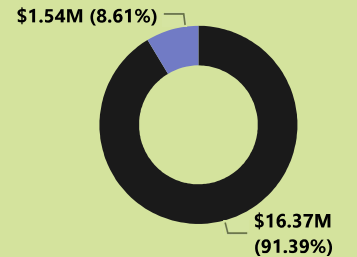
Revenue by Channel

Ch... ● Retail ● Distributor



Revenue by ProductCategory

Pro... ● Food ● Drink



Salesperson	Revenue	Orders
Mateus Costa	\$7,85,240.5700000079	2,76
Leonardo Cardoso	\$16,07,711.6999999986	5,90
Kaua Araujo	\$8,21,424.6099999985	2,42
Julio Lima	\$33,01,482.320000013	10,02
Julieta Gomes	\$26,053.51	9
Julia Silva	\$6,52,072.5299999992	2,97
Isabella Sousa	\$8,70,301.8400000003	1,77
Gustavo Gomes	\$24,47,136.2399999992	6,79
Gustavo Barros	\$6,64,172.3000000049	2,49
Felipe Goncalves	\$16,76,337.1	6,28
Estevan Souza	\$3,49,897.2200000001	1,45
Carla Ferreira	\$17,07,402.550000015	8,57
Total	\$1,79,09,232.490000002	52,56

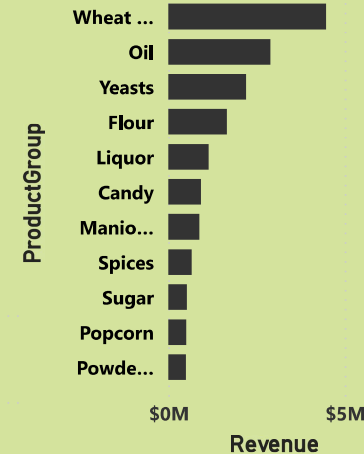
Revenue by Salesperson



Orders by Salesperson



Revenue by ProductGroup



Orders by ProductCategory

Pro... ● Food ● Drink ● (Blank)

