

# Credit Card Transaction report

56.5M

Sum of Revenue

8.0M

Total Interest



45.5M

Trans Amt

667.2K

Total Trans Count

Card_Category	Sum of Revenue	Sum of Total_Trans_Amt	Sum of Interest_Earned
Blue	4,71,88,611.62	37840749	66,14,172.62
Gold	25,33,682.16	2091362	3,84,755.16
Platinum	11,35,608.05	953314	1,61,629.05
Silver	56,59,108.98	4647596	8,21,922.98
<b>Total</b>	<b>5,65,17,010.81</b>	<b>45533021</b>	<b>79,82,479.81</b>



Week\_Start\_Date

All

F

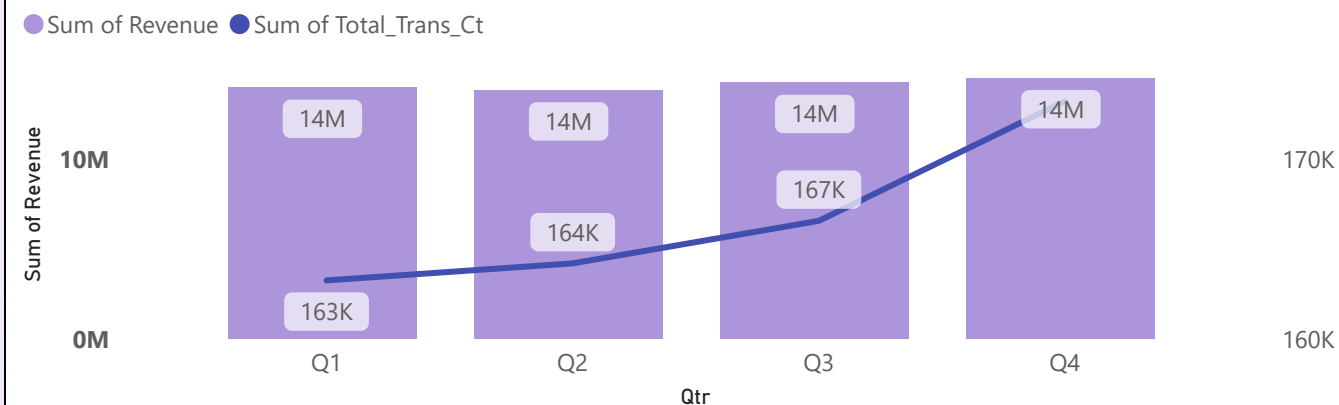
M

Low

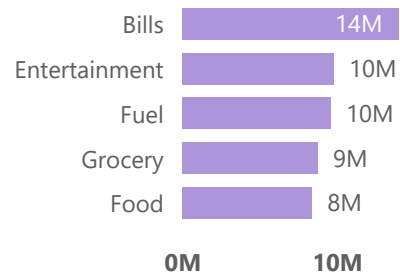
Medium

High

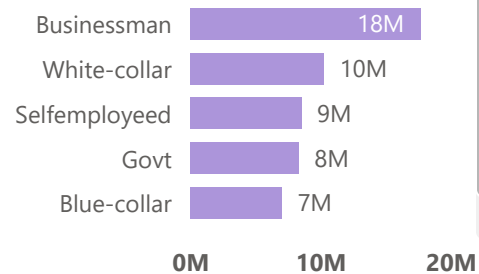
Qtr Revenue and Total Trans Count



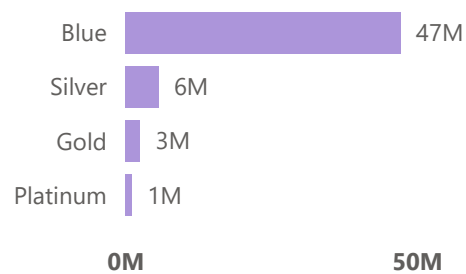
Revenue by Expenditure type



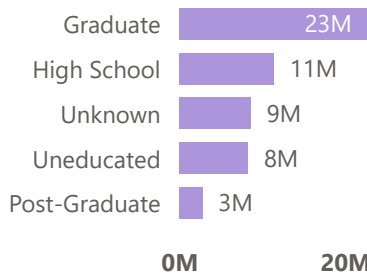
Revenue by Customer\_Job



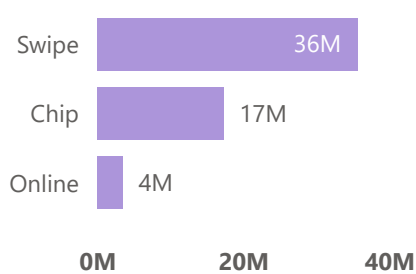
Revenue by Card type



Revenue by Education\_Level



Revenue by uses



# Credit Card Customer report

56.5M

Sum of Revenue

8.0M

Total Interest

587.6M

Income

3.19

Cust Satisfaction

Q4

Q3

Q2

Q1

Week\_Start\_Date

All

M

30.93M

F

25.59M

Low

Medium

High

Gold

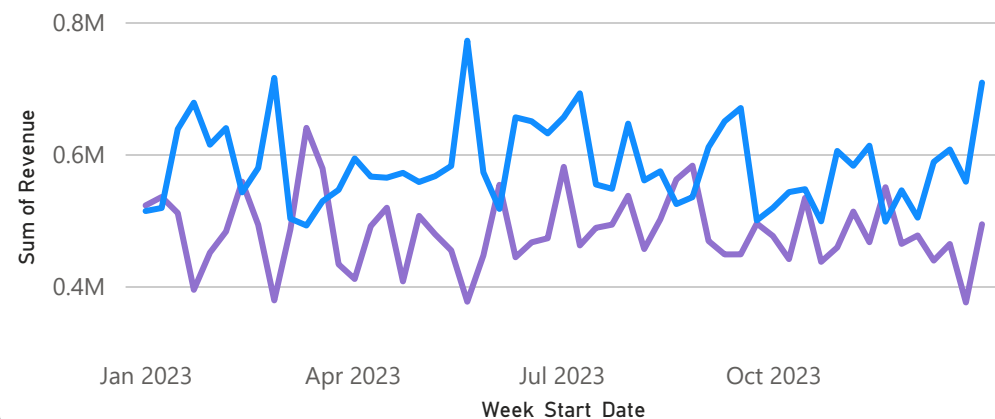
Silver

Blue

Platinum

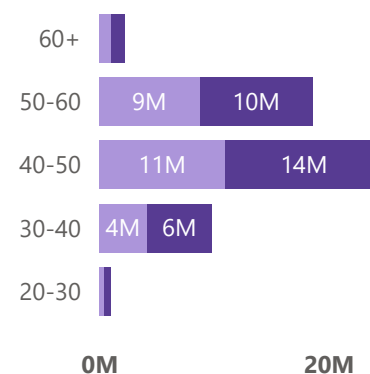
Revenue by week

Gender ● F ● M



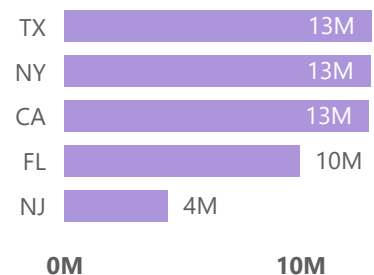
Revenue by age

Gender ● F ● M

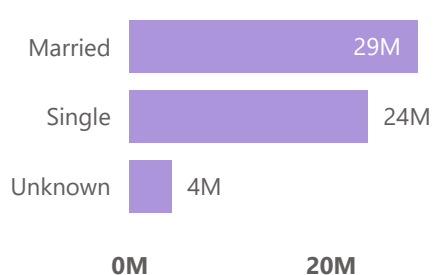


Customer_Job	Sum of Revenue	Sum of Income	Sum of Interest_Earned
Blue-collar	70,40,606.42	73516911	9,67,751.42
Businessman	1,76,97,472.01	190350431	25,84,604.01
Govt	83,35,533.84	90834727	11,82,230.84
Retirees	46,17,448.22	49619308	6,41,692.22
Selfemployeed	85,42,826.40	77659931	11,41,510.40
White-collar	1,02,83,123.92	105618475	14,64,690.92
<b>Total</b>	<b>5,65,17,010.81</b>	<b>587599783</b>	<b>79,82,479.81</b>

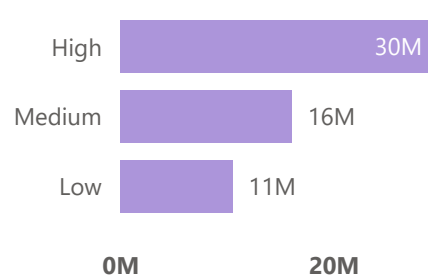
Revenue by states



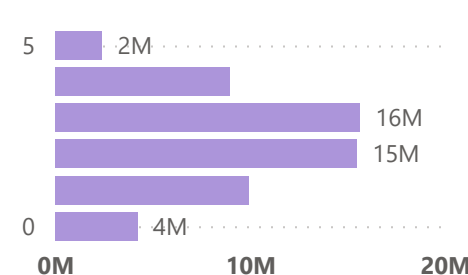
Revenue by Marital Status



Revenue by income



Revenue by dependent



Revenue by Edcation

