



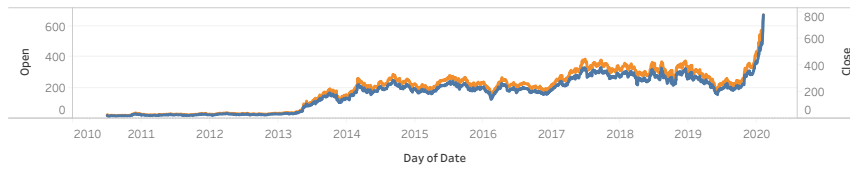
Tesla stock price



High
786.1

Low
14.98

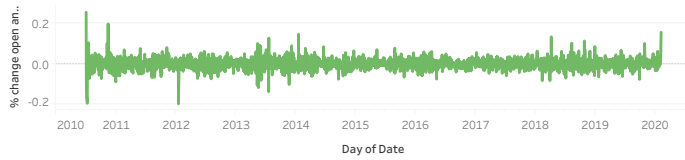
Daily price High and Low



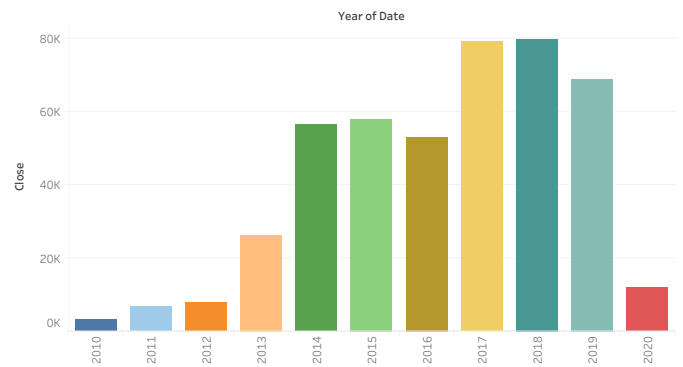
Last 3 Months Average

Year of Date	Month of D..	Avg. Close
2019	December 2..	377.7
2020	January 20..	528.7
2020	February 2..	780.0

Close Price per day % Difference between daily open and close



Year on Year price



Volume Per Day

