

PIZZAS SALES REPORT

Jan/15 - Dec/15

817.86K

Total Revenue

38.31

Avg Order Value

21350

Total Orders

49574

Total Pizzas Sold

2.32

Avg Pizzas Per Order

BUSIEST DAYS AND TIMES

DAYS

Orders are highest on weekends, Fridays/Saturdays

MONTHLY

There are Maximum orders from month of July and January

SALES PERFROMANCE

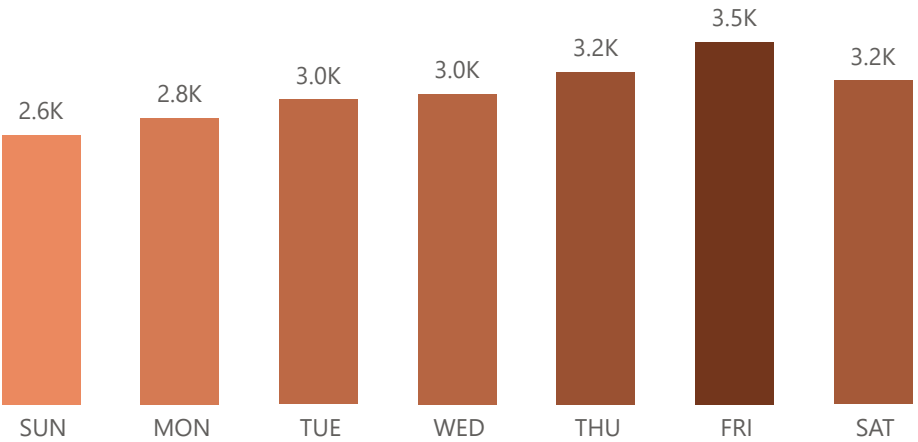
CATEGORY

Classic category contributes to maximum sales and total orders.

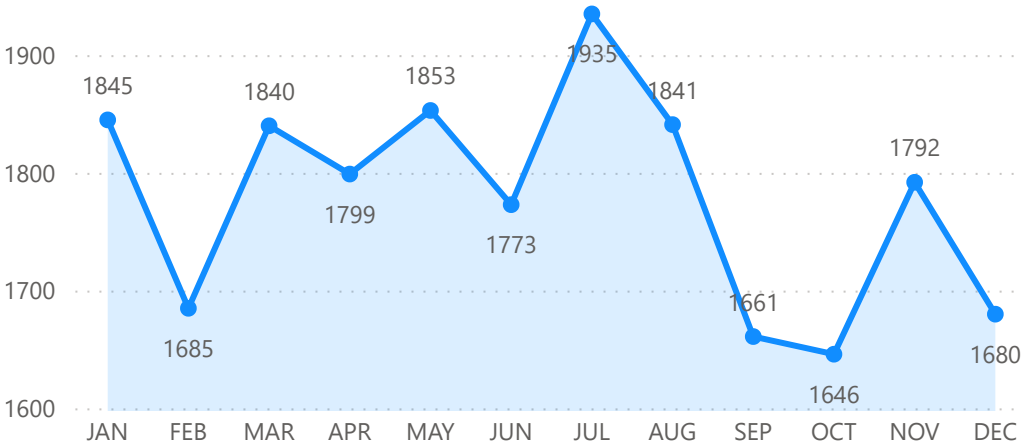
SIZE

Large Size pizza contributes to maximum sales.

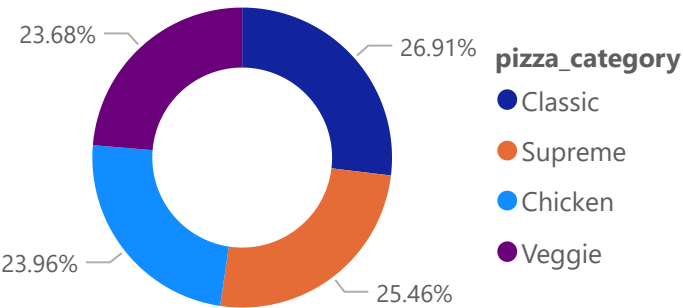
Daily Trend for Total Orders



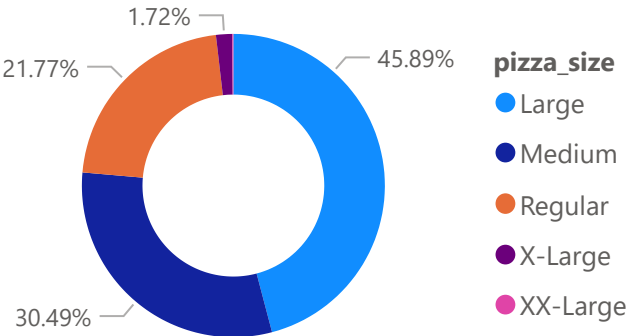
Monthly Trend for Total Orders



% of Sales by Pizza Category



% of Sales by Pizza Size



Total Pizzas Sold by Pizza Category

