

Week_Num2	Previous_Week_Revenue	Current_Week_Revenue	wow_revenue
53	9,33,134.43	12,01,600.58	0.29
52	10,70,439.10	9,33,134.43	-0.13
51	10,26,549.11	10,70,439.10	0.04
50	9,80,152.37	10,26,549.11	0.05
49	10,08,776.60	9,80,152.37	-0.03
48	10,47,120.33	10,08,776.60	-0.04
47	10,78,915.24	10,47,120.33	-0.03
46	10,94,926.59	10,78,915.24	-0.01
45	10,63,063.37	10,94,926.59	0.03
44	9,34,631.07	10,63,063.37	0.14
43	10,80,205.07	9,34,631.07	-0.13
42	9,82,974.09	10,80,205.07	0.10
41	9,94,113.68	9,82,974.09	-0.01
40	9,94,184.42	9,94,113.68	0.00
39	11,17,637.54	9,94,184.42	-0.11
38	10,97,403.01	11,17,637.54	0.02
37	10,78,572.94	10,97,403.01	0.02
36	11,16,900.64	10,78,572.94	-0.03
<b>Total</b>	<b>9,33,134.43</b>	<b>12,01,600.58</b>	<b>0.29</b>

# Credit Card Transaction Report

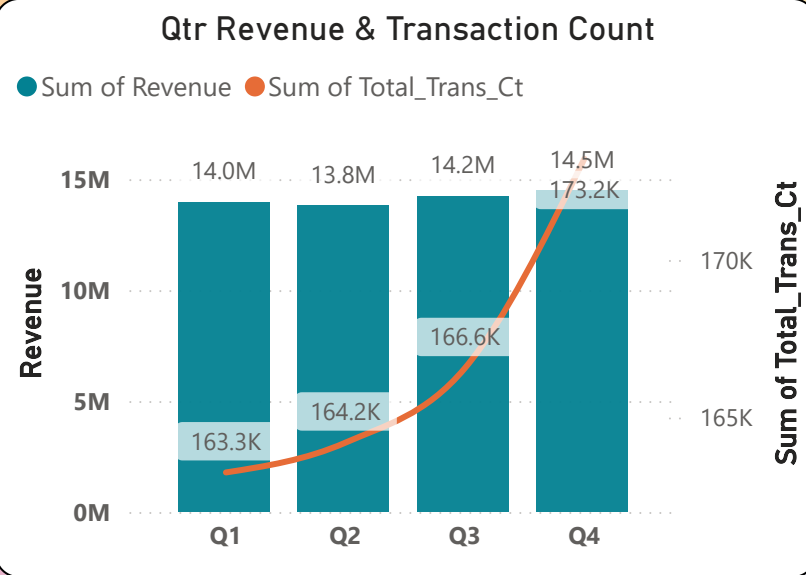
Revenue  
56.5M

Total Interest  
8M

Amount  
46M

Count  
667K

Card_Category	Revenue	Sum of Total_Trans_Amt	Interest_Earned
Blue	47188612	37840749	6614173
Silver	5659109	4647596	821923
Gold	2533682	2091362	384755
Platinum	1135608	953314	161629
Total	56517011	45533021	7982480



Week\_Start\_Date

All

F

M

Low

Mid

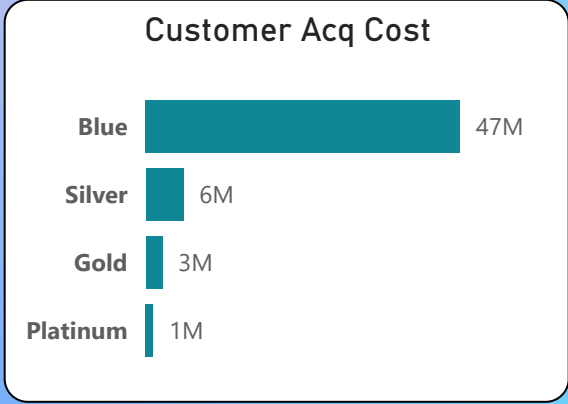
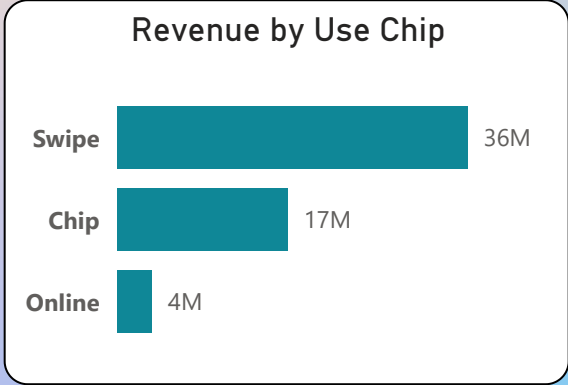
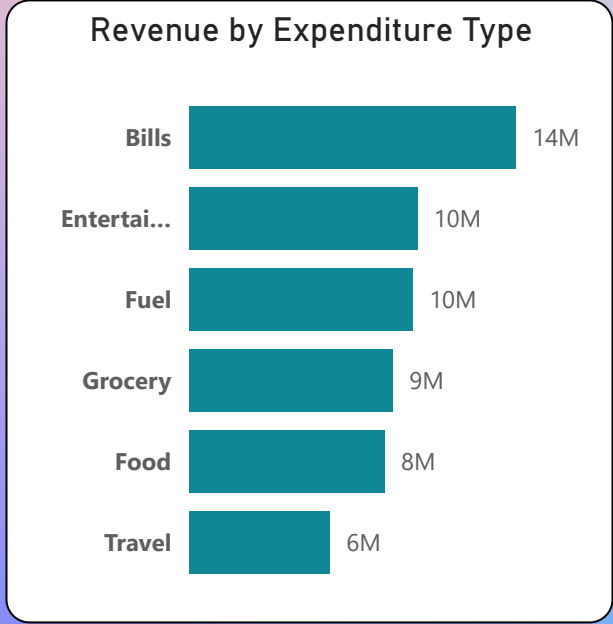
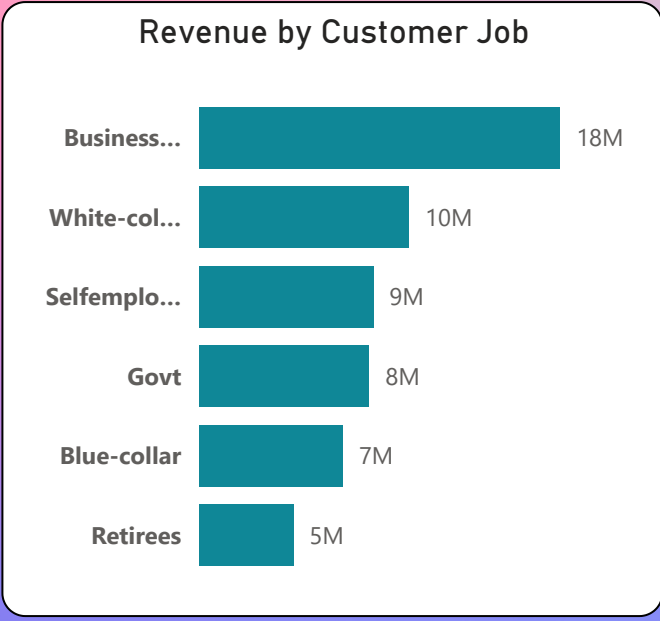
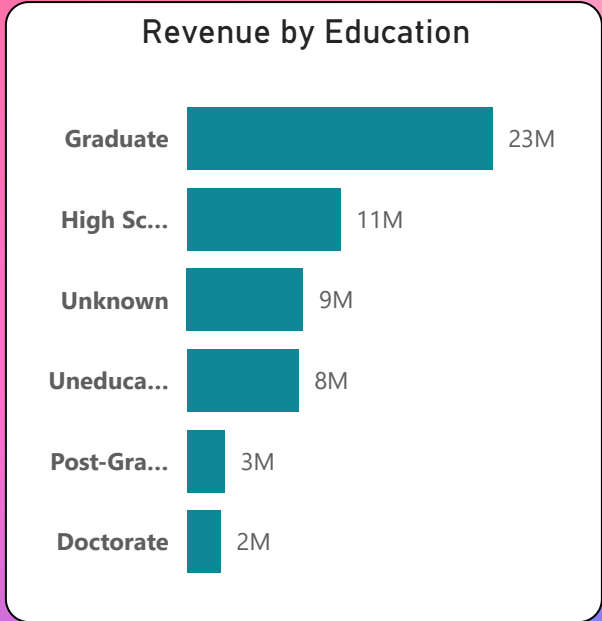
High

Platinum

Gold

Silver

Blue



# Credit Card Customer Report

Total Revenue

56.5M

Total Interest

8M

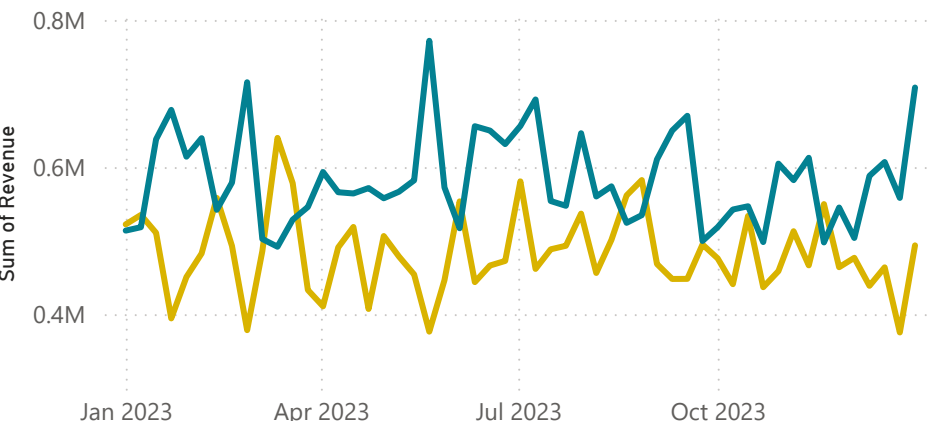
Income

588M

CSS

3.19

Revenue by Week



Q4

Q3

Q2

Q1

Week\_Start\_Date

All

Low

Mid

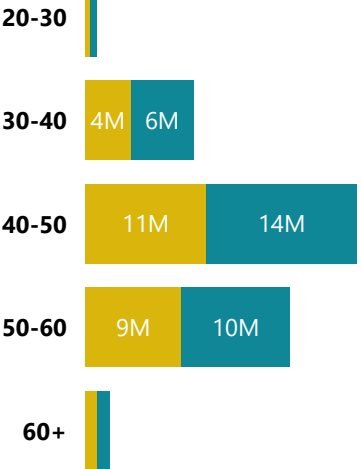
High

Chip

Online

Swipe

Revenue by Age Group



M

30.93M

F

25.59M

Customer\_Job

Sum of Revenue

Sum of Interest\_Earned

Sum of Income

Businessman

17697472.01

2584604.01

190350431

White-collar

10283123.92

1464690.92

105618475

Selfemployed

8542826.40

1141510.40

77659931

Govt

8335533.84

1182230.84

90834727

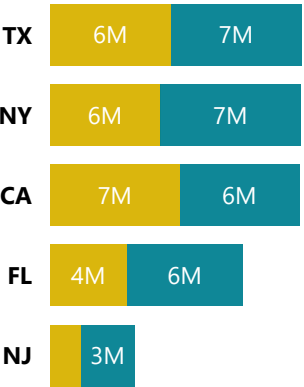
Total

56517010.81

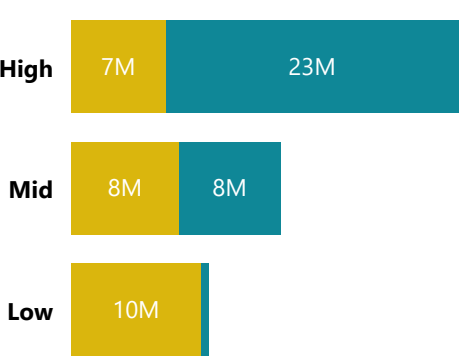
7982479.81

587599783

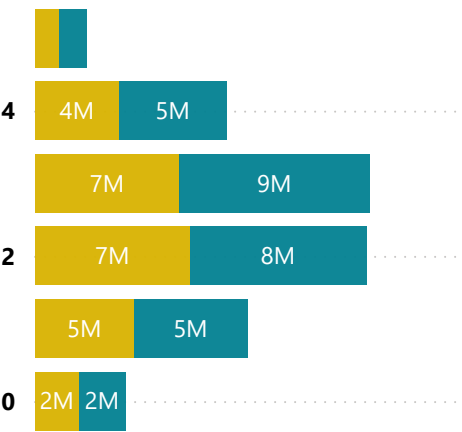
Top 5 States



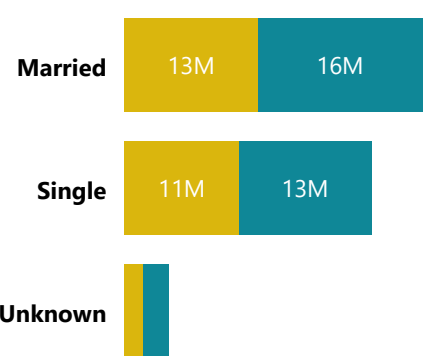
Salary Group



Dependent Count



Marital Status



Education Level

