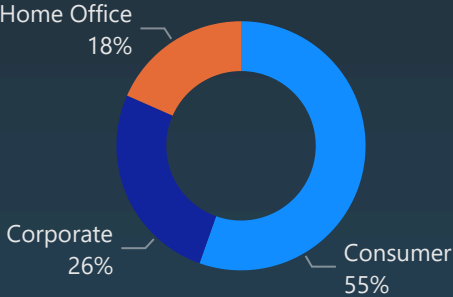


# Super Store Sales Analysis

- Africa
- Canada
- Central
- Central ...
- East
- EMEA
- Southea...
- West

2011

Profit by Segment



147.88K

Sum of Sales

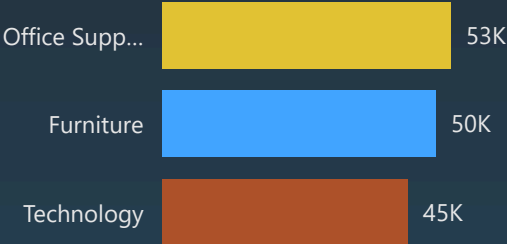
20.07K

Sum of Profit

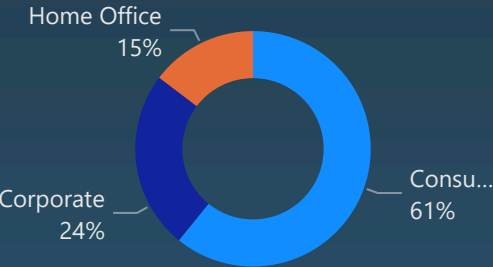
4

Average of Avg Deliv...

Sales by Category



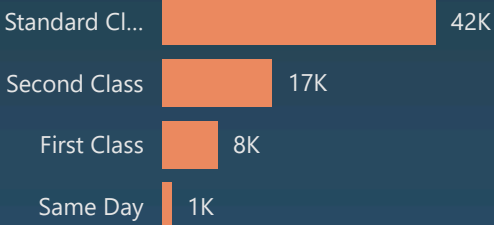
Sales by Segment



Monthly Sales by YoY



Sales by Ship Mode



Sales by Segment



Monthly Profitby YoY



Sales by Sub-Category

