

Credit Card Transaction Report

Revenue

57M

Amount

46M

Total Interest

8M

Count

656K

Card_Category	Revenue	Sum of Interest_Earned	Sum of Annual_Fees
Blue	47188612	6614173	2733690
Gold	2533682	384755	57565
Platinum	1135608	161629	20665
Silver	5659109	821923	189590
Total	56517011	7982480	3001510

Q4

Q3

Q2

Q1

Week Start Date

All

F

M

Gold

Silver

Blue

Platin...

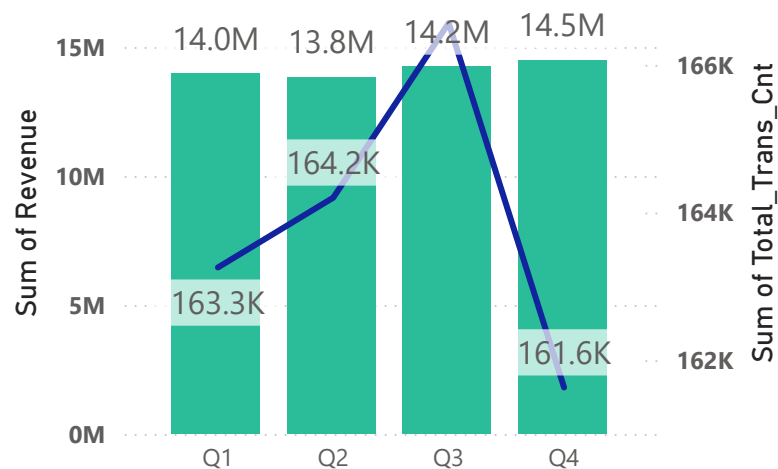
Low

Med

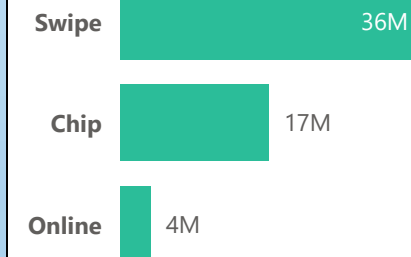
High

Quarterly Revenue & Total Transaction Count

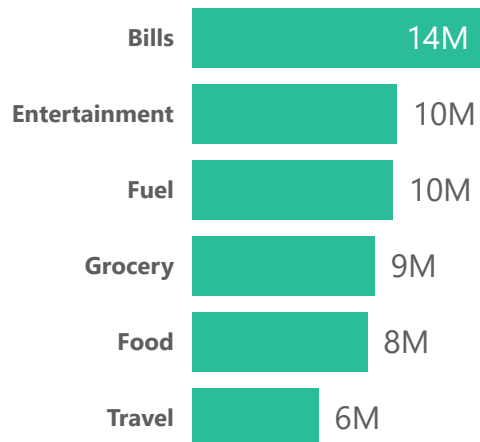
Sum of Revenue Sum of Total_Trans_Cnt



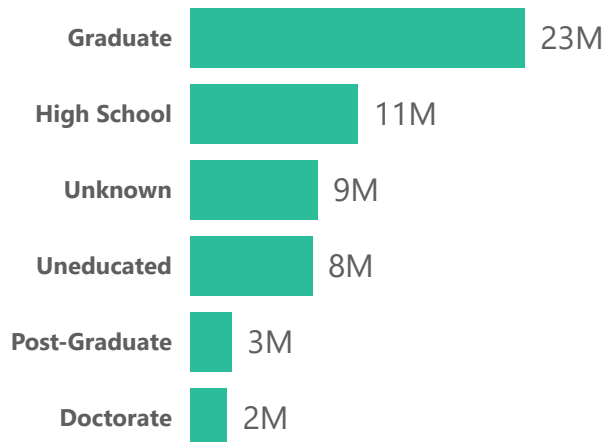
Revenue by Card Transac Type



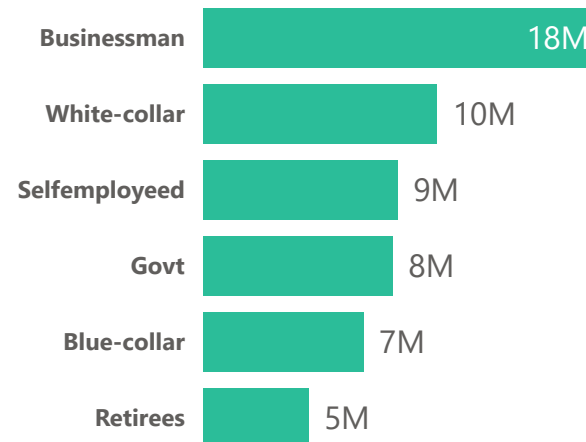
Revenue by Expenditure Type



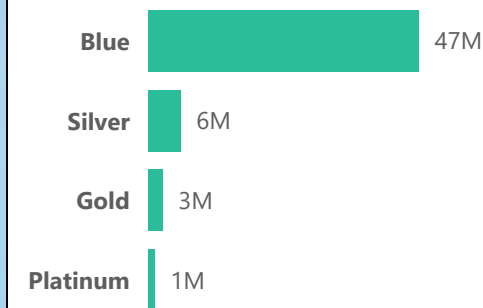
Revenue by Education Level



Revenue by Customer Job



Revenue by Card Category



Credit Card Customer Report

Revenue

57M

Total Interest

8M

Income

588M

Satisfaction

3.19

Customer_Job	Revenue	Sum of Income	Interest Earned
Blue-collar	7040606	73516911	967751
Businessman	17697472	190350431	2584604
Govt	8335534	90834727	1182231
Retirees	4617448	49619308	641692
Selfemployeed	8542826	77659931	1141510
White-collar	10283124	105618475	1464691
Total	56517011	587599783	7982480

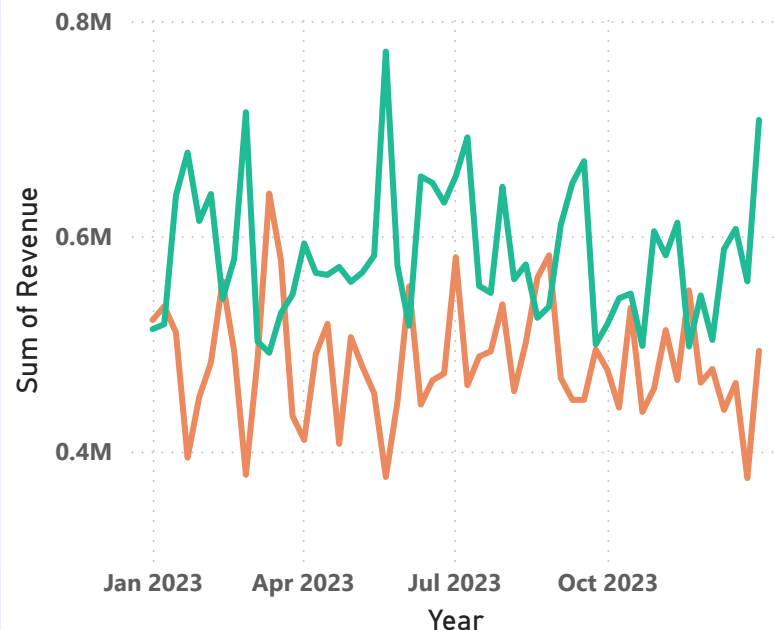
Q4

Q3

Q2

Q1

Sum of Revenue by Weeks



Week Start Date

All

M

31M

F

26M

Swipe

Online

Chip

Gold

Silver

Blue

Platinum

Revenue by Marital Status

Married

13M

16M

Single

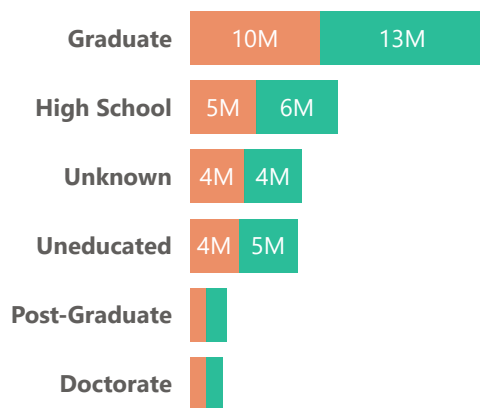
11M

13M

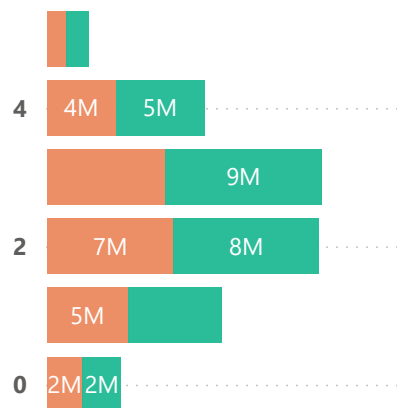
Unknown

2M

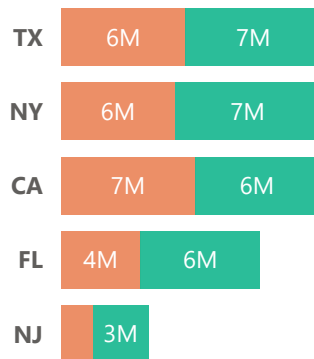
Revenue by Education



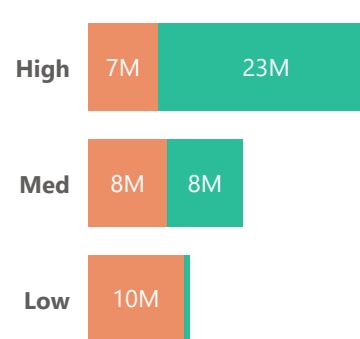
Revenue by Dependent count



Revenue by Top 5 States



Revenue by Income Group



Revenue by Age Group

