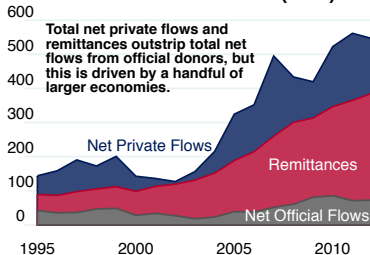


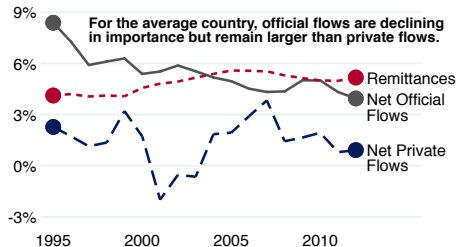
## Financial Flows Across Income Levels

All Developing (n=77)

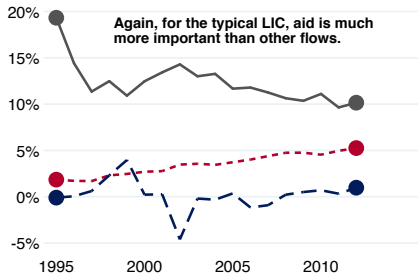
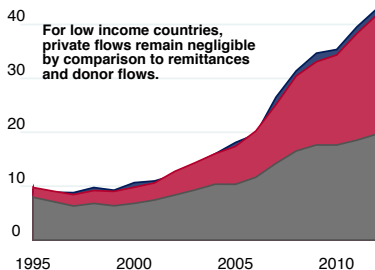
### Total Current Billions (USD)



### Average Share of GDP (as a Percentage)



LICs (n=14)



Sources: Net Official and Net Private Flows, OECD; Remittances and GDP, The World Bank.

Notes: The sample consists of the 77 developing countries with data for both 1995 and 2012; missing observations between 1995 and 2012 are linearly interpolated; shares are unweighted averages across countries.