

CUSTOMER CHURN ANALYSIS

overall Count of churn

7043

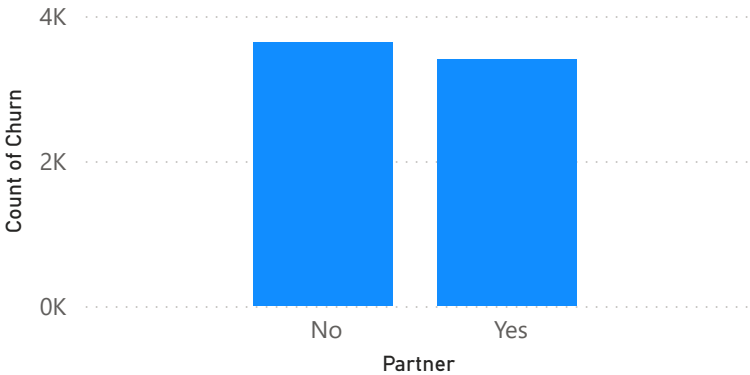
Total No of No - Churn

5174

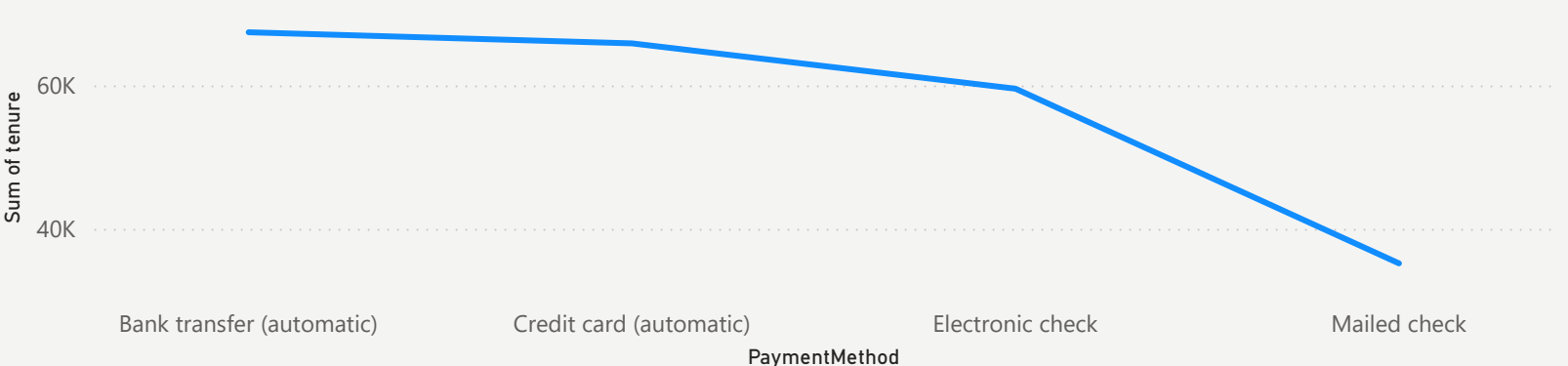
Dependent person

7043

Count of Churn by Partner

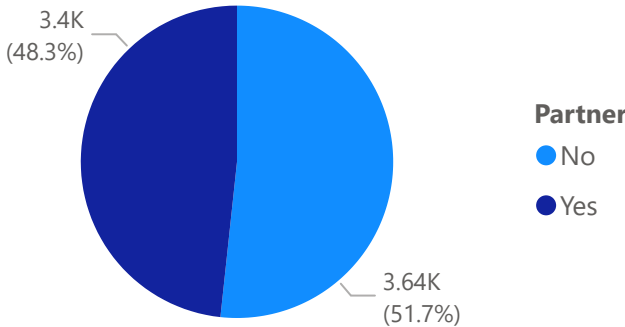


Sum of tenure by PaymentMethod



gender	Churn	Contract	Sum of MonthlyCharges
Male	Yes	Month-to-month	59,062.90
Female	No	One year	41,375.05
Female	Yes	One year	6,617.25
Male	No	One year	40,323.10
Male	Yes	One year	7,501.20
Female	No	Two year	49,286.70
Female	Yes	Two year	1,847.10
Male	No	Two year	49,553.85
Male	Yes	Two year	2,318.20
Total			4,56,116.60

Count of customerID by Partner



Count of Dependents by StreamingTV

