

LAPORAN PRAKTIKUM

PEMROGRAMAN WEB



DIBUAT OLEH :

RAMDAN SUWANDI

NIM :

2170231100

FAKULTAS TEKNIK

PRODI INFORMATIKA

UNIVERSITAS KRISNADWIPAYANA

2022

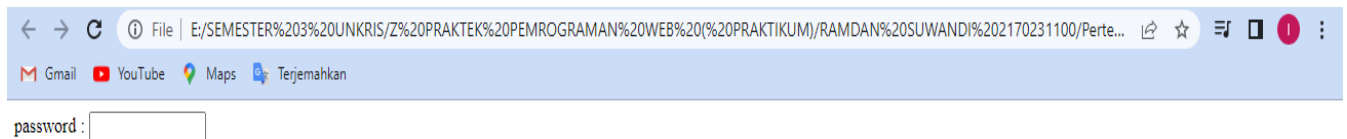
PERTEMUAN I

Latihan 15

Script (InPut)

```
Latihan15.html X
> SEMESTER 3 UNKRIS > Z PRAKTEK PEMROGRAMAN WEB ( PRAKTIKUM ) > RAMDAN SUWANDI 2170231100 > Pertemuan 1 > Pertemuan 1 > Latihan15.html > html :
1 <!DOCTYPE html>
2 <html>
3   <head>
4     <title> Menyisipkan Element Berupa Text</title>
5   </head>
6   <head>
7     <title> Input password </title>
8   </head>
9   <body>
10
11     password : <input type ="password" name="nama" size="11" maxlength="9">
12   </body>
13
14 </html>
```

Hasil (OutPut)



Latihan 16

Script (InPut)

```
1 <html>
2   <head>
3     <title> Penggunaan Radio Button </title>
4   </head>
5   <body>
6     Jenis Kelamin :
7     <br>
8     <input type="radio" name="jenis_kelamin" value="L"> Laki-Laki
9     <br>
10    <input type="radio" name="jenis_kelamin" value="P"> Perempuan
11    <br>
12  </body>
13
14 </html>
```

Hasil (OutPut)

Jenis Kelamin :

- ☐ Laki-Laki
- ☐ Perempuan

Latihan 17

Script (InPut)

```
1 <html>
2   <head>
3     <title> Penggunaan Chek Box </title>
4   </head>
5   <body>
6     Sebutkan Hobi Anda, boleh lebih dari satu :
7     <br>
8     <input type="checkbox" name="hobi_1" value="Menonton"> Menonton
9     <br>
10    <input type="checkbox" name="hobi_2" value="Game"> Bermain Game
11    <br>
12    <input type="checkbox" name="hobi_3" value="Shopping"> Belanja
13    <br>
14    <input type="checkbox" name="hobi_4" value="Mancing"> Memancing
15    <br>
16    <input type="checkbox" name="hobi_5" value="Olahraga"> Olahraga
17    <br>
18  </body>
19 </html>
```

Hasil (OutPut)

Sebutkan Hobi Anda, boleh lebih dari satu :

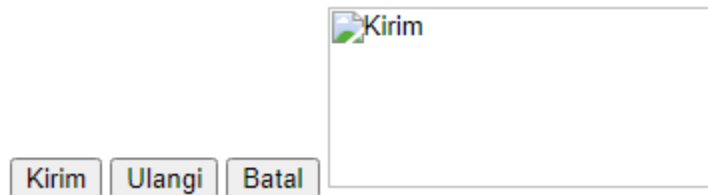
- ☒ Menonton
- ☐ Bermain Game
- ☒ Belanja
- ☐ Memancing
- ☒ Olahraga

Latihan 18

Script (InPut)

```
1 <html>
2   <head>
3     <title> Konfigurasi Button </title>
4   </head>
5   <body>
6     <form>
7       <input type="submit" value="Kirim" name="Submit">
8       <input type="Reset" value="Ulangi" name="Reset">
9       <input type="Button" value="Batal" name="Cancel">
10      <input type="image" name="Gambar" img src="../../images1.jpg" width="194" height="90">
11    </form>
12  </body>
13 </html>
```

Hasil (OutPut)



Latihan 19

Script (InPut)

```
1 <html>
2   <head>
3     <title> Mmbuat Text Arema </title>
4   </head>
5   <body>
6     Deskripsi Diri:
7     <br>
8     <textarea name="deskripsi" cols="45" rows="5" align="center"> Tuliskan Deskripsi singkat tentang
9   </textarea>
10  </body>
11 </html>
```

Hasil (OutPut)

Deskripsi Diri:

Tuliskan Deskripsi singkat tentang anda.

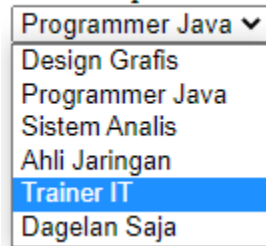
Latihan 20

Script (InPut)

```
1 <html>
2   <head>
3   |   <title> Menggunakan Menu Dropdown </title>
4   </head>
5   <body>
6   |   
8   <br>
9   Silahkan pilih orientasi minat :
10  <br>
11  <select name="Orientasi Minat">
12  |   <option value="dg"> Design Grafis </option>
13  |   <option value="pj"> Programmer Java </option>
14  |   <option value="sa"> Sistem Analis </option>
15  |   <option value="aj"> Ahli Jaringan </option>
16  |   <option value="it"> Trainer IT </option>
17  |   <option value="ds"> Dagelan Saja </option>
18  </select>
19  </body>
20 </html>
```

Hasil (OutPut)

Silahkan pilih orientasi minat :



Programmer Java ▼

- Design Grafis
- Programmer Java
- Sistem Analis
- Ahli Jaringan
- Trainer IT**
- Dagelan Saja

LATIHAN 1

Script (InPut)

```
1  <!DOCTYPE html>
2  <html lang="en">
3  <head>
4      <meta charset="UTF-8">
5      <meta http-equiv="X-UA-Compatible" content="IE=edge">
6      <meta name="viewport" content="width=device-width, initial-scale=1.0">
7      <title>Praktikum Pemograman Web</title>
8  </head>
9  <body>
10     <form method="POST" action="response2.jsp" enctype="multipart/form-data">
11         <fieldset>
12             <h1>Form HTML</h1>
13             <p class="in-name">
14                 <label>Name :</label>
15                 <input type="text" name="nama" >
16             </p>
17             <label>Gender :</label>
18             <input type="radio" name="sex" value="pria">Man
19             <input type="radio" name="sex" value="wanita">Women
20             <p class="in-address">
21                 <label>Address :</label>
22                 <input type="text" name="nama" >
23             </p>
24             <label>Country :</label>
25             <select name="country">
26                 <option value="indonesia">Indonesia</option>
27                 <option value="malaysia">Malaysia</option>
28                 <option value="filipina">Filipina</option>
29                 <option value="vietnam">Vietnam</option>
30             </select>
31             <p class="in-email">
```

```

32      <label>Email :</label>
33      <input type="email" name="email">
34    </p>
35    <label>Photo :</label>
36    <input type="file" name="upload" width="200" value="">
37  <p></p>
38  <label>Comment :
39    <textarea></textarea>
40    <button type="button">Submit</button>
41  </label>
42
43  <p align="center">Form Registrasi</p>
44
45  </fieldset>
46
47  </form>
48 </body>
49 </html>

```

Hasil (OutPut)

Form HTML

Name :

Gender : ☒ Man ☐ Women

Address :

Country :

Email :

Photo : Tidak ada file yang dipilih

Comment :

Form Registrasi

PERTEMUAN II

TUGAS 2

```
1  <!DOCTYPE html>
2  <html lang="en">
3  <head>
4      <meta charset="UTF-8">
5      <meta http-equiv="X-UA-Compatible" content="IE=edge">
6      <meta name="viewport" content="width=device-width, initial-scale=1.0">
7      <link rel="preconnect" href="https://fonts.googleapis.com">
8      <link rel="stylesheet" type="text/css" href="style.css">
9      <link rel="shortcut icon" href="icoJ.ico">
10     <title>Dan entertainment</title>
11 </head>
12 <body>
13     <header>
14         <h1 class="logo">DAN ENTERTAINMENT</h1>
15     </header>
16     <p class="content">SELAMAT DATANG DI RAMDAN ENTERTAINMENT</p>
17     <div class="navbar-container">
18         <ul>
19             <li><a href="me.html">Me ?</a></li>
20             <li><a href="act.html">Activity</a></li>
21             <li><a href="edu.html">Education</a></li>
22             <li><a href="about.html">About</a></li>
23             <li><a href="jad.html">Jadwal</a></li>
24             <li><a href="https://www.instagram.com/jakartakonser">Social</a></li>
25         </ul>
26     </div>
27     <div>
28         <footer>
29             <h1 class="footer-pertama">ABOUT</h1>
30             <p class="p-footer">Konser Termeriah di jakarta , jangan lewatkan tanggal 31 desember
31         </footer>
32     </div>
33 </body>
34 </html>
```



```

1  <!DOCTYPE html>
2  <html lang="en">
3      <head>
4          <meta charset="UTF-8">
5          <meta http-equiv="X-UA-Compatible" content="IE=edge">
6          <meta name="viewport" content="width=device-width, initial-scale=1.0">
7          <link rel="preconnect" href="https://fonts.googleapis.com">
8          <link rel="stylesheet" type="text/css" href="style.css">
9          <link rel="shortcut icon" href="icoJ.ico">
10         <title>Dan entertainment</title>
11     </head>
12     <body>
13         <header>
14             <h1 class="logo">DAN ENTERTAINMENT</h1>
15         </header>
16         <p class="content">SELAMAT DATANG DI RAMDAN ENTERTAINMENT</p>
17         <div class="navbar-container">
18             <ul>
19                 <li><a href="me.html">Me ?</a></li>
20                 <li><a href="act.html">Activity</a></li>
21                 <li><a href="edu.html">Education</a></li>
22                 <li><a href="about.html">About</a></li>
23                 <li><a href="jad.html">Jadwal</a></li>
24                 <li><a href="https://www.instagram.com/jakartakonser">Social</a></li>
25             </ul>
26         </div>
27         <div>
28             <footer>
29                 <h1 class="footer-pertama">ACTIVITY</h1>
30                 <p class="p-footer">PEMBELIAN TIKET HANYA DI BLIBLI.COM </p>
31             </footer>
32         </div>
33     </body>
34 </html>

```

```
1 <!DOCTYPE html>
2 <html lang="en">
3   <head>
4     <meta charset="UTF-8">
5     <meta http-equiv="X-UA-Compatible" content="IE=edge">
6     <meta name="viewport" content="width=device-width, initial-scale=1.0">
7     <link rel="preconnect" href="https://fonts.googleapis.com">
8     <link rel="stylesheet" type="text/css" href="style.css">
9     <link rel="shortcut icon" href="icoJ.ico">
10    <title>Dan entertainment</title>
11  </head>
12  <body>
13    <header>
14      <h1 class="logo">DAN ENTERTAINMENT</h1>
15    </header>
16    <p class="content">SELAMAT DATANG DI RAMDAN ENTERTAINMENT</p>
17    <div class="navbar-container">
18      <ul>
19        <li><a href="me.html">Me ?</a></li>
20        <li><a href="act.html">Activity</a></li>
21        <li><a href="edu.html">Education</a></li>
22        <li><a href="about.html">About</a></li>
23        <li><a href="jad.html">Jadwal</a></li>
24        <li><a href="https://www.instagram.com/jakartakonser">Social</a></li>
25      </ul>
26    </div>
27    <div>
28      <footer>
29        <h1 class="footer-pertama">EDU</h1>
30        <p class="p-footer">Pendidikan untuk entertainment kalian bisa daftar untuk belajar pr
31      </footer>
32    </div>
33  </body>
34 </html>
```

```
<!DOCTYPE html>
<html lang="en">
  <head>
    <meta charset="UTF-8">
    <meta http-equiv="X-UA-Compatible" content="IE=edge">
    <meta name="viewport" content="width=device-width, initial-scale=1.0">
    <link rel="preconnect" href="https://fonts.googleapis.com">
    <link rel="stylesheet" type="text/css" href="style.css">
    <link rel="shortcut icon" href="icoJ.ico">
    <title>Dan entertainment</title>
  </head>
  <body>
    <header>
      <h1 class="logo">DAN ENTERTAINMENT</h1>
    </header>
    <p class="content">SELAMAT DATANG DI RAMDAN ENTERTAINMENT</p>
    <div class="navbar-container">
      <ul>
        <li><a href="me.html">Me ?</a></li>
        <li><a href="act.html">Activity</a></li>
        <li><a href="edu.html">Education</a></li>
        <li><a href="about.html">About</a></li>
        <li><a href="jad.html">Jadwal</a></li>
        <li><a href="https://www.instagram.com/jakartakonser/">Social</a></li>
      </ul>
    </div>
    <div>
      <footer>
        <h1 class="footer-pertama">Home</h1>
        <p class="p-footer">JANGAN SAMPAI TERLEWATKAN 31 DESEMBER 2022 AKAN ADA KONSER TERBESA</p>
      </footer>
    </div>
  </body>
</html>
```

```

1  <!DOCTYPE html>
2  <html lang="en">
3      <head>
4          <meta charset="UTF-8">
5          <meta http-equiv="X-UA-Compatible" content="IE=edge">
6          <meta name="viewport" content="width=device-width, initial-scale=1.0">
7          <link rel="preconnect" href="https://fonts.googleapis.com">
8          <link rel="stylesheet" type="text/css" href="style.css">
9          <link rel="shortcut icon" href="ico1.ico">
10         <title>Dan entertainment</title>
11     </head>
12     <body>
13         <header>
14             <h1 class="logo">DAN ENTERTAINMENT</h1>
15         </header>
16         <p class="content">SELAMAT DATANG DI RAMDAN ENTERTAINMENT</p>
17         <div class="navbar-container">
18             <ul>
19                 <li><a href="me.html">Me ?</a></li>
20                 <li><a href="act.html">Activity</a></li>
21                 <li><a href="edu.html">Education</a></li>
22                 <li><a href="about.html">About</a></li>
23                 <li><a href="jad.html">Jadwal</a></li>
24                 <li><a href="https://www.instagram.com/jakartakonser">Social</a></li>
25             </ul>
26         </div>
27         <div>
28             <footer>
29                 <h1 class="footer-pertama">jadwal Konser</h1>
30                 <p class="p-footer">31 DESEMBER " RICH BRIAN, NIKKI, 88RISING, ARDITHO PRAMONO, FEAST, DANI
31             </footer>
32         </div>
33     </body>
34 </html>

```

```

1  {
2      document.write("Hallo " );
3      let nm = prompt("Nama Anda ? ")
4      document.write(nm) ;
5      document.write(" Selamat Mencoba")
6  }
7
8
9  function hasil() {
10     var nilai = document.getElementById("angka"). value;
11     if(nilai >= 80 && nilai < 101){
12         alert('Nilai kamu A')
13     }else if(nilai >= 70 && nilai <= 80){
14         alert('Nilai kamu AB')
15     }else if(nilai >= 65 && nilai <= 71){
16         alert('Nilai kamu B')
17     }else if(nilai >= 60 && nilai <= 66){
18         alert('Nilai kamu C')
19     }else if(nilai >= 40 && nilai <= 56){
20         alert('Nilai kamu D')
21     }else{
22         alert('Nilai kamu E')
23     }
24 }
25

```

```

1 <!DOCTYPE html>
2 <html lang="en">
3   <head>
4     <meta charset="UTF-8">
5     <meta http-equiv="X-UA-Compatible" content="IE=edge">
6     <meta name="viewport" content="width=device-width, initial-scale=1.0">
7     <link rel="preconnect" href="https://fonts.googleapis.com">
8     <link rel="stylesheet" type="text/css" href="style.css">
9     <link rel="shortcut icon" href="icoJ.ico">
10    <title>Dan Entertainment</title>
11  </head>
12  <body>
13    <header>
14      <h1 class="logo">DAN ENTERTAINMENT</h1>
15    </header>
16    <p class="content"><marquee>RAMDAN ENTERTAINMENT</marquee></p>
17
18    <div class="navbar-container">
19      <ul>
20        <li><a href="me.html">Me ?</a></li>
21        <li><a href="act.html">Activity</a></li>
22        <li><a href="edu.html">Education</a></li>
23        <li><a href="about.html">About</a></li>
24        <li><a href="https://www.instagram.com/jakartakonser">Social</a></li>
25      </ul>
26    </div>
27    <div class="js-ajah">
28      Masukkan nilai anda : <input type="number" name="nilai" id="angka">
29      <button onclick="hasil()" class="tombol">SUBMIT</button>
30    </div>
31    <div>
32      <footer>
33        <h1 class="footer-pertama" id="namaku">RAMDAN SUNANDI</h1>
34        <p class="p-footer">Saya adalah seorang mahasiswa Universitas Krisnadwipayana Yang Sed

```

```

    </footer>
  </div>
  <div class="scr">
    <script src="main.js">
    </script>
  </div>
</body>
</html>

```

```
1 *, html, body{
2   padding: 0;
3   margin: 0;
4   box-sizing: border-box;
5 }
6
7 header{
8   padding: 10px;
9   background-color: #1a2238;
10  color: white;
11 }
12 .logo {
13   text-align: center;
14   cursor: pointer;
15 }
16
17 .content {
18   background-color: rgb(165, 174, 182);
19   margin: 5px;
20   text-align: center;
21   border-radius: 10px;
22   padding: 10px;
23 }
24
25 ul{
26   margin: 5px;
27   border-radius: 10px;
28   background-color: #1a2238;
29   display: flex;
30   align-items: center;
31   justify-content: space-around;
32   padding: 30px;
33   list-style-type: none;
34 }
35 }
```

```

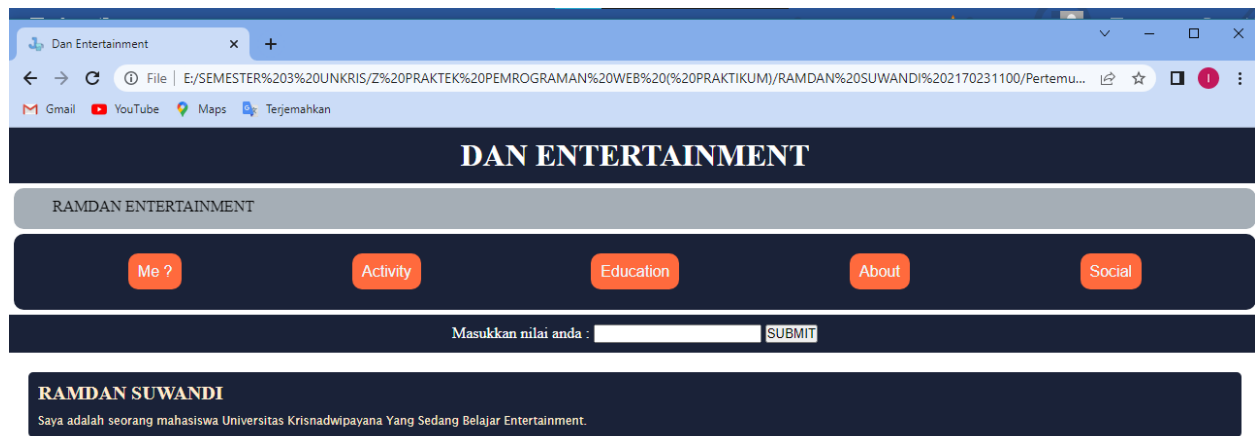
36
37 a{
38     background-color: #FF6A3D;
39     padding: 10px;
40     border-radius: 10px;
41     text-decoration: none;
42     color: #aliceblue;
43     font-family: 'Exo 2', sans-serif;;
44 }
45
46 a:hover{
47     transition: all .5s ease 0s;
48     color: black;
49     background-color: #aquamarine;
50 }
51
52 footer {
53     background-color: #1a2238;
54     margin: 20px;
55     padding: 10px;
56     border-radius: 5px;
57     color: #blanchedalmond;
58 }
59
60 .footer-pertama {
61     font-size: 20px;
62 }
63
64 .p-footer{
65     margin-top: 10px;
66     font-family: 'Lucida Sans', 'Lucida Sans Regular', 'Lucida Grande', 'Lucida Sans Unicode', Geneva,
67     font-size: 12px;
68 }
69
70 .js-ajahf

```

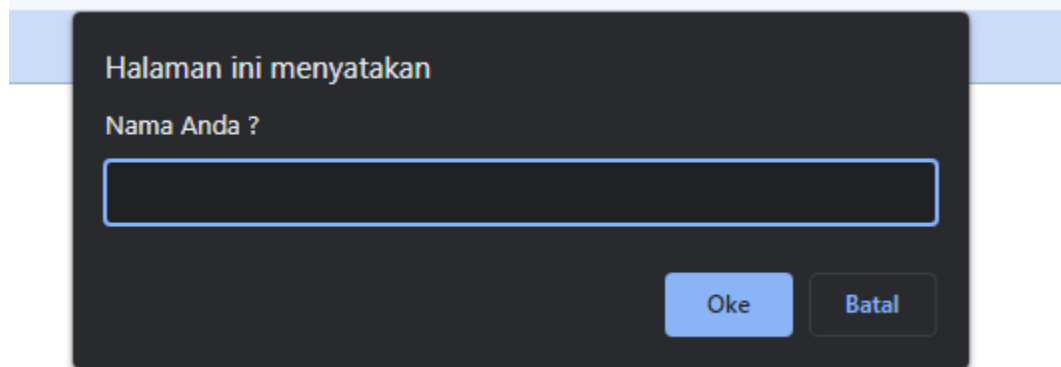
```

69
70 .js-ajah{
71     background-color: #1a2238;
72     color: #ffffff;
73     padding: 10px;
74     text-align: center;
75     justify-content: center;
76 }
77
78 .scr{
79     background-color: #1a2238;
80     text-align: center;
81     font-family: Cambria, Cochin, Georgia, Times, 'Times New Roman', serif;
82     font-size: 20px;
83     color: #ffffff;
84 }

```



%20PRAKTEK%20PEMROGRAMAN%20WEB%20(%20PRAKTIKUM)/RAMDAN%20SUWAI



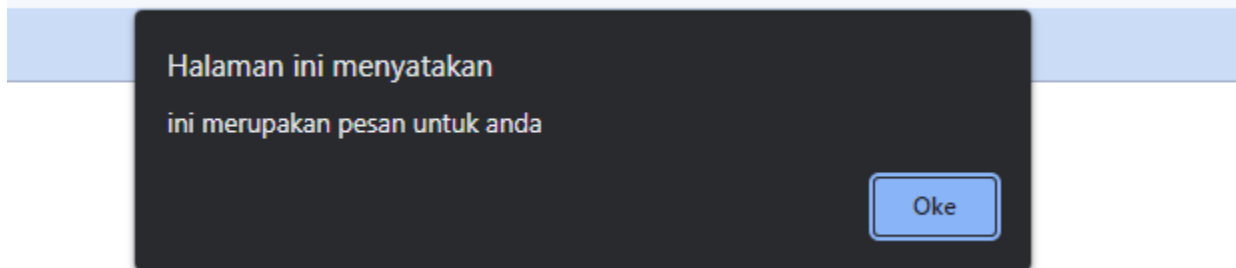
PERTEMUAN III

Script (InPut)

```
1 <html>
2 <head>
3 <title>Alert Box</title>
4 </head>
5 <body>
6   <script>
7
8     window.alert("ini merupakan pesan untuk anda");
9   </script>
10 </body>
11 </html>
12
```

Hasil (OutPut)

IS/Z%20PRAKTEK%20PEMROGRAMAN%20WEB%20(%20PRAKTIKUM)/RAMDAN%20SUWANDI%202



Script (InPut)

```
1 <html>
2   <head>
3     <title>skript JavaScript</title>
4   </head>
5   <body>
6     Percobaan memakai JavaScript:<BR>
7
8     <script language = "JavaScript">
9
10      document.write("Selamat Mencoba JavaScript<BR>"); document.write("semoga sukses");
11
12    </script>
13
14  </body>
15 </html>
16
```

Hasil (OutPut)

Percobaan memakai JavaScript:
Selamat Mencoba JavaScript
semoga sukses

Script (InPut)

```
1 <html>
2   <head>
3     <title>Pemasukan Data</title>
4   </head>
5   <body>
6     <script language = "javascript">
7
8       var nama = prompt("Siapa nama Anda?","Masukan nama anda"); document.write("Hai, " + nama);
9     </script>
10  </body>
11 </html>
```

Hasil (OutPut)

%20PRAKTEK%20PEMROGRAMAN%20WEB%20(%20PRAKTIKUM)/RAMDAN%20SUWANDI

Halaman ini menyatakan

Siapa nama Anda?

RAMDAN_SUWANDI_2130231100

Oke

Batal

Script (InPut)

```
1 <html>
2 <head>
3   | | <title>Contoh program javascript</title>
4 </head>
5   | <script language="javascript">
6
7   function pesan(){
8
9     alert ("Memanggil javascript lewat bod onload")
10  | | }
11 </script>
12   | <body onload=pesan()>
13 </body>
14 </html>
```

Hasil (OutPut)

Halaman ini menyatakan

Memanggil javascript lewat bod onload

Oke

Script (InPut)

```
1 <!DOCTYPE html>
2 <html lang="en">
3 <head>
4   <meta charset="UTF-8">
5   <meta http-equiv="X-UA-Compatible" content="IE=edge">
6   <meta name="viewport" content="width=device-width, initial-scale=1.0">
7   <title>Document</title>
8 </head>
9 <script type="text/Javascript">
10   function test(val1, val2){
11     document.write("<br>" + "Penjumlahan : angka 1 + angka 2 "+"<br>")
12     document.write(parseInt(ang1)+parseInt(ang2))
13     document.write("<br>" + "Pengurangan : angka 1 - angka 2 "+"<br>")
14     document.write(ang1-ang2)
15     document.write("<br>" + "Perkalian : angka 1 * angka 2 "+"<br>")
16     document.write(ang1*ang2)
17     document.write("<br>" + "Pembagian : angka 1 / angka 2 "+"<br>")
18     document.write(ang1/ang2);
19   }
20 </script>
21 <body>
22   <input type="button" name="button" value="arithmetic" onclick=test(9,4)>
23 </body>
24 </html>
```

Hasil (OutPut)

arithmetic

Penjumlahan : angka 1 + angka 2

TUGAS 3

Script (InPut)

```
1 <!DOCTYPE html>
2 <html lang="en">
3 <head>
4     <meta charset="UTF-8">
5     <meta http-equiv="X-UA-Compatible" content="IE=edge">
6     <meta name="viewport" content="width=device-width, initial-scale=1.0">
7     <link rel="stylesheet" type="text/css" href="main2.css">
8     <title>JS Aritmatika</title>
9 </head>
10 <script type="text/Javascript">
11     function simbol(){
12         var ang1 = document.getElementById("angka1"). value;
13         var ang2 = document.getElementById("angka2"). value;
14
15         document.write("<br>" + "Penjumlahan : angka 1 + angka 2 "+"<br>")
16         document.write(parseInt(ang1)+parseInt(ang2))
17         document.write("<br>" + "Pengurangan : angka 1 - angka 2 "+"<br>")
18         document.write(ang1-ang2)
19         document.write("<br>" + "Perkalian : angka 1 * angka 2 "+"<br>")
20         document.write(ang1*ang2)
21         document.write("<br>" + "Pembagian : angka 1 / angka 2 "+"<br>")
22         document.write(ang1/ang2);
23     }
24 </script>
25 <body class="box">
26     Masukkan angka 1 : <input type="number" id="angka1" class="border1">
27     Masukkan angka 2 : <input type="number" id="angka2" class="border2">
28     <input type="button" value="Operator" onclick=simbol() class="btn">
29
30
31 </body>
32 </html>
```

Hasil (OutPut)

Masukkan angka 1 :

Masukkan angka 2 :

Hasil (OutPut)

Penjumlahan : angka 1 + angka 2
100

Pengurangan : angka 1 - angka 2
0

Perkalian : angka 1 * angka 2
2500

Pembagian : angka 1 / angka 2
1

Script (InPut)

TER 3 UNKRIS > Z PRAKTEK PEMROGRAMAN WEB (PRAKTIKUM) > RAMDAN SUWANDI 2170231100 > Pertemuan 3 > Tugas Pertemuan 3 >

```
1  .jawaban{
2      background-color: rgb(6, 11, 54);
3      font-size: 100px;
4      text-align: center;
5      justify-content: center;
6      border-radius: 10px;
7      padding: 10px;
8      color: antiquewhite;
9  }
10 .tombol{
11     color: antiquewhite;
12     background-color: rgb(6, 11, 54);
13     padding: 20px;
14     border-radius: 10px;
15     transition: inset 0 0 0 0 20px;
16 }
17
18 .tombol:hover{
19     color: black;
20     transition: all 0.5s ease 0s;
21     background-color: cyan;
22 }
```

Script (InPut)

```
E: > SEMESTER 3 UNKRIS > Z PRAKTEK PEMROGRAMAN WEB ( PRAKTIKUM) > RAMDAN SUWANDI 2170231100 > Pertemuan 3 > Tu  
1  body {  
2      margin: 0;  
3      padding: 10px;  
4      display: flex;  
5      background-color: ■ white;  
6      font-size: 30px;  
7      justify-content: space-around;  
8      align-items: center;  
9      text-align: center;  
10 }  
11  
12 .border1{  
13     padding: 15px;  
14     background-color: ■ rgb(1, 154, 255);  
15     color: ■ white;  
16     border-radius: 15px;  
17     margin-top: 20px;  
18 }  
19  
20 .border2{  
21     margin-top: 20px;  
22     padding: 15px;  
23     background-color: ■ rgb(2, 196, 255);  
24     color: ■ white;  
25     border-radius: 15px;  
26 }  
27  
28 .btn{  
29     margin-top: 20px;  
30     align-items: center;  
31     background-color: ■ rgb(0, 195, 255);  
32     color: ■ white;  
33     padding: 15px;  
34     border-radius: 15px;  
35 }
```


Script (InPut)

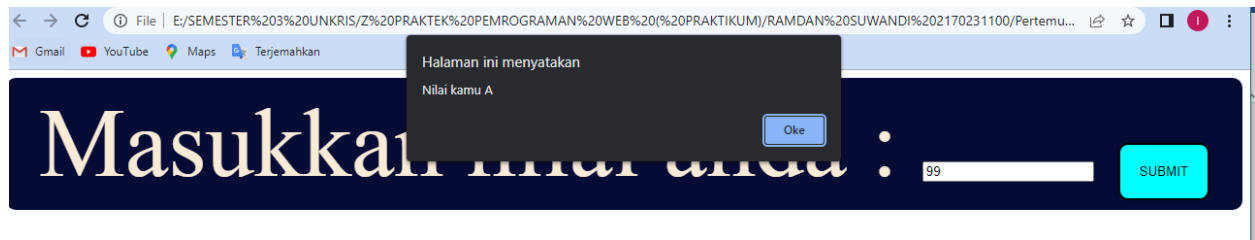
```
35   }
36
37  ✓ .btn:hover{
38    |   background-color: ■ rgb(0, 140, 255);
39    |   color: □ black;
40    |   transition: all 0.5s ease 0s;
41    |   cursor: pointer;
42  }
43
44  ✓ .box{
45    |   display: grid;
46    |   margin: 10px;
47  }
48
```

Script (InPut)

```
<> arithmetic.html # main.css # main2.css <> nilai.html X
E: > SEMESTER 3 UNKRIS > Z PRAKTEK PEMROGRAMAN WEB ( PRAKTIKUM ) > RAMDAN SUWANDI 2170231100 > Pertemuan 3 > Tu

1 <!DOCTYPE html>
2 <html lang="en">
3 <head>
4     <meta charset="UTF-8">
5     <meta http-equiv="X-UA-Compatible" content="IE=edge">
6     <meta name="viewport" content="width=device-width, initial-scale=1.0">
7     <link rel="stylesheet" type="text/css" href="main.css">
8     <title>Nilaimu</title>
9 </head>
10 <body>
11     <header class="jawaban">
12         Masukkan nilai anda : <input type="number" name="nilai" id="angka">
13         <button onclick="hasil()" class="tombol">SUBMIT</button>
14     <script type="text/JavaScript">
15         function hasil() {
16             var nilai = document.getElementById("angka"). value;
17             if(nilai >= 80 && nilai < 101){
18                 alert('Nilai kamu A')
19             }else if(nilai >= 70 && nilai <= 80){
20                 alert('Nilai kamu AB')
21             }else if(nilai >= 65 && nilai <= 71){
22                 alert('Nilai kamu B')
23             }else if(nilai >= 60 && nilai <= 66){
24                 alert('Nilai kamu C')
25             }else if(nilai >= 40 && nilai <= 56){
26                 alert('Nilai kamu D')
27             }else{
28                 alert('Nilai kamu E')
29             }
30         }
31     </script>
32 </header>
33 </body>
34 </html>
```

Hasil (OutPut)



PERTEMUAN IIII

Script (InPut)

E: > SEMESTER 3 UNKRIS > Z PRAKTEK PEMROGRAMAN WEB (PRAKTIKUM) > RAMDAN SUWANDI 2170231100 > Pertemuan 4 > latihan1.

```
1  <html>
2      <head>
3          <title>Variabel</title>
4      </head>
5      <body>
6          <?php
7              $nilai_1 = 10;
8              $nilai_2 = 3;
9              $nilai_3 = 2 * $nilai_1 + 8 * $nilai_2;
10             echo "nilai = ", $nilai_3;
11             echo "<br>";
12             $jumlah = $nilai_1 + $nilai_2;
13             echo "hasil dari $nilai_1 + $nilai_2 adalah : $jumlah"; echo "<br><br>";
14             echo "\"Nama : Agung Teguh Wibowo Almais\" <br>";
15             echo "NIM : 146060300111010";
16         ?>
17     </body>
18 </html>
19
20
```

Hasil (OutPut)

nilai = 44

hasil dari 10 + 3 adalah : 13

"Nama : Agung Teguh Wibowo Almais"

NIM : 146060300111010

Script (InPut)

```
<html>
    <head>
        <title>Pemrogram PHP dengan Array</title>
    </head>
    <body>
        <?php
            // Penuisan array dapat dibuat seperti berikut
            $nama[] ="Agung Teguh";
            $nama[] ="Wibowo";
            $nama[] ="Almais";
            echo $nama[1] . $nama[2] . $nama[0];
            echo "<br>";
        ?>
    </body>
</html>
```

Hasil (OutPut)

WibowoAlmaisAgung Teguh

Script (InPut)

```
<html>
  <head>
    <title>Konversi Tipe</title>
  </head>

  <body>
    <?php

      $a = 300.4;
      echo $a;
      echo "<br>";
      echo "tipe Double : ", doubleval($a), "<br>";
      echo "tipe Integer : ", intval($a), "<br>";
      echo "tipe String : ", strval($a), "<br>";

    ?>
  </body>
</html>
```

Hasil (OutPut)

300.4
tipe Double : 300.4
tipe Integer : 300
tipe String : 300.4

Script (InPut)

```
<html>
  <head>
    <title>Tanggalan</title>
  </head>
  <body>
    <?php
      echo date("m-F-Y, g:i:s a");
    ?>
  </body>
</html>
```

Hasil (OutPut)

11-November-2022, 9:08:25 am

Script (InPut)

```
<!DOCTYPE html>
<html>
  <head>
    <title>Latihan5</title>
  </head>
  <body>
    <form method="POST" action="postAct.php">
      <table width="400" align="center" cellpadding="2"
cellspacing="2">
        <tr>
          <td width="130">Nama</td>
          <td><input type="text" name="nama"></td>
        </tr>
        <tr>
          <td width="130">Email</td>
          <td><input type="text" name="email"></td>
        </tr>
        <tr>
          <td>
            <input type="submit" name="btnLogin" value="Login">
            <input type="reset" name="reset" value="Reset">
          </td>
        </tr>
      </table>
    </form>
  </body>
</html>

<?php
echo "<center>Nama :".$_POST['nama']. "</center><br>";
echo "<center>Email :".$_POST['email']. "</center><br>";
?>
```

```
<?php
include "inc.php";
echo $angka;
echo "<br>";
if ($angka==100){
    echo "Memuaskan";
}elseif ($angka<100&&$angka>=85) {
    echo "Sangat Baik";
}elseif ($angka<85&&$angka>=70) {
    echo "Baik";
}elseif ($angka<70&&$angka>=55) {
    echo "Cukup";
}elseif ($angka<55&&$angka>=0) {
    echo "Kurang";
}
?>
```

Hasil (OutPut)

90

Sangat Baik

Script (InPut)

```
<?php
if (isset($variable_cookies)) {
    echo 'Variable cookiesnya "$variable_cookies" nilainya adalah'
    .$variable_cookies;
}
else {
    echo "Variable cookies belum diterapkan";
}
?>
```

```
<?php
setcookie("variable_cookies","ini adalah variable cookies",time()+60);
echo <"a href=cekcookies.php>Cek Cookies</a>"
?>
```

Hasil (OutPut)

Variable cookies belum diterapkan

Script (InPut)

```
<!DOCTYPE html>
<html>
<head>
    <title></title>
</head>
<body>
<form method="POST" action="hasilkirim.php">
    <table width="400" align="center" cellpadding="2" cellspacing="2">
        <tr>
            <td width="130">Nama</td>
            <td><input type="text" name="nama"></td>
        </tr>
        <tr>
            <td colspan="2" align="center">
                <input type="submit" name="btnLogin" value="Kirim">
                <input type="reset" name="reset" value="Reset">
            </td>
        </tr>
    </table>
</form>
</body>
</html>
```

```
<?php
echo "Data Kosong"
?>
```

```
<?php
if (empty($_POST['name'])) {
    header("Location:kosong.php");
} else {
    echo "<center>Nama :".$_POST['nama'].</center><br>";
}
?>
```

Hasil (OutPut)

Data Kosong

Script (InPut)

```
<!DOCTYPE html>
<html Lang="en">
<head>
  <meta charset="UTF-8">
  <meta http-equiv="X-UA-Compatible" content="IE=edge">
  <meta name="viewport" content="width=device-width, initial-scale=1.0">
  <title>Perhitungan Luas</title>
</head>
<body>
  <form action="" method="post">
    <table border=0>
      <tr>
        <td>Panjang Persegi Panjang<br>
        <td>:<br>
        <td><input type="text" name="panjang"><br>
      </tr>
      <tr>
        <td>Lebar Persegi Panjang<br>
        <td>:<br>
        <td><input type="text" name="lebar"><br>
```

```
    </tr>
    <tr>
      <td><input type="submit" name="input-data" value=Input>
    </tr>
  </table>
</form>
<h5> Hasil Perhitungan Luas Persegi Panjang </h5>
<?php
  if (isset ($_POST["input-data"]))
  {
    $panjang=$_POST["panjang"];
    $lebar=$_POST["lebar"];
    $luas= $panjang*$lebar;
    echo "Panjang Persegi Panjang Adalah : $panjang <br>";
    echo "Lebar Persegi Panjang Adalah : $lebar <br>";
    echo "Rumus : $panjang * $lebar <br>";
    echo "Hasil : $luas";
  }
?>
</body>
</html>
```

Hasil (OutPut)

Panjang Persegi Panjang :

Lebar Persegi Panjang :

Hasil Perhitungan Luas Persegi Panjang

Panjang Persegi Panjang Adalah : 10
Lebar Persegi Panjang Adalah : 20
Rumus : $10 * 20$
Hasil : 200

TUGAS IIII (BIO)

Script (InPut)

```
<!DOCTYPE html>
<html Lang="en">
<head>
  <meta charset="UTF-8">
  <meta http-equiv="X-UA-Compatible" content="IE=edge">
  <meta name="viewport" content="width=device-width, initial-scale=1.0">
  <link rel="stylesheet" href="main.css">
  <title>Bio PHP no database, FADEL</title>
</head>
<body class="content">
  <table border=0>
    <form action="Hasil.php" method="POST">
      <tr>
        <td>NIM</td>
        <td>:</td>
        <td><input type="text" name="NPM"></td>
      </tr>

      <tr>
        <td>Nama Lengkap</td>
        <td>:</td>
        <td><input type="text" name="Nama"></td>
      </tr>

      <tr>
        <td>Masa Study</td>
        <td>:</td>
        <td><input type="text" name="Tahun" size=5> Tahun <input type="text"
```

```

name=Bulan size=5> Bulan</td>
</tr>

<tr>
<td>IPK Terakhir</td>
<td>:</td>
<td><input type=text name=IPK size=5></td>
</tr>

<tr>
<td>Jurusan</td>
<td>:</td>
<td>
<input type=radio name="jurusan" value="TI">Teknik Informatika
<input type=radio name="jurusan" value="Elektro">Teknik
Elektro
<input type=radio name="jurusan" value="Sipil">Teknik Sipil
<input type=radio name="jurusan" value="Industri">Teknik
Industri
</td>
</tr>
<tr>
<td> </td>
<td> </td>
<td><input type="submit" name="submit" value="INPUT DATA">
<input type="reset" name="reset" value="BERSIH"></td>
</tr>

</table>
</form>
</body>
</html>
</body>
</html>

```

```

<!DOCTYPE html>
<html>
  <head>
    <title>Biodata</title>
  </head>

  <body>
    <?php
      $npm=$_POST['NPM'];
      $Nama=$_POST['Nama'];
      $IPK=$_POST['IPK'];
      $Tahun=$_POST['Tahun'];
      $Bulan=$_POST['Bulan'];
      $jurusan=$_POST['jurusan'];
    ?>
    <table border="1" cellpadding="5" cellspacing="0">
      <tr>
        <td>NPM</td>
        <td> <?php echo $npm ?> </td>
      </tr>
      <tr>
        <td>Nama Lengkap</td>
        <td> <?php echo $Nama ?> </td>
      </tr>
      <tr>
        <td>Lama Study</td>
        <td> <?php echo $Tahun ?> Tahun, <?php echo $Bulan ?> Bulan </td>

```

```

      </tr>
      <tr>
        <td>IPK Terakhir</td>
        <td> <?php echo $IPK ?> </td>
      </tr>
      <tr>
        <td>Jurusan</td>
        <td> <?php echo $jurusan ?> </td>
      </tr>
    </table>
  </body>
</html>

```

```

.content {
  background-color: rgb(21, 224, 102);
  font-size: 20px;
}

```

TUGAS IIII (2)

Script (InPut)

```
<!DOCTYPE html>
<html Lang="en">
<head>
  <meta charset="UTF-8">
  <meta http-equiv="X-UA-Compatible" content="IE=edge">
  <meta name="viewport" content="width=device-width, initial-scale=1.0">
  <title>TEST KUY!</title>
</head>
<body>
  <?php
    $nilai_1 = 10;
    $nilai_2 = 3;
    $nilai_3 = 2 * $nilai_1 + 8 * $nilai_2;
    echo "Nilai = ", $nilai_3;
    echo "<br>";
    $jumlah = $nilai_1 + $nilai_2;
    echo "Hasil dari $nilai_1 + $nilai_2 adalah : $jumlah";
    echo "<br><br>";
    echo "\"Nama : Fadel Bukhori Ferdianto\" <br>";
    echo "NIM : 2170231050";

  ?>
  <?php
    echo "<br>";
    echo "<br>";
```

```

?>
<?php
    echo "<br>";
    echo "<br>";

    $a = 300.4;
    echo $a;

    echo "<br>";
    echo "Tipe Double ; ", doubleval($a), "<br>";
    echo "Tipe Integer ; ", intval($a), "<br>";
    echo "Tipe String ; ", strval($a);
    echo "<br>";

    echo "<br>";
    echo date("m-F-Y, g:i:s a");
    echo "<br>";
    echo date("m/F/Y, g:i:s a");
    echo "<br>";
    echo date("m.F.Y, g:i:s a");
?>
</body>
</html>

```

Hasil (OutPut)

Nilai = 44
 Hasil dari 10 + 3 adalah : 13

 "Nama : Fadel Bukhori Ferdianto"
 NIM : 2170231050

 300.4
 Tipe Double ; 300.4
 Tipe Integer ; 300
 Tipe String ; 300.4

 11-November-2022, 9:24:37 am
 11/November/2022, 9:24:37 am
 11.November.2022, 9:24:37 am

TUGAS IIII (3)

Script (InPut)

```
<!DOCTYPE html>
<html Lang="en">
<head>
  <meta charset="UTF-8">
  <meta http-equiv="X-UA-Compatible" content="IE=edge">
  <meta name="viewport" content="width=device-width, initial-scale=1.0">
  <link rel="stylesheet" type="text/css" href="style.css">
  <title>LOGIN WEB FADEL</title>
</head>
<body>
  <form method="POST" action="login.php">
    <div class="atas">
      <div class="kotak">
        <h1>KUY UNIVERSITY</h1>
        <div class="inputbox">
          <input type="text" name="nama">
          <span>Name</span>
        </div>
        <div class="inputbox">
          <input type="text" name="username">
          <span>Username</span>
        </div>
```

```
      </div>
      <div class="inputbox">
        <input type="text" name="username">
        <span>Username</span>
      </div>
      <div class="inputbox">
        <input type="password" name="password">
        <span>Password</span>
      </div>
      <div class="inputbox">
        <input type="email" name="email">
```



```

        <span>E-mail</span>
        <i></i>
    </div>
    <input type="submit" value="Sign-in" class="tombol">
    <input type="submit" value="Sign-up" class="tombol">
</div>
</div>
</form>
</body>
</html>

```

```

<!DOCTYPE html>
<html lang="en">
<head>
    <meta charset="UTF-8">
    <meta http-equiv="X-UA-Compatible" content="IE=edge">
    <meta name="viewport" content="width=device-width, initial-scale=1.0">
    <link rel="stylesheet" type="text/css" href="main.css">
    <title>KUYSITE</title>
</head>
<body>
    <?php
$username=$_POST['username'];
$name=$_POST['nama'];
$password=$_POST['password'];
$email=$_POST['email'];
?>
    <header>
        <h1 class="logo">KUYSITE</h1>
    </header>
    <p class="content"><?php echo "$name Telah Login Pada "; echo
date("m-F-Y, g:i:s a"); ?></p>
    <div class="navbar-container">
        <ul>

```

```

            <li><a href="#">CLICK ME !</a></li>
        </ul>
    </div>
    <div>
        <footer>
            <h1 class="footer-pertama">My Info</h1>
            <p class="p-footer">Username : <?php echo $username ?></p>
            <p>Email : <?php echo $email ?></p>
        </footer>
    </div>
</body>
</html>

```

```
header{
  padding: 10px;
  background-color: #1a2238;
  color: white;
}
.Logo {
  text-align: center;
  cursor: pointer;
}
.content {
  background-color: rgb(165, 174, 182);
  margin: 5px;
  text-align: center;
  border-radius: 10px;
  padding: 10px;
}
```

```
ul{
  margin: 5px;
  border-radius: 10px;
  background-color: #1a2238;
  display: flex;
  align-items: center;
  justify-content: space-around;
  padding: 30px;
  list-style-type: none;
}

a{
  background-color: #FF6A3D;
  padding: 10px;
  border-radius: 10px;
  text-decoration: none;
  color: aliceblue;
  font-family: 'Exo 2', sans-serif;;
}

a:hover{
  transition: all .5s ease 0s;
  color: black;
  background-color: aquamarine;
}

footer {
  background-color: #1a2238;
  margin: 20px;
```

```
*, html, body {
    margin: ;
    padding: ;
}

body {
    background: url('gambar1.jpg');
    background-size: 100%;
}

.kotak {
    color: white;
    font-family: Arial, Helvetica, sans-serif;
    position: relative;
    padding-left: 2%;
}

.atas {
    position: relative;
    width: 290px;
    height: 240px;
    background-color: rgba(17, 9, 90, 0.437);
    padding-top: 5px;
    padding-bottom: 5px;
    padding-left: 5px;
    padding-right: 0px;
    border-radius: 2px;
```

```
}

.h1 {
    text-align: center;
}

.inputbox {
    position: relative;
    margin: 10px;
}

.tombol {
    margin-top: 1px;
    margin-left: 25px;
```

```
border-radius: 50px;
}

.tombol:hover {
  background-color: black;
  transition: all 1s ease-in-out 0s;
  color: yellow;
}
```