



Simulator &gt; Strategy

## strategyv1-3390

Total Return : 160.59%

Total trades : 281

1h

sui

Forecast

-

Forecast Time

Next Forecast

06 Aug 2025  
07:00:00

Historical performance

1d Return

-2.42%

7d Return

3.49%

15d Return

-17.75%

30d Return

-9.11%

45d Return

-6.90%

60d Return

5.97%

Entry Price

3.48897

Current Price

0

Current PNL

0%

## Strategies

### General

name	strategyv1_3390
symbol	sui
time horizon	1h
data exchange	bybit
use_ml	False
use_pattern	True
use_filters	True
is_live	True
simulator	True
execution	False
priority	ml
use_fib_levels	False
use_head_shoulders	False
use_cup_handle	False

### Filters

filters_use_rsi	False
filters_use_stoch_rsi	False
filters_use_bbands	False
filters_use_sma	False
filters_use_ema	True
filters_use_macd	False
filters_use_psar	False
filters_use_adx	True
filters_use_stoch_osc	False
filters_use_longshort	False
filters_percent_required	46

### ADX

adx_window	10
------------	----

### Patterns Use

patterns_use_complete_patterns	True
patterns_use_incomplete_patterns	bat,cypher
patterns_list_complete_patterns	butterfly,cypher
patterns_list_incomplete_patterns	bat,cypher
patterns_window	7
patterns_sl_ratio	0.6
patterns_tp1_ratio	0.8
patterns_tp2_ratio	2.0
patterns_allowed_error	0.58
patterns_tie_breaker	ml

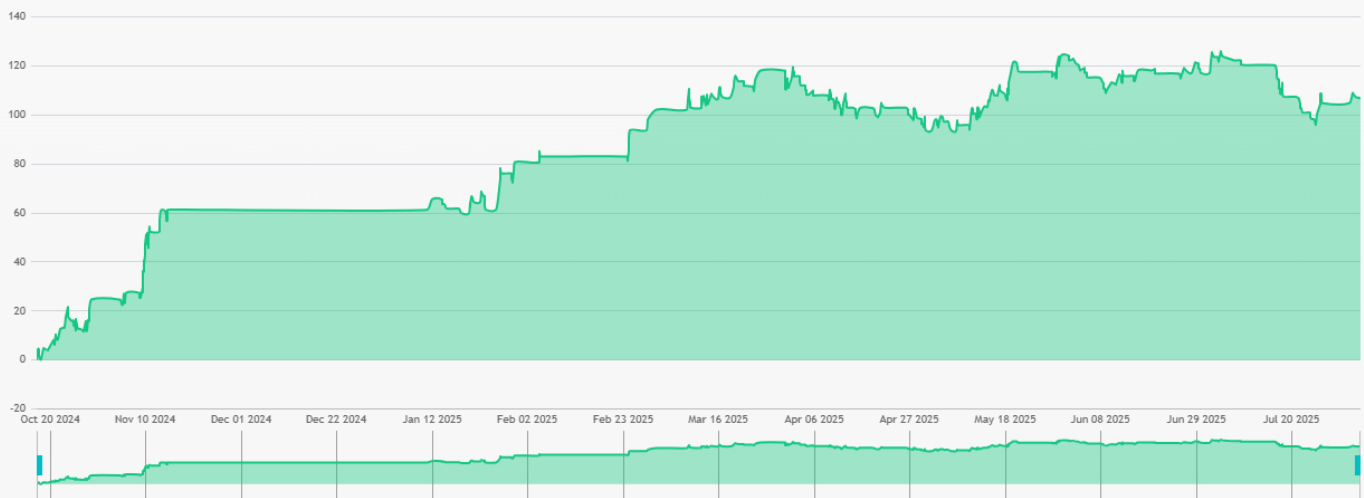
### EMA

ema_window	18
------------	----

### Live

live_tp_sl	static
live_tp_percent	4.3
live_sl_percent	1.74

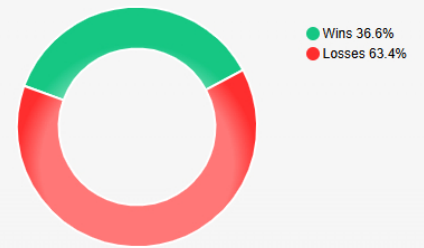
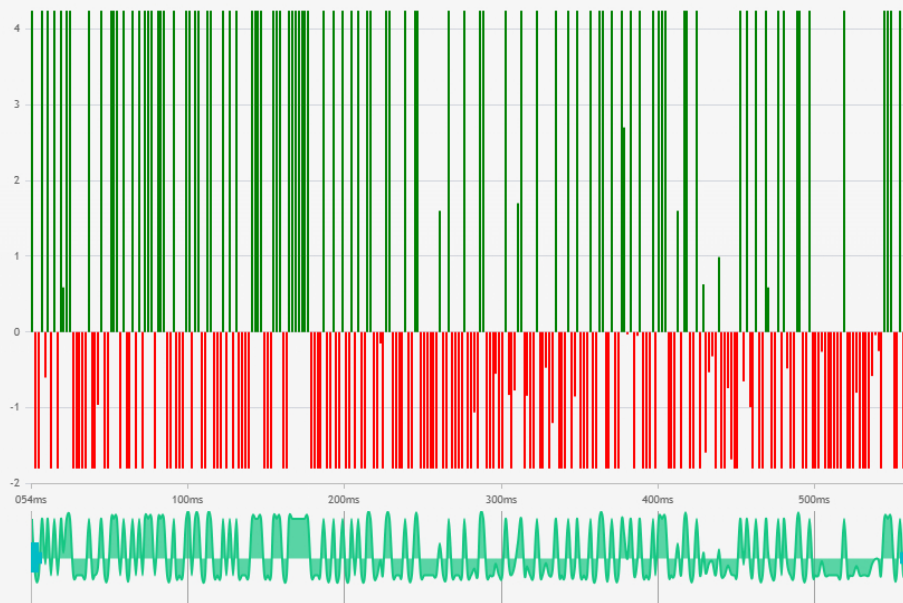
### Cummulative PNL



## In-depth Analysis and Details

### Individual PNL

### Win/Loss



Comprehensive Evaluatory Metrics

Performance Metrics	
Returns	
Total Return	160.59
Daily Return	0.72
weekly return	2.53
monthly return	8.78
CAGR (Compound Annual Growth Rate)	232.46
Ratios	
sharpe ratio	1.49
sortino ratio	3.11
calmar ratio	8.94
alpha	42.26
beta	0.06
r2	0.01
information ratio	-0.05
treynor ratio	28.14
profit factor	1.34
omega ratio	1.34
gain to pain ratio	-1.34
payoff ratio	5.97
cpc ratio	0.22
risk return ratio	0.09
common sense ratio	2.35

Profitability Metrics	
Profits and Losses	
total profit	413.2
total loss	
net profit	104.6
risk return ratio	0.09
common sense ratio	2.35
conditional drawdown at risk	-7.32
avg profit per trade	4.01
avg loss per trade	-0.67
profit loss ratio	5.97

Risk Metrics	
Drawdowns	
max drawdown	-26
max drawdown days	21
avg drawdown	-8.86
avg drawdown days	5.63
current drawdown	-19.6
current drawdown days	0
drawdown duration	290
conditional drawdown at risk	-7.32
ulcer index	10.9
risk of ruin	4.46
Value at Risk (VaR)	
var_95	-3.47
cvar_95	-4.39
Deviations	
downside deviation	1.53
Volatility	
volatility	2.54
annualized volatility	48.61

Statistical Metrics	
Distribution Metrics	
skewness	0.43
kurtosis	6.82

Monthly and Weekly Metrics	
Weekly	
winning weeks	22
losing weeks	20
Monthly	
winning months	5
losing months	5
positive months (%)	50
negative months (%)	50

Trade Metrics	
Long Trades	
Total long Return	-100
avg long Return per trade	-100
num long trades	-100
win rate long trades	-100
avg long trade duration	-100
max long trade Return	-100
min long trade Return	-100
Long Trades Percent	-100
Short Trades	
Total Short Return	-100
avg short Return per trade	-100
num short trades	-100
win rate short trades	-100
avg short trade duration	-100
max short trade Return	-100
min short trade Return	-100
Short Trades Percent	-100
Overall Trades	
number of trades	281
win rate	36.65
loss rate	63.35
average win	4.01
average loss	-0.67
average trade duration	0.52
largest win	4.24
largest loss	-1.8
consecutive wins	1
consecutive losses	25
avg trade return	0.19
profitability per trade	0.37
common sense ratio	2.35
recovery factor	4.02

Strategy Ledger

#	Time	Action	Price	Quantity	DNI Percent	DNI Sum	Balance
---	------	--------	-------	----------	-------------	---------	---------

#	Time	Action	Price	Quantity	P/L Percent	P/L Sum	Balance
1	04 Aug 2025 13:35:00	stop_loss	3.48897	2652.0963	-1.8	104.6	2604.36
2	04 Aug 2025 10:00:00	sell	3.4293	2652.0963	-0.12	106.4	2652.1
3	04 Aug 2025 10:00:00	direction_change	3.4293	2668.8377	-0.57	106.52	2653.69
4	03 Aug 2025 22:00:00	buy	3.4468	2668.8377	-0.06	107.09	2668.84
5	03 Aug 2025 08:03:31	stop_loss	3.4252	2719.3874	-1.8	107.15	2670.44
6	02 Aug 2025 17:00:00	sell	3.3666	2719.3874	-0.06	108.95	2719.39
7	02 Aug 2025 16:16:00	take_profit	3.344332	2610.3429	4.24	109.01	2721.02
8	02 Aug 2025 02:00:00	sell	3.4946	2610.3429	-0.06	104.77	2610.34
9	27 Jul 2025 00:46:00	stop_loss	4.134289	2659.7932	-1.8	104.83	2611.91
10	26 Jul 2025 18:00:00	buy	4.2075	2659.7932	-0.06	106.63	2659.79

1–10 of 562

←

1

2

3

4

5

...

57

→

Rows per page: 10 ▾

ALPHA EDGE

TRADING

Disclaimer

This website does not provide financial, investment, or trading advice. The content is for informational purposes only and should not be considered as guidance for buying, selling, or holding any cryptocurrency. Always do your own research and consult a financial expert before making any investment decisions.

© 2024 . All rights reserved.

Announcements



Take Off 🚀 — We're live.  
We are live with financial market predictions!

Find us   