

Cucumber Report

01-Feb-2024, 11:29:11 AM

Start : Feb 01, 11:27:48.480 AM

End : Feb 01, 11:29:10.549 AM

Duration : 1 m 22.069 s

Features

Scenarios

Steps

PASSED - 0
FAILED - 1
SKIPPED - 0

PASSED - 0
FAILED - 1
SKIPPED - 0

PASSED - 1
FAILED - 1
SKIPPED - 3



Feature		Scenario				Step			
Name	Duration	T	P	F	S	T	P	F	S
<u>Employee Creation</u>	1 m 22.069 s	1	0	1	0	5	1	1	3

#	Feature Name	Scenario Name
1	<u>Employee Creation</u>	<u>HR manager creates a new employee record</u>

<i>TAG</i>	<i>Scenario</i>				<i>Feature</i>			
<i>Name</i>	<i>T</i>	<i>P</i>	<i>F</i>	<i>S</i>	<i>T</i>	<i>P</i>	<i>F</i>	<i>S</i>
<i>@EmployeeCreation</i>	<i>1</i>	<i>0</i>	<i>1</i>	<i>0</i>	<i>1</i>	<i>0</i>	<i>1</i>	<i>0</i>





#	Feature Name	T	P	F	S	Duration
1	<u>Employee Creation</u>	1	0	1	0	1 m 22.069 s

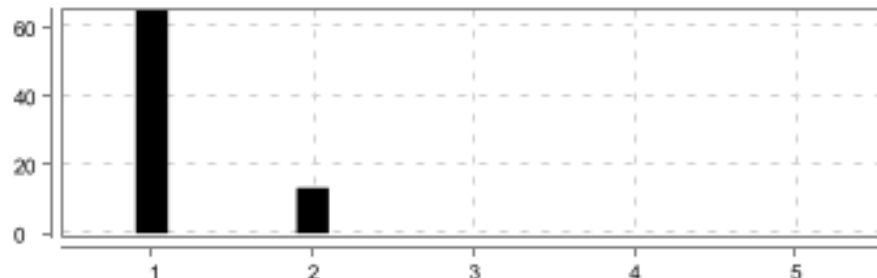



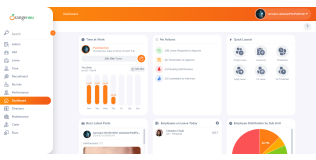
#	Feature Name	Scenario Name	T	P	F	S	Duration
1	<u>Employee Creation</u>	<u>HR manager creates a new employee record</u>	5	1	1	3	1 m 22.065 s


Employee Creation

FAILED	DURATION - 1 m 22.069 s	Scenarios Total - 1 Pass - 0 Fail - 1 Skip - 0		Steps Total - 5 Pass - 1 Fail - 1 Skip - 3	
/ 11:27:48.480 AM // 11:29:10.549 AM /					

HR manager creates a new employee record

<div>FAILED</div> <div>DURATION - 1 m 22.065 s</div>			<div>Steps</div> <div>Total - 5</div> <div>Pass - 1</div> <div>Fail - 1</div> <div>Skip - 3</div>	
/ 11:27:48.484 AM // 11:29:10.549 AM /				
Employee Creation				
@EmployeeCreation				

#	Step / Hook Details	Status	Duration
1	Given User is logged as an HR manager	PASSED	1 m 4.871 s
	AFTER_STEP - com.orangehrm.hooks.AppHooks.stepScreenshot(io.cucumber.java.Scenario)	PASSED	0.219 s
			
2	And User creates the employee page	FAILED	13.221 s
	<p>org.openqa.selenium.NoSuchElementException: no such element: Unable to locate element: {"method":"xpath","selector":"//a[text()='Add Employee']"} (Session info: chrome=120.0.6099.227) For documentation on this error, please visit: https://www.selenium.dev/documentation/webdriver/troubleshooting/errors#no-such-element-exception Build info: version: '4.14.0', revision: 'e5a96349ce' System info: os.name: 'Windows 11', os.arch: 'amd64', os.version: '10.0', java.version: '11.0.19' Driver info: org.openqa.selenium.chrome.ChromeDriver Command: [f82ca24b111cf176a2c3fd1e15bf5939, findElement {using=xpath, value=//a[text()='Add Employee']}] Capabilities {acceptInsecureCerts: false, browserName: chrome, browserVersion: 120.0.6099.227, chrome: {chromedriverVersion: 120.0.6099.109 (3419140ab66..., userDataDir: C:\Users\rames\AppData\Loca...}, fedcm:accounts: true, goog:chromeOptions: {debuggerAddress: localhost:55476}, networkConnectionEnabled: false, pageLoadStrategy: normal, platformName: windows, proxy: Proxy(), se:cdp: ws://localhost:55476/devtoo..., se:cdpVersion: 120.0.6099.227, setWindowRect: true, strictFileInteractability: false, timeouts: {implicit: 0, pageLoad: 300000, script: 30000}, unhandledPromptBehavior: dismiss and notify, webauthn:extension:credBlob: true, webauthn:extension:largeBlob: true,</p>		

#	Step / Hook Details	Status	Duration
	<p>webauthn:extension:minPinLength: true, webauthn:extension:prf: true, webauthn:virtualAuthenticators: true} Session ID: f82ca24b111cf176a2c3fd1e15bf5939</p> <p>at java.base/jdk.internal.reflect.NativeConstructorAccessorImpl.newInstance0(Native Method) at java.base/jdk.internal.reflect.NativeConstructorAccessorImpl.newInstance(NativeConstructorAccessorImpl.java:62) at java.base/jdk.internal.reflect.DelegatingConstructorAccessorImpl.newInstance(DelegatingConstructorAccessorImpl.java:45) at java.base/java.lang.reflect.Constructor.newInstance(Constructor.java:490) at org.openqa.selenium.remote.codec.w3c.W3CHttpResponseCodec.createException(W3CHttpResponseCodec.java:200) at org.openqa.selenium.remote.codec.w3c.W3CHttpResponseCodec.decode(W3CHttpResponseCodec.java:133) at org.openqa.selenium.remote.codec.w3c.W3CHttpResponseCodec.decode(W3CHttpResponseCodec.java:52) at org.openqa.selenium.remote.HttpCommandExecutor.execute(HttpCommandExecutor.java:191) at org.openqa.selenium.remote.service.DriverCommandExecutor.invokeExecute(DriverCommandExecutor.java:196) at org.openqa.selenium.remote.service.DriverCommandExecutor.execute(DriverCommandExecutor.java:171) at org.openqa.selenium.remote.RemoteWebDriver.execute(RemoteWebDriver.java:602) at org.openqa.selenium.remote.ElementLocation\$ElementFinder\$2.findElement(ElementLocation.java:165) at org.openqa.selenium.remote.ElementLocation.findElement(ElementLocation.java:59) at org.openqa.selenium.remote.RemoteWebDriver.findElement(RemoteWebDriver.java:359) at org.openqa.selenium.remote.RemoteWebDriver.findElement(RemoteWebDriver.java:353) at com.openorangephrm.actions.orangehrmActions.click(orangehrmActions.java:196) at com.openorangephrm.pages.PIMPage.clickOnAddEmployeeButton(PIMPage.java:58) at com.orangehrm.steps.EmployeeCreationSteps.user_creates_the_employee_page(EmployeeCreationSteps.java:33) at ?.User creates the employee page(file:///C:/AutomationProjects/OrangeHRM/src/test/resources/OrangeHRMFeatures/EmployeeCreation.feature:7) * Not displayable characters are replaced by '?'. </p>		
	<p>AFTER_STEP - com.orangehrm.hooks.AppHooks.stepScreenshot(io.cucumber.java.Scenario)</p> 	PASSED	0.127 s
3	When User enters all the required employee details	SKIPPED	0.003 s
4	And click on the Create Employee button	SKIPPED	0.000 s
5	Then the employee record should be saved correctly in the system	SKIPPED	0.001 s
	<p>AFTER - com.orangehrm.hooks.AppHooks.tearDown(io.cucumber.java.Scenario)</p> <p><u>H_R_m_a_n_a_g_e_r_c_r_e_a_t_e_s_a_n_e_w_e_m_p_l_o_y_e_e_r_e_c_o_r_d</u></p>	PASSED	0.161 s

#	Step / Hook Details	Status	Duration
			