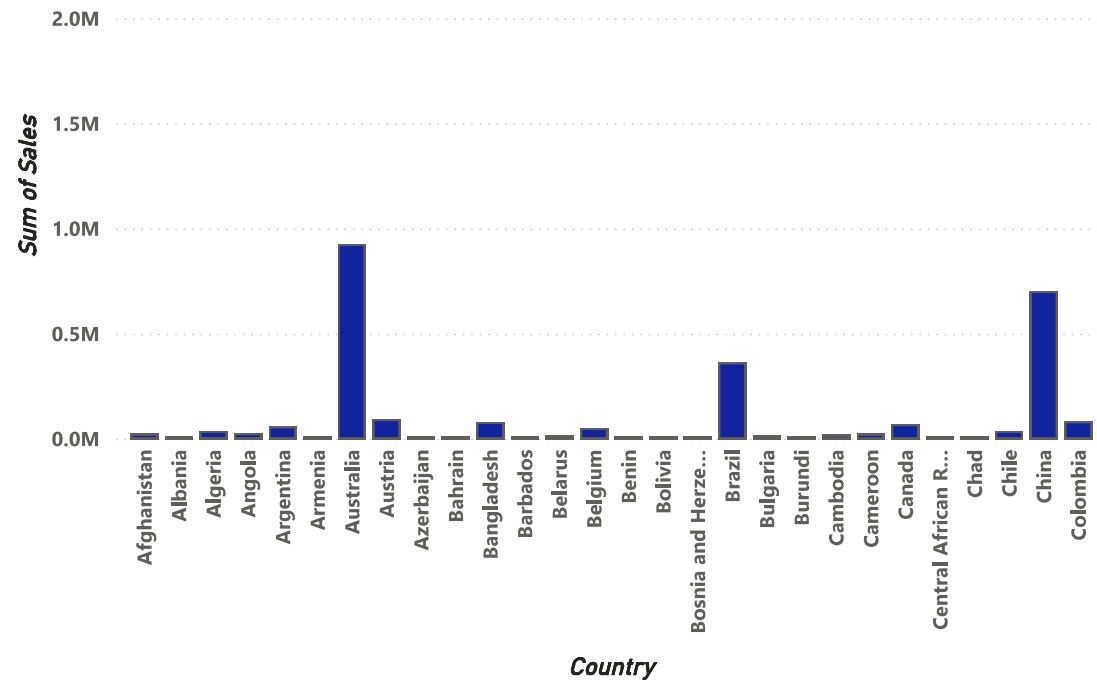
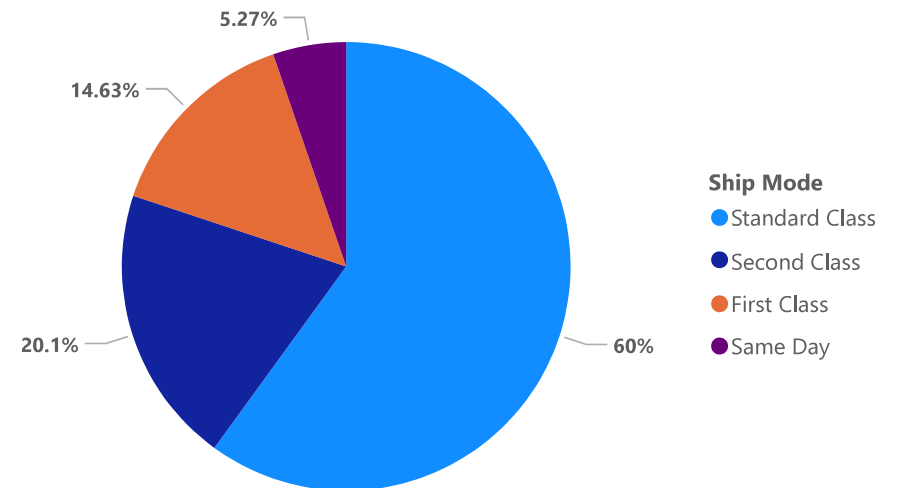


HILLTON ENTERPRISES MARKET ANALYSIS REPORT

Sum of Sales by Country



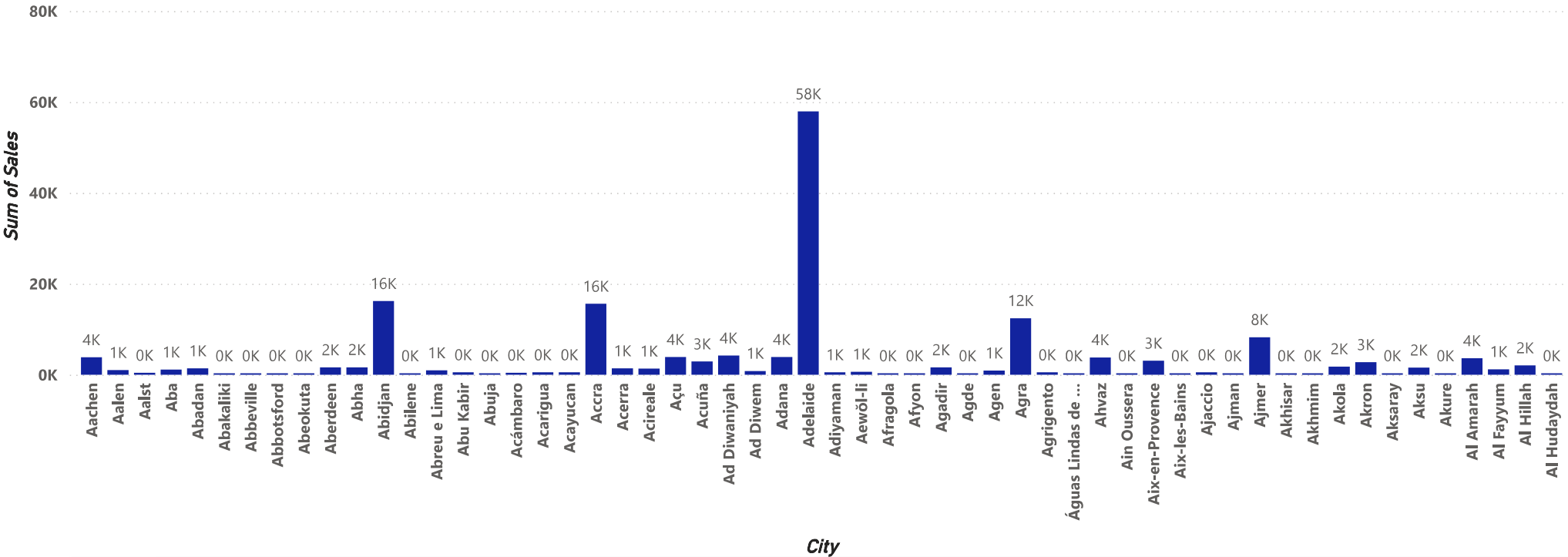
%GT Count of Ship Mode



NEXT



Sum of Sales by City



1.47M

Total profit

7.33K

Sum of Discount

51K

No of orders

BACK



NEXT



CITY HIERARCHY TABLE

City	State	Region	Market
Aachen	North Rhine-Westphalia	Central	EU
Aalen	Baden-Württemberg	Central	EU
Aalst	East Flanders	Central	EU
Aba	Abia	Africa	Africa
Abadan	Khuzestan	EMEA	EMEA
Abakaliki	Ebonyi	Africa	Africa
Abbeville	Picardy	Central	EU
Abbotsford	British Columbia	Canada	Canada
Abeokuta	Ogun	Africa	Africa
Aberdeen	Scotland	North	EU
Aberdeen	South Dakota	Central	US
Abha	'Asir	EMEA	EMEA
Abidjan	Lagunes	Africa	Africa
Abilene	Texas	Central	US
Abreu e Lima	Pernambuco	South	LATAM
Abu Kabir	Ash Sharqiyah	Africa	Africa
Abuja	Abuja Capital Territory	Africa	Africa
Acámbaro	Guanajuato	North	LATAM
Acarigua	Portuguesa	South	LATAM
Acayucan	Veracruz	North	LATAM
Accra	Greater Accra	Africa	Africa
Acerra	Campania	South	EU
Acireale	Sicily	South	EU
Açu	Rio Grande do Norte	South	LATAM
Acuña	Coahuila	North	LATAM

COUNTRY HIERARCHY TABLE

Country	Region	Market
Afghanistan	Central Asia	APAC
Albania	EMEA	EMEA
Algeria	Africa	Africa
Angola	Africa	Africa
Argentina	South	LATAM
Armenia	EMEA	EMEA
Australia	Oceania	APAC
Austria	Central	EU
Austria	EMEA	EMEA
Azerbaijan	EMEA	EMEA
Bahrain	EMEA	EMEA
Bangladesh	Central Asia	APAC
Barbados	Caribbean	LATAM
Belarus	EMEA	EMEA
Belgium	Central	EU
Benin	Africa	Africa
Bolivia	South	LATAM
Bosnia and Herzegovina	EMEA	EMEA
Brazil	South	LATAM
Bulgaria	EMEA	EMEA
Burundi	Africa	Africa
Cambodia	Southeast Asia	APAC
Cameroon	Africa	Africa
Canada	Canada	Canada
Central African Republic	Africa	Africa
Chad	Africa	Africa

SHIP MODE

Ship Mode	Sum of Sales
First Class	18,30,976.14
Same Day	6,67,201.98
Second Class	25,65,671.68
Standard Class	75,78,652.11
Total	1,26,42,501.91

BACK

