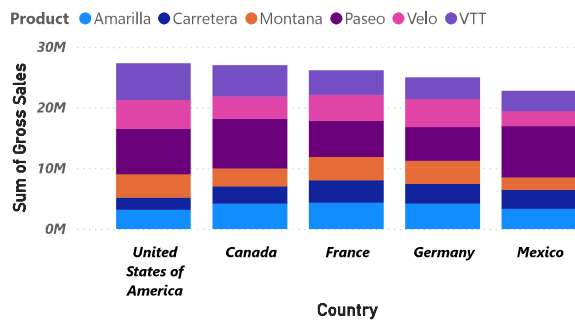
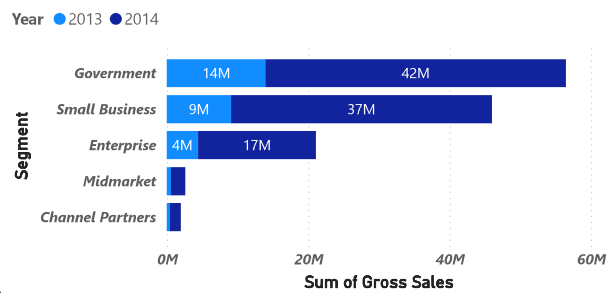


Ben Hobbs & Co - Sales and Financial Report - 2013 & 2014

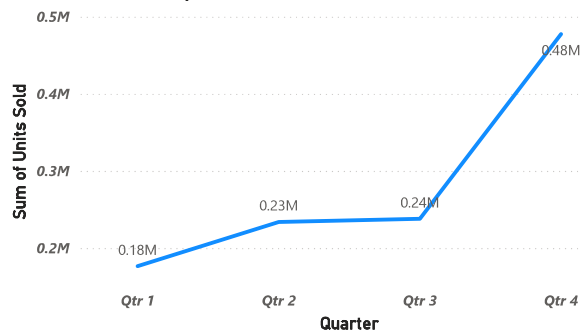
Sum of Gross Sales by Country and Product



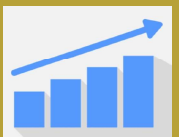
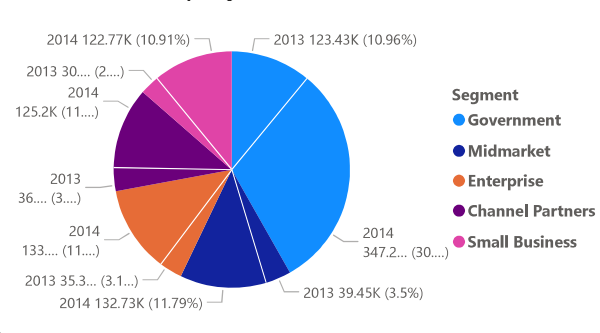
Sum of Gross Sales by Segment and Year



Sum of Units Sold by Quarter

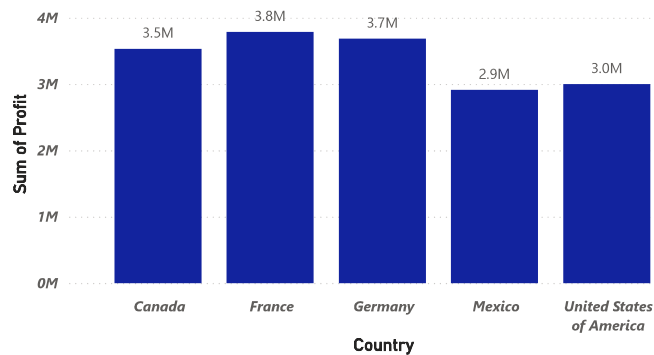


Sum of Units Sold by Segment and Year

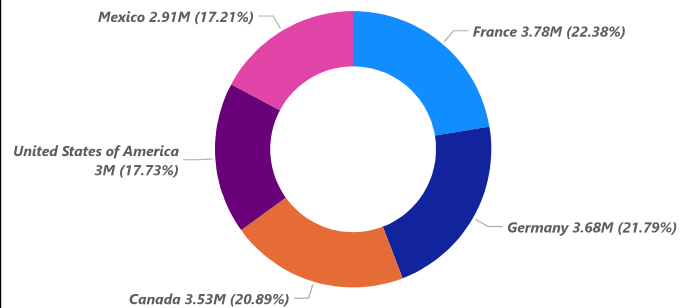


→ Next Page

Sum of Profit by Country



Sum of Profit by Country



Year

Select all

2013

2014

Product

- Select all
- Amarilla
- Carretera
- Montana
- Paseo
- Velo
- VTT

Product Year Sum of Profit

Amarilla	2013	7,81,949.53
Amarilla	2014	20,32,154.53
Carretera	2013	38,768.86
Carretera	2014	17,88,036.03
Montana	2013	4,57,758.04
Montana	2014	16,56,996.84
Paseo	2013	10,99,853.09
Paseo	2014	36,97,584.86
Velo	2013	6,21,949.76
Velo	2014	16,84,042.71
VTT	2013	8,78,185.23
VTT	2014	21,56,422.79
Total		1,68,93,702.26

16.89M

Total Profit

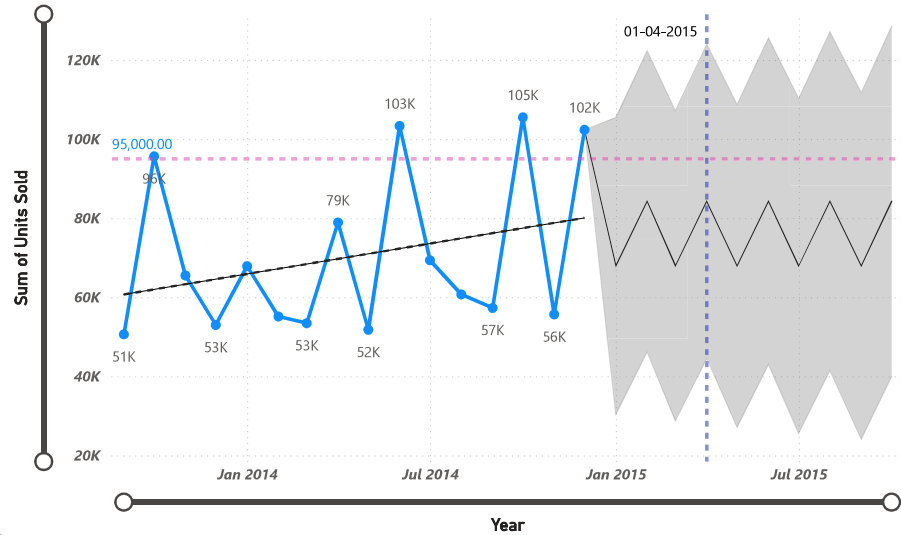
13.15K

Average Discount

Next Page

Back Page

Sum of Units Sold by Year, Quarter and Month



← Sales

Financial →