

# Dashboard de Gestão Logística

Transporte de cargas e gerenciamento de entregas

Filtro

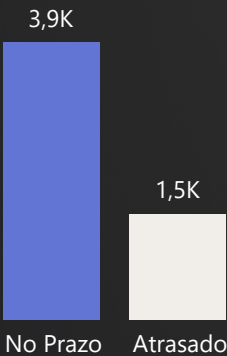
2020

2021

2022

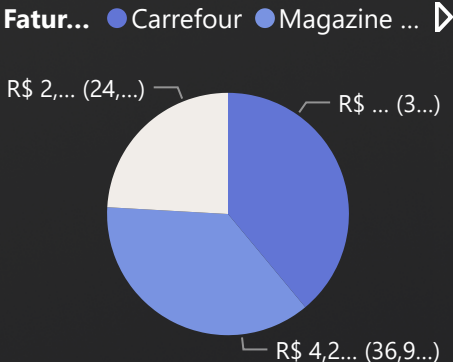
## Total de transportes

visão por status

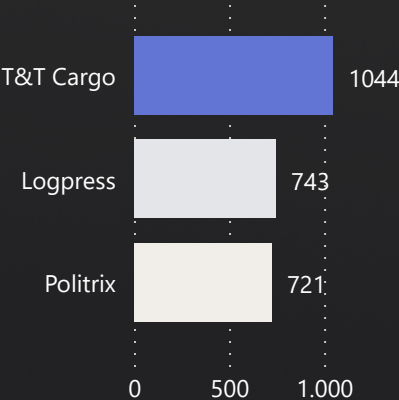


## Principais clientes

representatividade de cada loja



## Transportadoras



R\$ 11,6M

Valor faturado  
em reais

5348

Total de entregas  
finalizadas

R\$ 2,2K

Ticket médio  
em reais

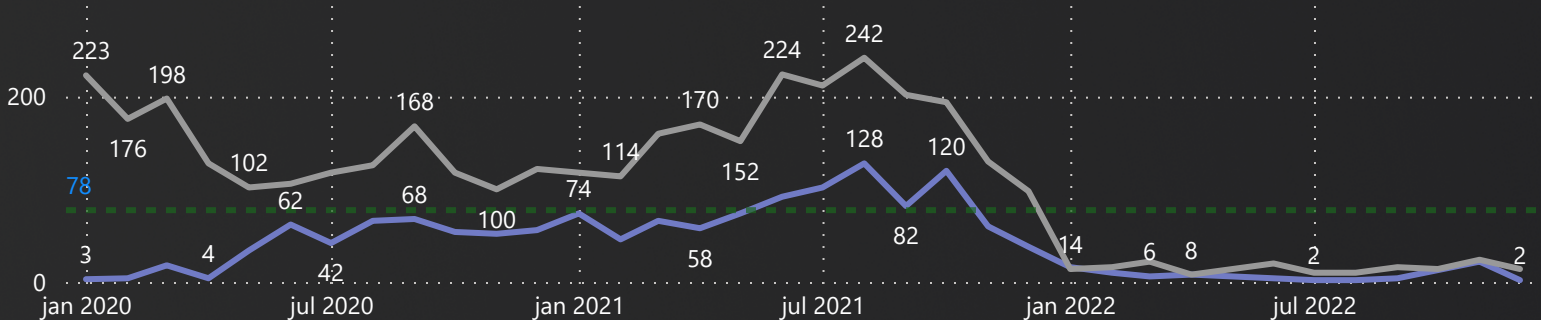
## Principais destinos



## Total de transportes

visão por mês/ano e status

Status ● Atrasado ● No Prazo



Microsoft Bing

© 2023 Microsoft Corporation