













Your Boarding Pass


Please carry a printed copy of your Bag Tag & boarding pass before reaching the airport.

IndiGo  Boarding Pass (Web Check-in)					
ARUNACHALAM/SETHURAMAN MR			Tiruchirappalli To HYDERABAD		
Flight 6E 2171	Gate 02	Boarding Time 0835	Boarding Zone 1	Seat 27E	
			Departure <b>Hrs</b> 01 Sep 2024 Departure Time 0920 Seq 0070 Services NIL		
Gate is subject to change and will close 25 minutes prior to departure.					

ARUNACHALAM/SETHURAMAN MR	
TRZ → HYD	
Flight	6E 2171
Departu re	01 Sep 2024
PNR	H3PEPA
Services	NIL
	Seat 27E Seq 0070

IndiGo  Boarding Pass (Web Check-in)					
SETHURAMAN/GAYATHRI MS			Tiruchirappalli To HYDERABAD		
Flight 6E 2171	Gate 02	Boarding Time 0835	Boarding Zone 1	Seat 25B	TRZ → HYD Flight 6E 2171 Departure 01 Sep 2024 re PNR H3PEPA Services NIL
		Departure Date	Hrs 01 Sep 2024	Departure Time	0920 Hrs
Seq 0071		Services NIL		 Seat 25B Seq 0071 1	
Gate is subject to change and will close 25 minutes prior to departure.					

<b>IndiGo</b>  <b>Boarding Pass (Web Check-in)</b>						
<b>SETHURAMAN/SAIRAM MR</b>			<b>Tiruchirappalli To HYDERABAD</b>			
<b>Flight</b> <b>6E 2171</b>	<b>Gate</b> <b>02</b>	<b>Boarding Time</b> <b>0835</b>	<b>Boarding</b> <b>Zone 1</b>	<b>Seat</b> <b>30E</b>		
		<b>Departure Date</b> <b>01 Sep 2024</b>	<b>Departure Time</b> <b>0920</b>	<b>PNR</b> <b>H3PEPA</b> <b>Services</b> NIL		
		<b>Seq</b> <b>0072</b>	<b>Services</b> NIL			
Gate is subject to change and will close 25 minutes prior to departure.						




**Look. Scan. IndiGo.**

Download Digi Yatra, click a selfie and enjoy seamless, paperless access from airport entry to boarding.

[Know more](#)

Available on all flights from Delhi, Bengaluru, Hyderabad, Kolkata, Pune, Varanasi, Vijayawada. TSC apply.



**Direct booking. Instant perks...**



Up to 10% off with Exclusive Fare



Web check-in on the go

















Low convenience fee



Access e-boarding pass anytime

## Dangerous Goods & Restricted Articles

If you have any dangerous goods or restricted articles please declare them, carrying these objects may be an offense & may result in prosecution.

<b>Not allowed !</b> 	These items are Dangerous Goods and are not permitted to be carried as hand baggage or check in baggage.	<b>Items allowed only in the hand baggage</b> 
 <p>Lighters, Matches</p>	 <p>Flammable Liquids</p>	 <p>Power Banks</p>
 <p>Toxic</p>	 <p>Corrosives</p>	 <p>Lithium Batteries</p>
 <p>Pepper Spray</p>	 <p>Flammable Gas</p>	
 <p>E-Cigarette</p>	 <p>Infectious Substances</p>	
 <p>Radioactive Materials</p>	 <p>Explosives</p>	

# Airport Guide

## STEP 1



### First things first

PRINT AND CARRY YOUR BOARDING PASS ON THE DAY OF THE DEPARTURE.

## STEP 2



### ID Check

GET YOUR PHOTO ID CHECKED BY THE AIRPORT SECURITY.

## STEP 3



### No baggage?

IF YOU'RE CARRYING ONLY HAND BAGGAGE (AS PER STIPULATED NORMS), DIRECTLY PROCEED FOR THE SECURITY CHECK.

## STEP 4



### Deposit your baggage

IF YOU HAVE CHECK-IN BAGGAGE, PLEASE DEPOSIT YOUR BAGGAGE TO THE BAGGAGE DROP COUNTER\*

## STEP 5



### Gate closing time

THE BOARDING GATE CLOSES 25 MINUTES PRIOR TO DEPARTURE.