

Greg's Indian Store												
Sales	OrderDate	ShipDate	DeliveryDate	Currency	SalesTeamID	CustomerID	StoreID	ProductID	Order Qty	Discount	Unit Price	Unit Cost
In-Store	5/31/2018	6/14/2018	6/19/2018	USD	6	15	259	12	5	0.075	1,963.10	1,001.18
Online	5/31/2018	6/22/2018	07/02/2018	USD	14	20	196	27	3	0.075	3,939.60	3,348.66
Distributor	5/31/2018	6/21/2018	07/01/2018	USD	21	16	213	16	1	0.05	1,775.50	781.22
Wholesale	5/31/2018	06/02/2018	06/07/2018	USD	28	48	107	23	8	0.075	2,324.90	1,464.69
Distributor	5/31/2018	6/16/2018	6/26/2018	USD	22	49	111	26	8	0.1	1,822.40	1,476.14
Online	5/31/2018	06/08/2018	6/13/2018	USD	12	21	285	1	5	0.05	1,038.50	446.56
In-Store	5/31/2018	06/08/2018	6/14/2018	USD	10	14	6	5	4	0.15	1,192.60	536.67
In-Store	5/31/2018	6/26/2018	07/01/2018	USD	6	9	280	46	5	0.05	1,815.70	1,525.19
In-Store	06/01/2018	6/16/2018	6/21/2018	USD	4	9	299	47	4	0.3	3,879.30	2,211.20
In-Store	06/01/2018	6/29/2018	07/01/2018	USD	10	33	261	13	8	0.05	1,956.40	1,212.97
Distributor	06/01/2018	6/15/2018	6/20/2018	USD	23	21	17	38	6	0.1	201	124.62
In-Store	06/01/2018	06/07/2018	6/17/2018	USD	10	21	152	40	5	0.15	6,277.90	2,762.28
In-Store	06/01/2018	6/22/2018	07/02/2018	USD	4	36	317	39	5	0.05	1,051.90	641.66
In-Store	06/01/2018	06/07/2018	6/15/2018	USD	8	17	291	32	6	0.15	254.6	216.41
In-Store	06/01/2018	6/15/2018	6/20/2018	USD	9	32	138	6	6	0.15	3,932.90	3,146.32
In-Store	06/01/2018	6/24/2018	07/02/2018	USD	5	11	354	25	3	0.05	1,112.20	700.69
In-Store	06/01/2018	6/19/2018	6/27/2018	USD	9	10	320	6	3	0.075	1,239.50	904.84
In-Store	06/01/2018	06/06/2018	6/14/2018	USD	8	30	21	3	4	0.1	984.9	393.96
In-Store	06/01/2018	06/07/2018	6/15/2018	USD	5	5	349	20	4	0.1	5,581.10	4,130.01
Online	06/01/2018	06/11/2018	6/17/2018	USD	14	23	134	24	4	0.05	3,095.40	1,795.33
Wholesale	06/01/2018	6/18/2018	6/20/2018	USD	25	46	193	33	4	0.4	2,278.00	1,754.06
In-Store	06/02/2018	06/10/2018	6/16/2018	USD	2	14	282	1	7	0.075	991.6	654.46
In-Store	06/02/2018	6/26/2018	6/28/2018	USD	7	40	20	35	2	0.2	3,979.80	3,064.45
Distributor	06/02/2018	6/22/2018	07/02/2018	USD	24	19	218	15	3	0.4	1,969.80	866.71
In-Store	06/02/2018	6/16/2018	6/24/2018	USD	4	15	173	13	1	0.15	268	131.32
Online	06/02/2018	6/21/2018	07/01/2018	USD	18	46	110	24	7	0.1	174.2	95.81
In-Store	06/02/2018	6/26/2018	07/06/2018	USD	7	32	229	46	3	0.075	2,988.20	2,510.09
In-Store	06/02/2018	6/20/2018	6/29/2018	USD	9	32	238	36	4	0.05	3,999.90	2,679.93
Distributor	06/02/2018	6/21/2018	6/22/2018	USD	20	22	97	37	3	0.05	5,976.40	2,450.32
In-Store	06/02/2018	6/27/2018	6/29/2018	USD	8	5	103	32	5	0.1	2,901.10	2,378.90
In-Store	06/03/2018	6/26/2018	07/05/2018	USD	8	29	305	23	7	0.075	6,076.90	2,734.61
Online	06/03/2018	06/05/2018	06/10/2018	USD	13	35	303	14	7	0.2	5,735.20	4,186.70
Online	06/03/2018	6/30/2018	07/10/2018	USD	19	46	217	7	3	0.1	3,919.50	2,077.34
Online	06/03/2018	6/30/2018	07/05/2018	USD	17	42	362	46	1	0.05	6,083.60	3,832.67
Wholesale	06/03/2018	6/14/2018	6/15/2018	USD	26	2	335	40	5	0.075	2,566.10	1,642.30
Distributor	06/03/2018	06/07/2018	6/13/2018	USD	22	28	84	38	2	0.075	2,278.00	1,093.44
In-Store	06/03/2018	6/14/2018	6/21/2018	USD	7	46	256	1	1	0.075	261.3	120.2
Online	06/03/2018	6/28/2018	07/08/2018	USD	12	22	360	17	8	0.05	998.3	698.81
In-Store	06/03/2018	6/13/2018	6/21/2018	USD	4	34	90	40	6	0.2	3,497.40	1,958.54
In-Store	06/03/2018	6/18/2018	6/28/2018	USD	9	26	196	25	4	0.05	1,132.30	486.89
In-Store	06/03/2018	6/15/2018	6/17/2018	USD	7	26	40	2	7	0.05	2,405.30	1,587.50
Distributor	06/03/2018	6/24/2018	07/03/2018	USD	24	24	367	3	8	0.05	5,701.70	3,249.97
Distributor	06/04/2018	06/09/2018	6/16/2018	USD	25	18	249	34	1	0.2	2,452.20	1,446.80
In-Store	06/04/2018	6/30/2018	07/04/2018	USD	11	21	6	11	3	0.05	3,095.40	2,012.01
Online	06/04/2018	06/12/2018	6/14/2018	USD	15	14	212	8	4	0.4	3,865.90	2,164.90
Distributor	06/04/2018	06/10/2018	6/15/2018	USD	23	3	37	11	8	0.1	2,304.80	1,382.88
Online	06/04/2018	6/21/2018	6/24/2018	USD	17	13	38	35	3	0.05	3,195.90	1,470.11
Online	06/04/2018	6/19/2018	6/26/2018	USD	18	49	294	33	7	0.05	6,452.10	5,161.68
Distributor	06/05/2018	6/14/2018	6/17/2018	USD	24	4	105	16	3	0.3	2,003.30	921.52
Distributor	06/05/2018	6/28/2018	07/07/2018	USD	23	20	17	8	8	0.05	3,638.10	1,455.24
In-Store	06/05/2018	6/14/2018	6/17/2018	USD	4	19	109	44	3	0.075	2,278.00	1,822.40
Online	06/05/2018	6/25/2018	6/29/2018	USD	16	25	141	22	6	0.3	924.6	582.5
Online	06/05/2018	6/21/2018	07/01/2018	USD	19	8	111	16	5	0.05	3,926.20	3,062.44
Distributor	06/05/2018	06/12/2018	6/18/2018	USD	23	24	349	25	4	0.075	3,825.70	2,257.16
Wholesale	06/05/2018	07/03/2018	07/08/2018	USD	27	13	360	4	3	0.05	2,257.90	1,377.32
Distributor	06/06/2018	07/02/2018	07/08/2018	USD	24	32	148	33	8	0.075	1,112.20	756.3
Online	06/06/2018	6/22/2018	6/23/2018	USD	19	28	103	45	8	0.05	3,557.70	1,814.43
Online	06/06/2018	06/09/2018	06/12/2018	USD	13	8	59	45	3	0.4	2,371.80	1,233.34
Online	06/06/2018	07/01/2018	07/04/2018	USD	14	47	60	1	1	0.4	857.6	686.08
In-Store	06/07/2018	6/14/2018	6/16/2018	USD	11	33	238	20	5	0.3	3,892.70	2,880.60
In-Store	06/07/2018	6/13/2018	6/15/2018	USD	3	26	151	21	6	0.075	3,477.30	1,390.92
Online	06/07/2018	06/11/2018	6/21/2018	USD	13	20	152	44	5	0.1	3,738.60	2,803.95
Online	06/07/2018	06/10/2018	6/13/2018	USD	20	6	262	8	5	0.3	1,072.00	589.6
In-Store	06/07/2018	07/01/2018	07/02/2018	USD	5	40	120	46	7	0.05	2,257.90	1,761.16
Online	06/07/2018	06/11/2018	6/13/2018	USD	18	23	233	46	3	0.1	1,058.60	751.61
Online	06/07/2018	6/15/2018	6/25/2018	USD	13	38	77	39	4	0.1	2,492.40	1,296.05
In-Store	06/07/2018	6/13/2018	6/21/2018	USD	4	30	69	11	5	0.05	3,852.50	2,465.60
Distributor	06/08/2018	6/19/2018	6/25/2018	USD	23	42	215	37	8	0.05	241.2	132.66
In-Store	06/08/2018	06/11/2018	6/17/2018	USD	9	1	30	35	2	0.15	1,051.90	494.39
Distributor	06/08/2018	6/14/2018	6/19/2018	USD	25	11	169	10	5	0.3	227.8	107.07
Distributor	06/08/2018	6/14/2018	6/15/2018	USD	24	4	333	14	5	0.05	1,078.70	506.99
Wholesale	06/08/2018	6/13/2018	6/20/2018	USD	28	6	96	10	8	0.15	1,005.00	743.7
Distributor	06/08/2018	07/03/2018	07/09/2018	USD	24	17	289	45	5	0.05	2,485.70	1,317.42
In-Store	06/08/2018	6/30/2018	07/06/2018	USD	3	7	140	22	3	0.05	2,659.90	2,154.52
In-Store	06/09/2018	6/28/2018	07/03/2018	USD	1	1	107	1	1	0.075	2,224.40	1,579.32
In-Store	06/09/2018	06/12/2018	6/16/2018	USD	11	27	338	35	7	0.2	2,472.30	1,260.87
In-Store	06/09/2018	6/23/2018	6/24/2018	USD	5	33	232	15	5	0.05	1,011.70	799.24
Wholesale	06/09/2018	07/05/2018	7/13/2018	USD	26	28	231	28	6	0.2	234.5	128.98
Online	06/09/2018	6/14/2018	6/17/2018	USD	13	42	158	11	4	0.075	261.3	143.72
Online	06/09/2018	6/27/2018	07/01/2018	USD	18	5	36	29	7	0.1	4,006.60	2,844.69
In-Store	06/09/2018	07/05/2018	7/13/2018	USD	3	10	206	28	7	0.05	1,333.30	866.65
In-Store	06/10/2018	07/07/2018	07/09/2018	USD	10	34	255	15	5	0.05	167.5	90.45
Online	06/10/2018	6/28/2018	07/02/2018	USD	14	23	336	27	7	0.075	3,195.90	1,821.66
Online	06/10/2018	6/30/2018	07/05/2018	USD	20	18	307	15	1	0.05	1,051.90	809.96
Online	06/10/2018	6/30/2018	07/03/2018	USD	15	8	9	28	4	0.1	5,447.10	3,540.62
Online	06/10/2018	6/16/2018	6/24/2018	USD	13	36	200	18	2	0.075	3,182.50	1,973.15
In-Store	06/11/2018	6/29/2018	07/01/2018	USD	6	47	337	30	3	0.1	891.1	632.68
Online	06/11/2018	6/16/2018	6/19/2018	USD	15	27	158	31	2	0.2	3,892.70	2,724.89
Online	06/11/2018	6/13/2018	6/16/2018	USD	13	5	249	8	2	0.4	3,953.00	3,360.05
Online	06/11/2018	6/28/2018	07/07/2018	USD	20	38	185	5	2	0.3	924.6	545.51
Online	06/11/2018	07/07/2018	07/08/2018	USD	20	21	189	10	7	0.3	3,430.40	1,989.63
Distributor	06/11/2018	6/28/2018	07/06/2018	USD	22	24	170	43	7	0.075	1,152.40	622.3
Distributor	06/11/2018	6/21/2018	6/24/2018	USD	21	25	130	37	4	0.1	1,085.40	922.59

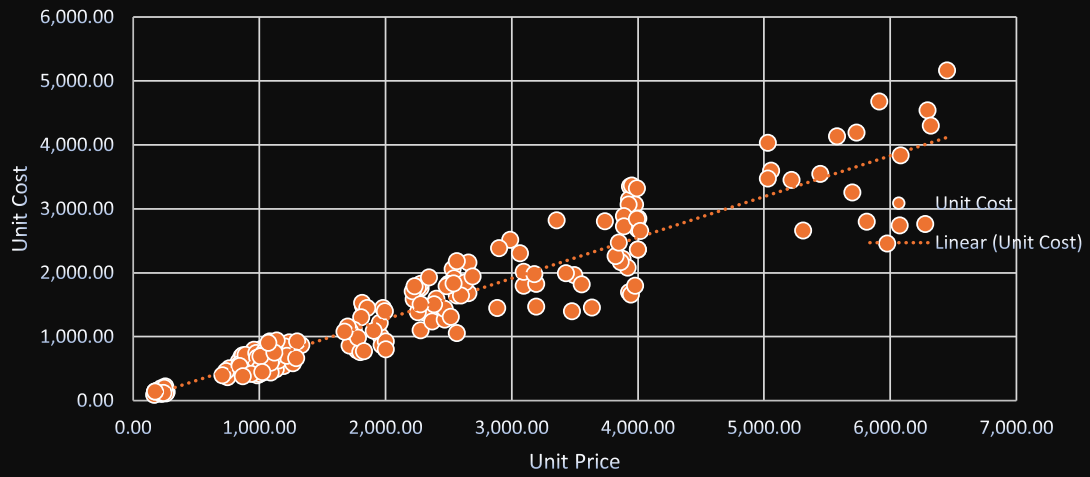
In-Store	06/12/2018	6/16/2018	6/22/2018	USD	5	11	149	15	5	0.1	5,031.70	4,025.36
Distributor	06/12/2018	6/28/2018	07/03/2018	USD	24	17	99	33	7	0.15	1,092.10	436.84
Wholesale	06/12/2018	6/25/2018	6/27/2018	USD	27	5	21	17	7	0.05	187.6	144.45
Online	06/12/2018	07/09/2018	7/16/2018	USD	18	30	90	1	4	0.05	3,993.20	2,835.17
Online	06/12/2018	6/15/2018	6/18/2018	USD	14	9	360	15	5	0.05	2,472.30	1,433.93
In-Store	06/12/2018	07/05/2018	7/14/2018	USD	4	47	23	47	4	0.05	1,206.00	844.2
Online	06/12/2018	6/22/2018	6/29/2018	USD	20	5	144	40	5	0.05	1,728.60	985.3
Wholesale	06/12/2018	6/20/2018	6/29/2018	USD	28	23	134	23	7	0.075	1,983.20	1,447.74
Online	06/12/2018	07/10/2018	7/14/2018	USD	20	14	180	11	2	0.2	5,313.10	2,656.55
Distributor	06/12/2018	6/17/2018	6/25/2018	USD	20	44	58	23	5	0.075	871	566.15
Online	6/13/2018	6/27/2018	07/01/2018	USD	12	38	175	43	2	0.1	2,532.60	2,051.41
Online	6/13/2018	6/25/2018	6/26/2018	USD	14	14	95	1	4	0.075	5,916.10	4,673.72
Online	6/13/2018	6/23/2018	07/01/2018	USD	13	34	231	31	1	0.075	2,887.70	1,443.85
In-Store	6/13/2018	6/20/2018	6/22/2018	USD	1	13	199	11	7	0.1	1,855.90	1,447.60
In-Store	6/13/2018	6/17/2018	6/19/2018	USD	2	5	58	39	5	0.1	207.7	135.01
In-Store	6/13/2018	6/29/2018	07/06/2018	USD	2	2	345	3	3	0.05	1,058.60	772.78
Online	6/13/2018	07/03/2018	7/13/2018	USD	13	17	241	20	7	0.1	958.1	517.37
In-Store	6/13/2018	07/08/2018	7/18/2018	USD	6	40	186	27	7	0.2	2,659.90	1,675.74
In-Store	6/13/2018	07/05/2018	7/13/2018	USD	7	15	144	8	3	0.1	2,217.70	1,707.63
Online	6/14/2018	6/17/2018	6/20/2018	USD	20	12	40	11	1	0.3	1,715.20	857.6
In-Store	6/14/2018	07/06/2018	07/09/2018	USD	6	25	288	32	7	0.15	3,932.90	1,691.15
In-Store	6/14/2018	6/19/2018	6/20/2018	USD	2	13	169	40	2	0.05	2,546.00	1,909.50
Online	6/14/2018	6/26/2018	07/01/2018	USD	15	18	277	21	1	0.075	837.5	603
Online	6/14/2018	6/26/2018	07/05/2018	USD	16	3	219	12	3	0.15	1,809.00	1,302.48
Wholesale	6/14/2018	6/29/2018	07/03/2018	USD	26	25	306	11	8	0.075	857.6	514.56
In-Store	6/14/2018	6/30/2018	07/07/2018	USD	8	11	7	22	6	0.05	1,748.70	1,101.68
Wholesale	6/14/2018	6/16/2018	6/17/2018	USD	28	44	78	4	1	0.075	1,266.30	582.5
In-Store	6/14/2018	6/16/2018	6/22/2018	USD	3	30	28	9	5	0.1	5,058.50	3,591.54
Distributor	6/14/2018	6/28/2018	07/06/2018	USD	22	38	39	6	7	0.05	958.1	795.22
Online	6/14/2018	07/10/2018	7/14/2018	USD	19	47	122	2	8	0.15	1,802.30	756.97
In-Store	6/15/2018	07/07/2018	7/16/2018	USD	4	17	48	32	4	0.075	6,298.00	4,534.56
Online	6/15/2018	07/02/2018	07/06/2018	USD	18	28	1	30	1	0.1	2,499.10	1,824.34
In-Store	6/15/2018	6/19/2018	6/23/2018	USD	8	5	198	23	3	0.1	871	705.51
In-Store	6/15/2018	07/12/2018	7/18/2018	USD	1	32	242	5	1	0.05	750.4	360.19
Wholesale	6/15/2018	6/23/2018	6/27/2018	USD	27	21	200	14	8	0.075	763.8	504.11
In-Store	6/15/2018	6/26/2018	07/02/2018	USD	5	49	304	25	6	0.1	844.2	565.61
In-Store	6/15/2018	07/05/2018	7/14/2018	USD	2	6	31	27	7	0.05	261.3	112.36
Online	6/15/2018	07/06/2018	7/16/2018	USD	19	47	71	33	2	0.05	3,999.90	2,359.94
In-Store	6/15/2018	6/25/2018	07/03/2018	USD	4	32	250	18	6	0.05	1,112.20	811.91
In-Store	6/15/2018	6/26/2018	07/04/2018	USD	10	18	167	2	2	0.075	2,633.10	1,843.17
Distributor	6/15/2018	07/09/2018	7/13/2018	USD	22	8	132	4	6	0.2	1,018.40	631.41
In-Store	6/15/2018	6/27/2018	6/30/2018	USD	1	24	56	21	4	0.15	5,219.30	3,444.74
Distributor	6/15/2018	7/13/2018	7/20/2018	USD	21	11	259	26	1	0.15	3,999.90	2,359.94
Online	6/16/2018	6/27/2018	07/01/2018	USD	20	50	341	25	5	0.4	1,721.90	1,084.80
In-Store	6/16/2018	07/05/2018	07/12/2018	USD	10	7	195	37	6	0.15	737	456.94
Online	6/16/2018	07/07/2018	7/15/2018	USD	19	2	33	40	3	0.05	1,219.40	695.06
In-Store	6/16/2018	07/12/2018	7/17/2018	USD	2	18	279	41	8	0.05	891.1	712.88
In-Store	6/16/2018	7/14/2018	7/18/2018	USD	7	28	148	9	1	0.15	978.2	743.43
In-Store	6/16/2018	07/01/2018	07/10/2018	USD	11	47	170	17	1	0.15	3,946.30	1,657.45
In-Store	6/16/2018	07/05/2018	07/06/2018	USD	3	27	181	38	2	0.4	1,299.80	922.86
Online	6/17/2018	7/14/2018	7/24/2018	USD	19	21	77	12	4	0.05	5,815.60	2,791.49
In-Store	6/17/2018	07/08/2018	07/10/2018	USD	3	43	122	23	6	0.15	1,092.10	655.26
Distributor	6/17/2018	07/10/2018	7/17/2018	USD	24	42	36	18	6	0.15	1,072.00	643.2
Online	6/17/2018	07/08/2018	07/09/2018	USD	17	34	217	16	5	0.05	4,020.00	2,653.20
Online	6/17/2018	07/10/2018	7/15/2018	USD	20	37	63	12	4	0.15	984.9	669.73
Distributor	6/17/2018	07/02/2018	07/04/2018	USD	21	50	341	7	7	0.05	227.8	100.23
In-Store	6/17/2018	6/23/2018	6/26/2018	USD	3	17	36	35	3	0.15	3,993.20	3,314.36
Online	6/17/2018	6/29/2018	07/08/2018	USD	12	25	163	26	4	0.075	221.1	185.72
Online	6/18/2018	07/04/2018	7/14/2018	USD	12	21	101	43	6	0.075	3,356.70	2,819.63
In-Store	6/18/2018	07/09/2018	7/15/2018	USD	1	35	321	12	1	0.05	1,701.80	1,157.22
In-Store	6/18/2018	07/08/2018	07/09/2018	USD	3	9	276	8	3	0.15	2,566.10	2,181.19
In-Store	6/18/2018	6/22/2018	6/26/2018	USD	6	22	101	5	4	0.05	221.1	126.03
In-Store	6/18/2018	6/30/2018	07/05/2018	USD	5	28	248	4	1	0.1	1,782.20	980.21
Distributor	6/18/2018	7/15/2018	7/16/2018	USD	24	41	95	35	8	0.05	2,003.30	801.32
Distributor	6/18/2018	07/09/2018	7/16/2018	USD	20	28	33	5	5	0.075	2,385.20	1,502.68
Online	6/18/2018	07/11/2018	7/17/2018	USD	13	22	12	21	1	0.1	2,231.10	1,784.88
In-Store	6/18/2018	07/02/2018	07/07/2018	USD	10	26	119	35	1	0.05	1,005.00	412.05
Distributor	6/18/2018	07/12/2018	7/19/2018	USD	23	12	290	40	7	0.05	2,693.40	1,939.25
Online	6/18/2018	07/10/2018	07/11/2018	USD	17	31	110	36	4	0.075	1,105.50	652.25
Online	6/19/2018	07/10/2018	7/17/2018	USD	17	25	87	39	1	0.075	1,909.50	1,088.42
Distributor	6/19/2018	6/21/2018	6/26/2018	USD	21	35	177	38	7	0.2	1,118.90	850.36
In-Store	6/19/2018	6/28/2018	07/03/2018	USD	11	45	94	8	7	0.2	1,038.50	758.11
In-Store	6/19/2018	6/28/2018	07/04/2018	USD	1	19	126	19	6	0.05	6,324.80	4,300.86
In-Store	6/19/2018	6/27/2018	07/01/2018	USD	3	16	17	9	7	0.2	1,005.00	502.5
In-Store	6/19/2018	7/14/2018	7/17/2018	USD	3	15	178	2	5	0.075	1,293.10	659.48
In-Store	6/19/2018	7/16/2018	7/26/2018	USD	1	8	76	36	6	0.4	844.2	540.29
In-Store	6/19/2018	07/07/2018	7/14/2018	USD	6	27	318	1	4	0.05	247.9	195.84
Distributor	6/19/2018	6/26/2018	6/28/2018	USD	21	12	217	21	7	0.3	174.2	139.36
In-Store	6/20/2018	07/11/2018	7/17/2018	USD	2	30	278	12	6	0.1	1,025.10	707.32
Distributor	6/20/2018	07/01/2018	07/06/2018	USD	21	19	341	23	3	0.15	3,068.60	2,301.45
Online	6/20/2018	07/09/2018	07/11/2018	USD	16	44	122	3	2	0.075	241.2	115.78
In-Store	6/20/2018	07/12/2018	7/17/2018	USD	11	24	200	47	1	0.2	174.2	139.36
In-Store	6/20/2018	07/03/2018	7/13/2018	USD	3	10	30	37	2	0.2	2,505.80	1,804.18
Distributor	6/20/2018	7/17/2018	7/20/2018	USD	25	35	233	31	7	0.15	2,599.60	1,637.75
Online	6/20/2018	6/24/2018	6/28/2018	USD	18	38	151	28	6	0.15	2,278.00	1,503.48
Distributor	6/21/2018	7/13/2018	7/21/2018	USD	24	31	353	25	2	0.075	1,092.10	589.73
Wholesale	6/21/2018	07/04/2018	07/07/2018	USD	25	40	43	7	5	0.2	1,139.00	933.98
In-Store	6/21/2018	07/02/2018	07/10/2018	USD	4	9	339	47	2	0.15	1,675.00	1,072.00
Wholesale	6/21/2018	6/29/2018	07/02/2018	USD	26	41	228	26	2	0.05	1,011.70	687.96
Wholesale	6/21/2018	7/16/2018	7/21/2018	USD	27	11	128	46	7	0.1	938	412.72
Wholesale	6/21/2018	7/16/2018	7/26/2018	USD	28	48	55	2	8	0.05	2,566.10	1,052.10
Distributor	6/22/2018	7/16/2018	7/24/2018	USD	24	4	177	33	5	0.1	871	374.53
In-Store	6/22/2018	7/17/2018	7/21/2018	USD	2	4	81	18	1	0.1	2,485.70	1,789.70
In-Store	6/22/2018	7/13/2018	7/17/2018	USD	1	40	365	41	4	0.4	2,345.00	1,922.90
Online	6/22/2018	07/12/2018	7/21/2018	USD	15	19	48	27	2	0.05	1,118.90	749.66
In-Store	6/22/2018	6/25/2018	07/02/2018	USD	11	24	11	42	4	0.1	1,996.60	1,397.62

In-Store	6/22/2018	07/10/2018	7/20/2018	USD	11	6	127	39	1	0.075	710.2	390.61
Online	6/22/2018	7/15/2018	7/22/2018	USD	13	6	201	35	4	0.05	3,979.80	1,790.91
In-Store	6/22/2018	07/11/2018	7/13/2018	USD	8	9	339	28	3	0.075	1,025.10	440.79
In-Store	6/22/2018	07/04/2018	07/09/2018	USD	3	3	198	9	7	0.2	2,519.20	1,309.98
Online	6/22/2018	7/18/2018	7/25/2018	USD	15	36	150	2	7	0.05	5,031.70	3,471.87
Online	6/23/2018	07/01/2018	07/04/2018	USD	19	27	311	46	1	0.1	1,829.10	768.22
In-Store	6/23/2018	7/16/2018	7/22/2018	USD	5	29	304	25	5	0.075	1,072.00	900.48
In-Store	6/23/2018	07/08/2018	7/14/2018	USD	5	11	247	32	1	0.2	2,539.30	1,828.30

Ramya Mercy Rajan

Percentage of total 'Unit Price' by 'ShipDate'	
ShipDate	Sum of Unit Price
6/30/2018	5.88%
6/16/2018	5.57%
6/28/2018	4.92%
6/26/2018	4.83%
6/27/2018	3.97%
6/21/2018	3.94%
6/13/2018	3.60%
6/14/2018	3.32%
06/07/2018	3.28%
07/10/2018	2.94%
07/08/2018	2.94%
6/22/2018	2.84%
07/01/2018	2.73%
6/15/2018	2.62%
07/07/2018	2.59%
6/19/2018	2.59%
06/12/2018	2.32%
6/25/2018	2.31%
07/09/2018	2.13%
6/24/2018	2.07%
06/11/2018	2.04%
6/23/2018	1.98%
07/03/2018	1.87%
7/14/2018	1.85%
07/06/2018	1.81%
6/20/2018	1.79%
7/13/2018	1.70%
07/05/2018	1.66%
07/04/2018	1.60%
07/02/2018	1.49%
7/16/2018	1.44%
6/29/2018	1.37%
7/15/2018	1.37%
06/05/2018	1.31%
07/12/2018	1.28%
7/17/2018	1.16%
7/18/2018	1.15%
06/09/2018	1.10%
06/10/2018	1.00%
07/11/2018	0.98%
6/18/2018	0.78%
6/17/2018	0.64%
06/02/2018	0.53%
06/08/2018	0.51%
06/06/2018	0.22%
<b>Grand Total</b>	<b>100.00%</b>

Field: Unit Price and Field: Unit Cost appear highly correlated.

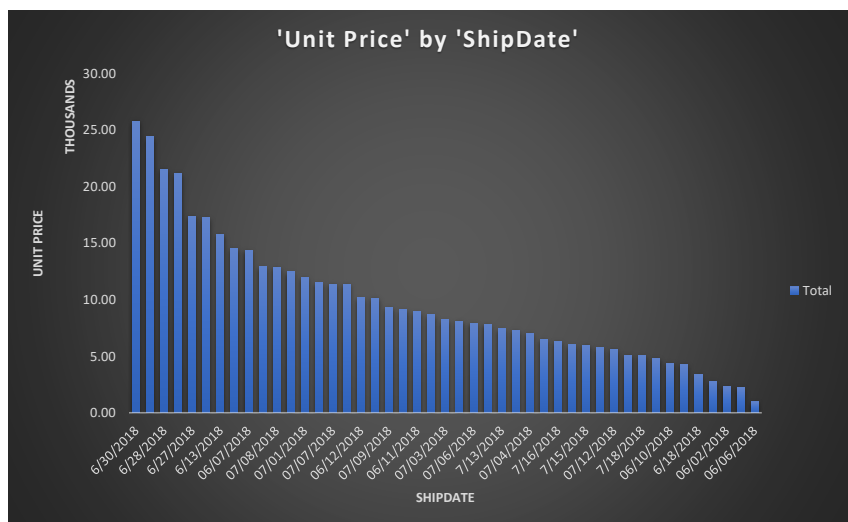


***Total 'Unit Price' greater than 186000 by 'Greg's Indian Store'***

Sales	Sum of Unit Price
In-Store	186,963.50
Grand Total	186,963.50

Total 'Unit Price' by 'ShipDate'

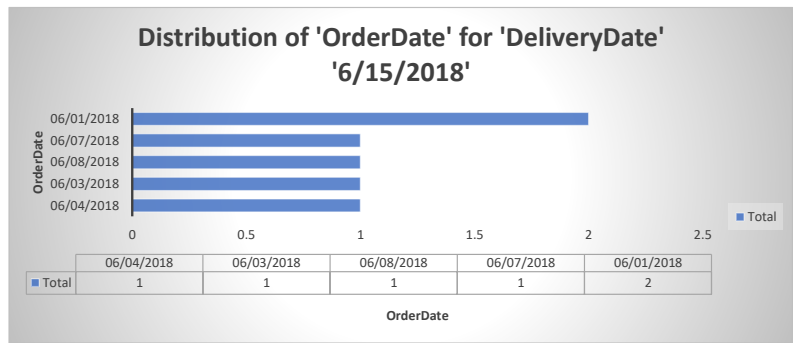
ShipDate	Sum of Unit Price
6/30/2018	25,788.30
6/16/2018	24,401.40
6/28/2018	21,547.20
6/26/2018	21,158.60
6/27/2018	17,386.50
6/21/2018	17,252.50
6/13/2018	15,785.20
6/14/2018	14,532.30
06/07/2018	14,391.60
07/10/2018	12,897.50
07/08/2018	12,877.40
6/22/2018	12,468.70
07/01/2018	11,959.50
6/15/2018	11,503.90
07/07/2018	11,363.20
6/19/2018	11,349.80
06/12/2018	10,163.90
6/25/2018	10,137.10
07/09/2018	9,339.80
6/24/2018	9,091.90
06/11/2018	8,944.50
6/23/2018	8,656.40
07/03/2018	8,207.50
7/14/2018	8,086.90
07/06/2018	7,932.80
6/20/2018	7,839.00
7/13/2018	7,437.00
07/05/2018	7,289.60
07/04/2018	7,014.90
07/02/2018	6,519.10
7/16/2018	6,291.30
6/29/2018	5,996.50
7/15/2018	5,983.10
06/05/2018	5,735.20
07/12/2018	5,628.00
7/17/2018	5,085.30
7/18/2018	5,031.70
06/09/2018	4,824.00
06/10/2018	4,368.40
07/11/2018	4,281.30
6/18/2018	3,410.30
6/17/2018	2,793.90
06/02/2018	2,324.90
06/08/2018	2,231.10
06/06/2018	984.90
Grand Total	438,293.90



### Distribution of 'OrderDate' for 'DeliveryDate' '6/15/2018'

DeliveryDate 6/15/2018

OrderDate	Count of OrderDate
06/01/2018	2
06/07/2018	1
06/08/2018	1
06/03/2018	1
06/04/2018	1
<b>Grand Total</b>	<b>6</b>

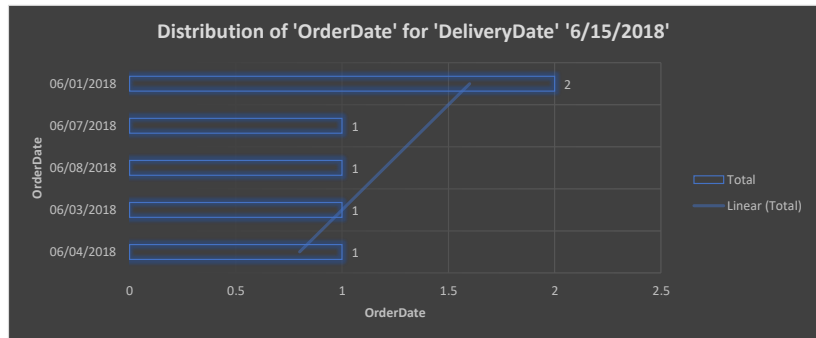




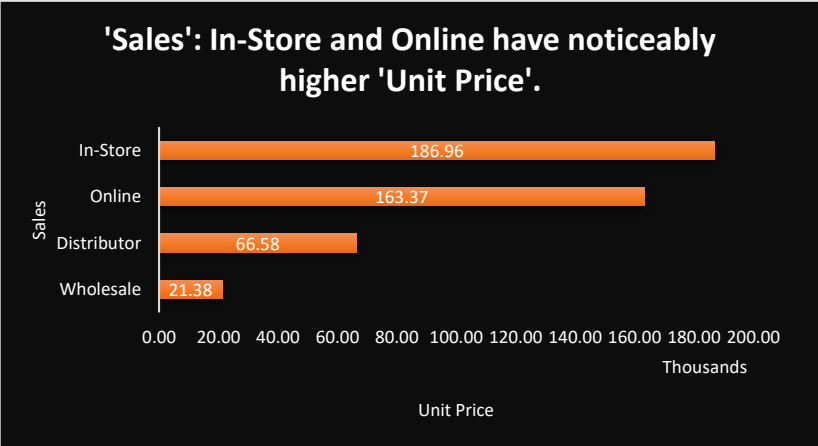
### Cell count of distribution of 'OrderDate' for 'DeliveryDate' '6/15/2018'

DeliveryDate 6/15/2018

OrderDate	Count of OrderDate
06/01/2018	2
06/07/2018	1
06/08/2018	1
06/03/2018	1
06/04/2018	1
<b>Grand Total</b>	<b>6</b>



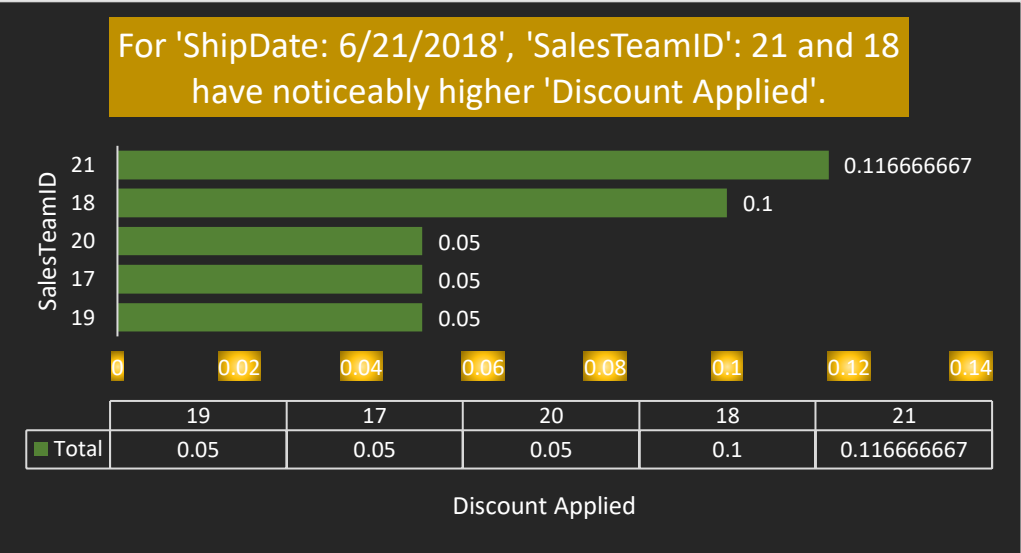
Sales	Sum of Unit Price
In-Store	186,963.50
Online	163,372.80
Distributor	66,577.90
Wholesale	21,379.70
Grand Total	438,293.90



Sum of Unit Cost	Sales				
OrderDate	In-Store	Online	Distributor	Wholesale	Grand Total
06/03/2018	6,887.74	10,795.52	4,343.41	1,642.30	23,668.97
6/15/2018	12,378.05	4,184.28	2,991.35	504.11	20,057.79
06/01/2018	16,320.34	1,795.33	124.62	1,754.06	19,994.35
06/12/2018	4,869.56	7,910.95	1,002.99	1,592.19	15,375.69
06/02/2018	11,419.15	95.81	3,317.03		14,831.99
6/13/2018	5,738.76	8,686.35			14,425.11
6/18/2018	4,856.70	5,256.76	4,243.25		14,356.71
06/07/2018	8,498.28	5,441.21			13,939.49
6/14/2018	8,293.87	3,520.05	795.22	1,097.06	13,706.20
6/22/2018	7,251.60	6,012.44	374.53		13,638.57
06/04/2018	2,012.01	8,796.69	2,829.68		13,638.38
06/05/2018	1,822.40	3,644.94	4,633.92	1,377.32	11,478.58
6/17/2018	3,969.62	6,300.14	743.43		11,013.19
06/11/2018	632.68	8,620.08	1,544.89		10,797.65
5/31/2018	3,063.04	3,795.22	2,257.36	1,464.69	10,580.31
6/19/2018	6,957.08	1,088.42	989.72		9,035.22
06/10/2018	90.45	8,145.39			8,235.84
6/20/2018	2,650.86	1,619.26	3,939.20		8,209.32
06/09/2018	4,506.08	2,988.41		128.98	7,623.47
6/16/2018	4,493.56	1,779.86			6,273.42
06/08/2018	2,648.91		2,064.14	743.70	5,456.75
6/21/2018	1,072.00		589.73	3,086.76	4,748.49
06/06/2018		3,733.85	756.30		4,490.15
6/23/2018	2,728.78	768.22			3,497.00
<b>Grand Total</b>	<b>123,161.52</b>	<b>104,979.18</b>	<b>37,540.77</b>	<b>13,391.17</b>	<b>279,072.64</b>

ShipDate	6/21/2018
----------	-----------

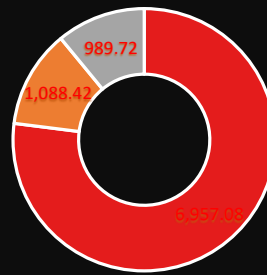
SalesTeamID	Average of Discount Applied
21	0.116666667
18	0.1
20	0.05
17	0.05
19	0.05
Grand Total	0.085714286



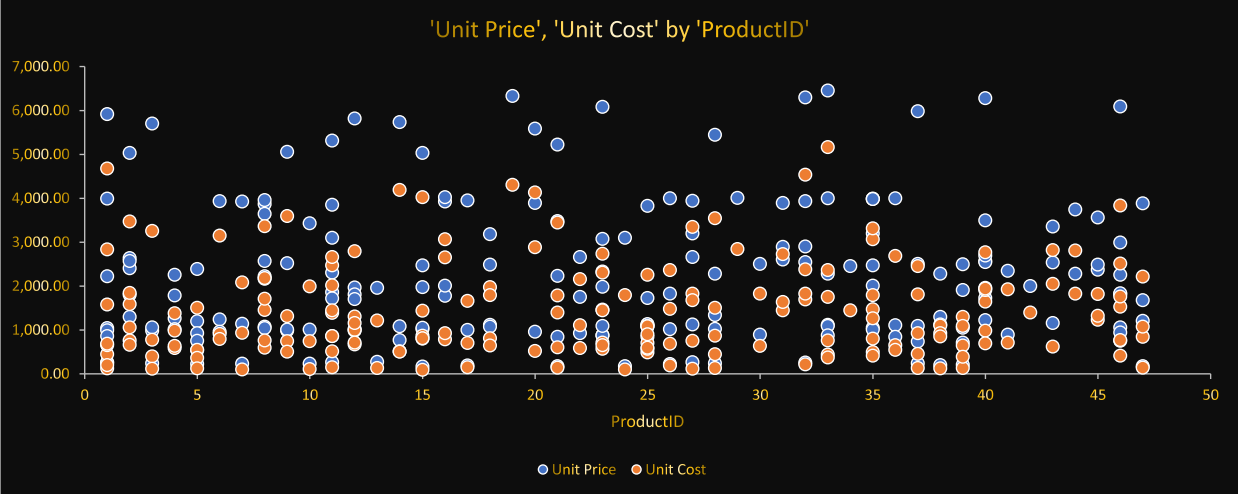
OrderDate 6/19/2018

Sales	Sum of Unit Cost
In-Store	6,957.08
Online	1,088.42
Distributor	989.72
<b>Grand Total</b>	<b>9,035.22</b>

For 'OrderDate: 6/19/2018', 'Sales': In-Store accounts for the majority of 'Unit Cost'.



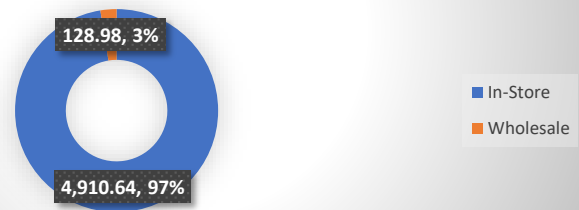
■ In-Store  
■ Online  
■ Distributor



ShipDate	07/05/2018
----------	------------

Sales	Sum of Unit Cost
In-Store	4,910.64
Wholesale	128.98
Grand Total	5,039.62

For 'ShipDate: 07/05/2018', 'Sales': In-Store accounts for the majority of 'Unit Cost'.



Ramya Mercy Rajan