




Home




**Employee
Demographics and
Distribution**



Salary Analysis



Executive View



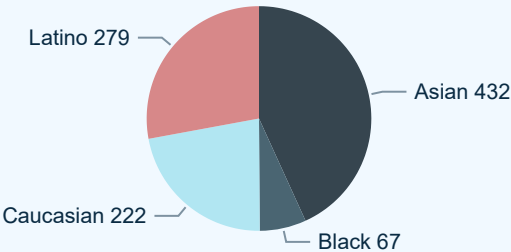
Total Ethnicity

1000

Total Employees

1000


Ethnicity By Business_Unit



Count of Employees By Business Unit



Employees By Department ZipCode





GOODWILL UNIVERSITY

DATA ANALYST SPRING 2024
06/10/2024



Average Of Annual
Salary

109.32K

Highest Of Annual
Salary


259K

Lowest Of Annual
Salary

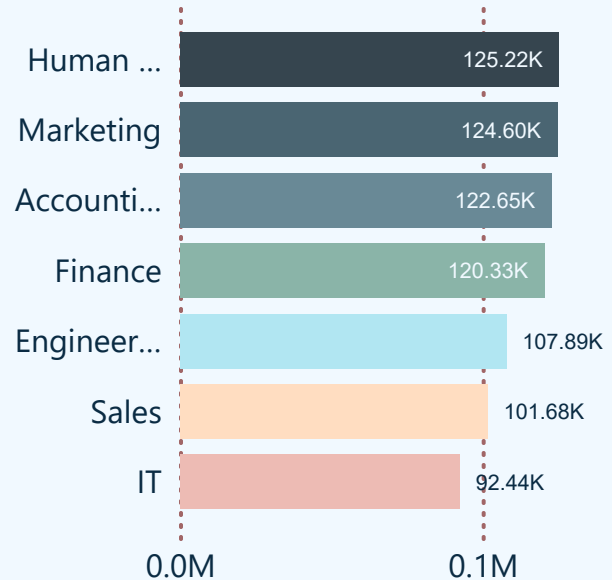
40K

Revised Salary

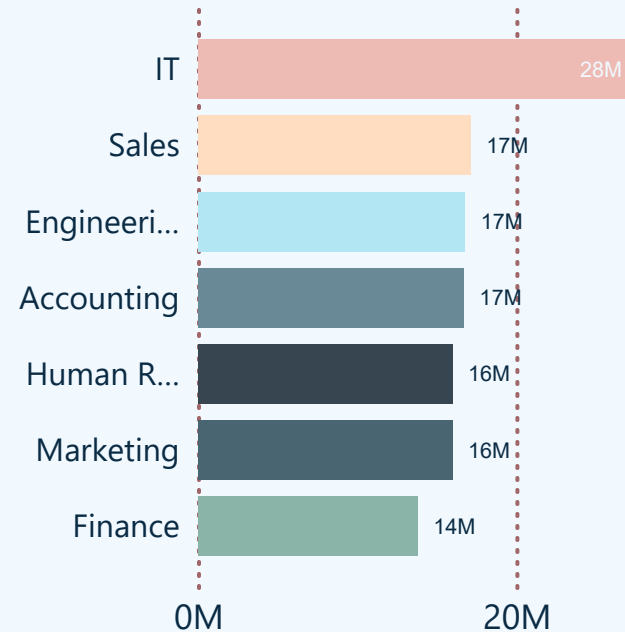
124M



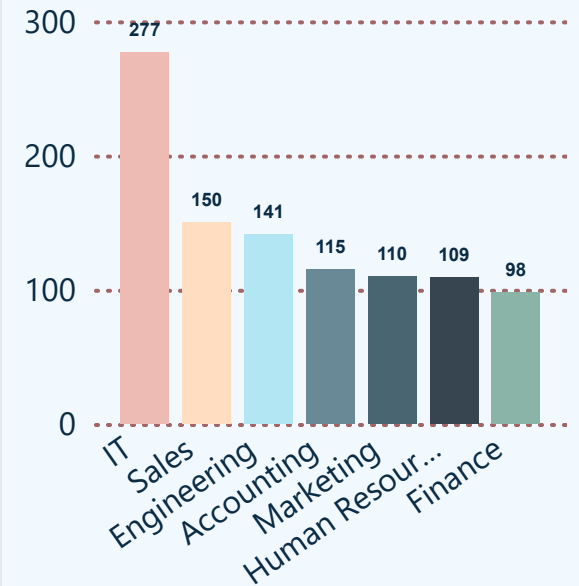
Average of Annual_Salary by
Department_Name



Revised Salary by Department_Name




Count of Employees by
Department_Name

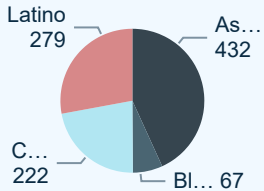




Executive View



Count of Business_Unit
by Ethnicity



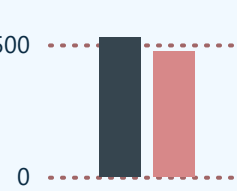
Asian: 432 employees, the largest group.
Latino: 279 employees.
Caucasian: 222 employees.
Black: 67 employees.

Count of Employees By Business Unit



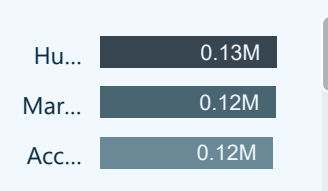
Specialty Products: 266 employees.
Research & Development: 254 employees.
Corporate: 254 employees.
Manufacturing: 226 employees.

Employees By Department ZipCode



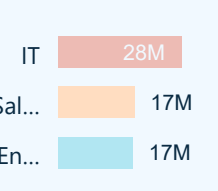
Zip Code 28202: 527 employees.
Zip Code 90014: 473 employees.

Average of Annual_Salary by Department_Name



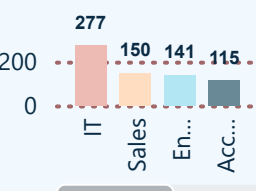
Human Resources: \$125.22K
Marketing: \$124.60K
Accounting: \$122.65K

Revised Salary by Department_Name



IT: \$27.6M
Sales: \$17.1M
Engineering: \$16.7M

Count of Employee_ID by Department_Name



Detailed employee counts for each department.