

HR ANALYTICS DASHBOARD

Education

Employee Count

1,470

Attrition Count

237

Attrition Rate

16.12%

Active Employee

1,233

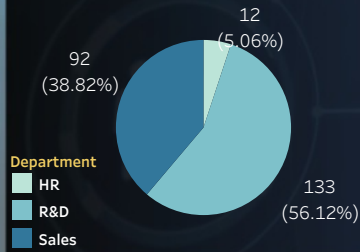
Avg. Age

37

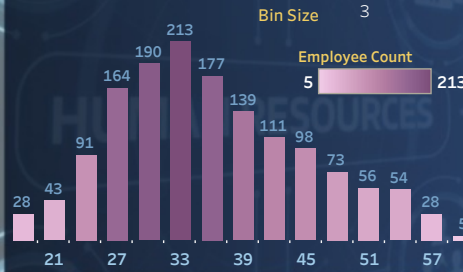
Attrition by Gender



Department by Attrition



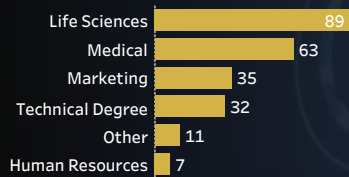
No of Employee by Age Group



Job Satisfaction Rating

Job Role	Job Satisfaction				Grand..
	1	2	3	4	
Healthcare R..	26	19	43	43	131
Human Reso..	10	16	13	13	52
Laboratory T..	56	48	75	80	259
Manager	21	21	27	33	102
Manufacturi..	26	32	49	38	145
Research Dir..	15	16	27	22	80
Research Sci..	54	53	90	95	292
Sales Executi..	69	54	91	112	326
Sales Repres..	12	21	27	23	83
Grand Total	289	280	442	459	1,470

Education Field wise Attrition



Attrition Rate by Gender by Different Age Group

