

HR ANALYTICS DASHBOARD

Laboratory...

Research...

Sales...

Employee Count

1470

Attrition

237

Attrition Rate

16.1%

Average Age

37

Average Income

6.5K

Avg. yrs at company

7.0

Attrition by Age

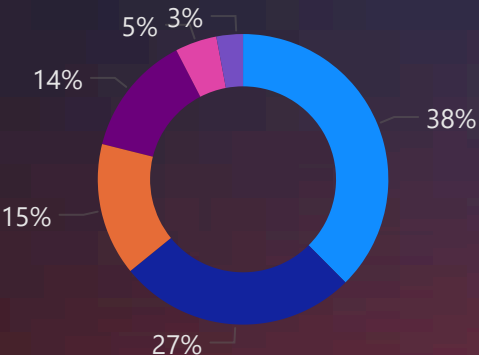
Male

Female

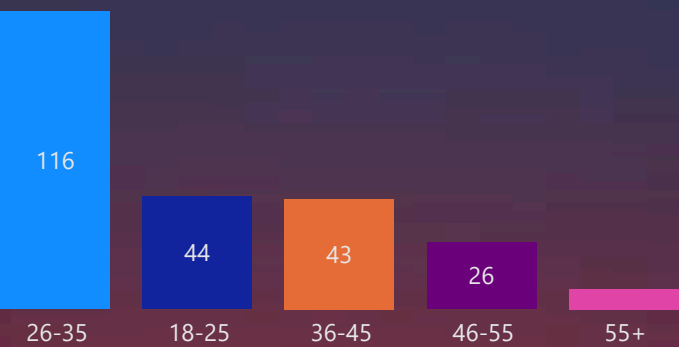
150

87

Attrition by Education



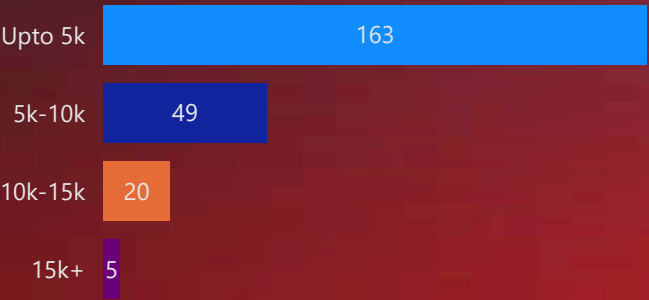
Attrition by Age



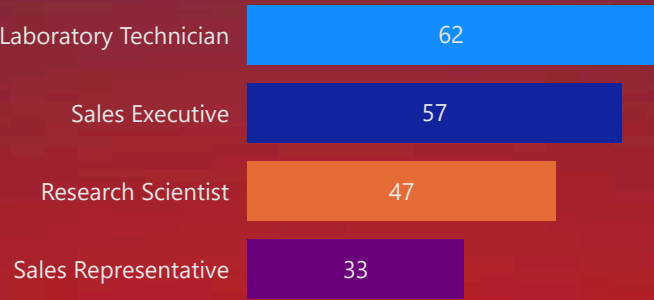
Attrition by Job Satisfaction

JobRole	1	2	3	4	Total
Sales Representative	7	10	9	7	33
Sales Executive	16	9	18	14	57
Research Scientist	13	10	15	9	47
Research Director	0	1	1	0	2
Manufacturing Director	2	2	4	2	10
Manager	1	2	1	1	5
Laboratory Technician	20	8	21	13	62
Human Resources	5	2	3	2	12
Total	66	46	73	52	237

Attrition by Income



Attrition by Job Role



Attrition by Yrs.

