

Super store sales dashboard

Region

Central

East

South

West

Sales

1,566K

quantity

22.3K

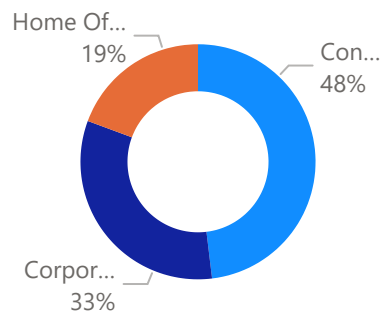
profit

175K

avg days to deliver

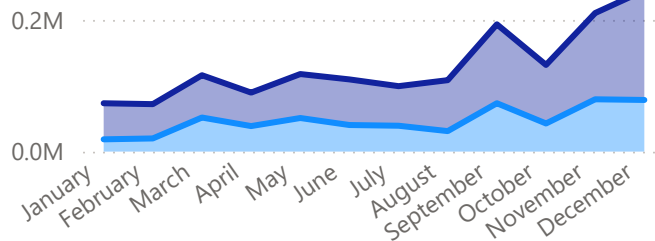
4

Sales by Segment

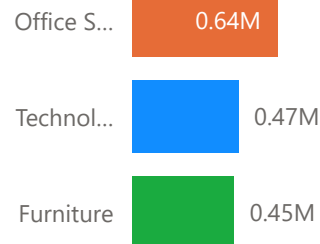


Monthly sales by YoY

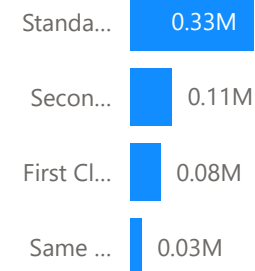
Year ● 2019 ● 2020



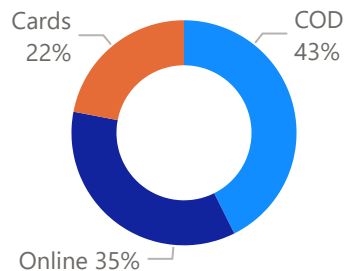
Sales by Category



Sales by Ship mode

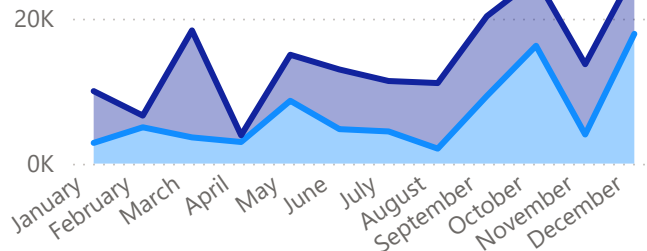


Sales by payment mode

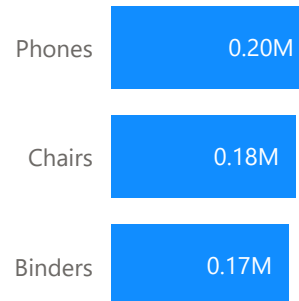


Monthly profit by YoY

Year ● 2019 ● 2020



Sales by Sub-Category



Sales and Profit by State

