

Credit Card Customer Report

Total Revenue

55.3M

Total Interest

7.8M

Tr. Amount

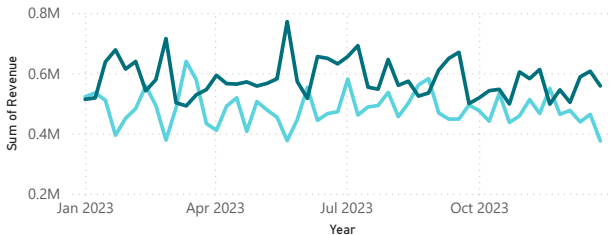
576M

Tr. Count

656K

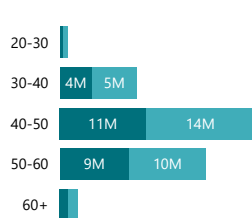
Sum of Revenue by Year, Quarter, Month, Day and gender

gender F M



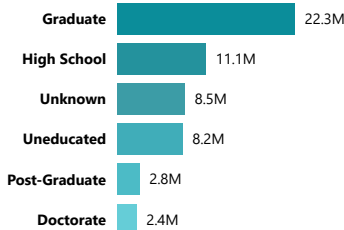
Revenue by Age and Gender

gender F M

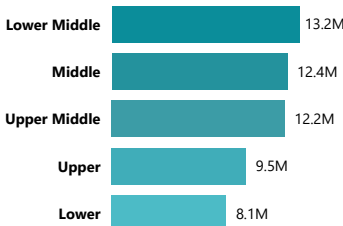


Customer Job	Income	Interest Earned	Revenue
Businessman	186959919	25,39,390.31	17387832
White-collar	103930055	14,41,073.93	10114656
Govt	88773989	11,60,016.37	8111701
Selfemployeed	75313288	11,19,741.81	8261758
Blue-collar	72262158	9,52,800.57	6904279
Retirees	48675030	6,30,359.24	4535184
Total	575914439	78,43,382.23	55315410

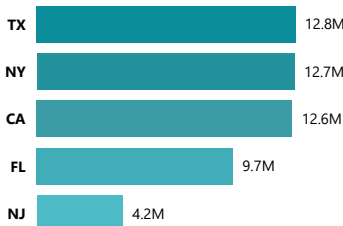
Revenue by education_level



Revenue by education_level



Revenue by education_level



Revenue by education_level

