

Credit Card Transaction Report

Revenue
55M

Total Interest
7.84M

Amount
45M

Count
656K

F

M

Week_Start_Date

All

Q4

Q3

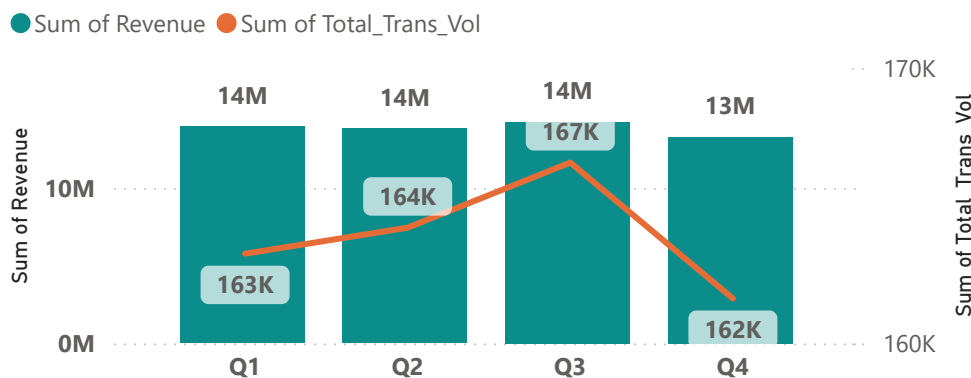
Q2

Q1

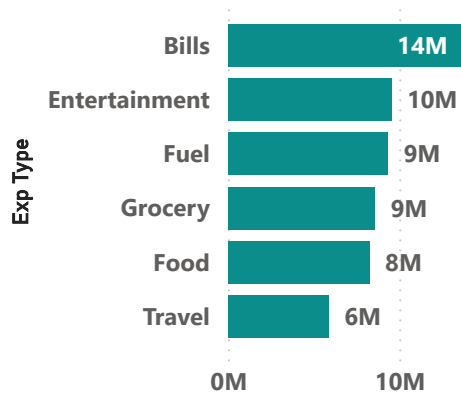
Card_Category	Sum of Revenue	Sum of Total_Trans_Amt	Sum of Interest_Earned
---------------	----------------	------------------------	------------------------

Blue	46139398	36957875	64,95,887.74
Gold	2454072	2024078	3,73,784.16
Platinum	1135608	953314	1,61,629.05
Silver	5586332	4586746	8,12,081.28
Total	55315410	44522013	78,43,382.23

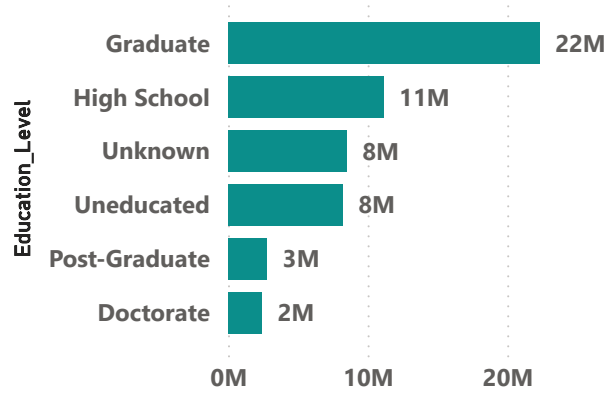
Revenue and Total Trans Count



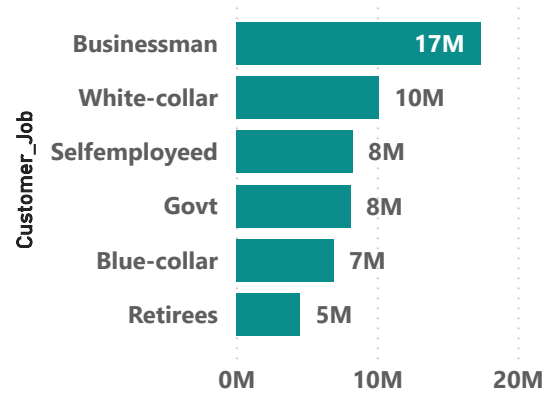
Sum of Revenue by Exp Type



Sum of Revenue by Education_Level



Sum of Revenue by Customer_Job



Sum of Revenue by Card_Category

