

# ORDER REPORT

Region

☒ SegmentRow ID

Type to search

☒ Consumer25.6M

☒ Corporate15.5M

☒ Home Office8.9M

☒ CategoryRow ID

Type to search

☒ Office Suppli...30M

☒ Furniture10.7M

☒ Technology9.2M

☒ Ship Mo...Row ID

Type to search

☒ Standard Cl...30.1M

☒ Second Class9.6M

☒ First Class7.5M



# Of Orders

9,994



# Of Customers

793



# Of State

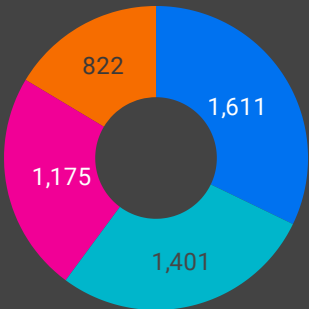
49



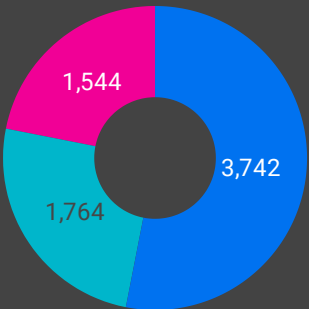
# Of Categories

3

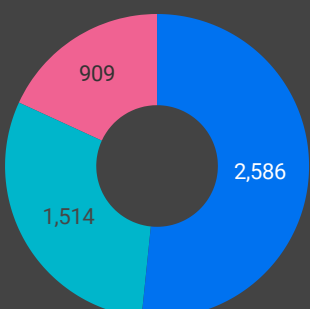
# Of Orders by Region



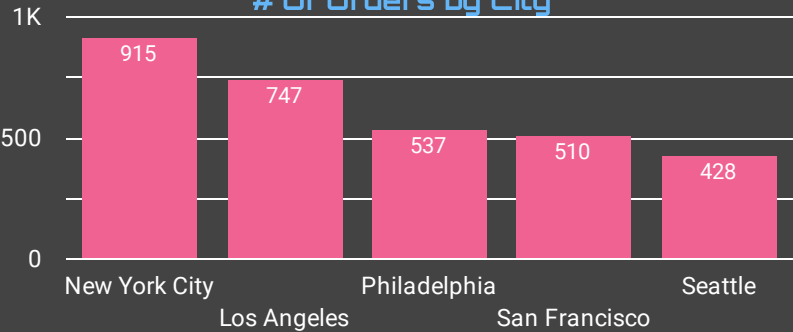
# Of Orders by Category



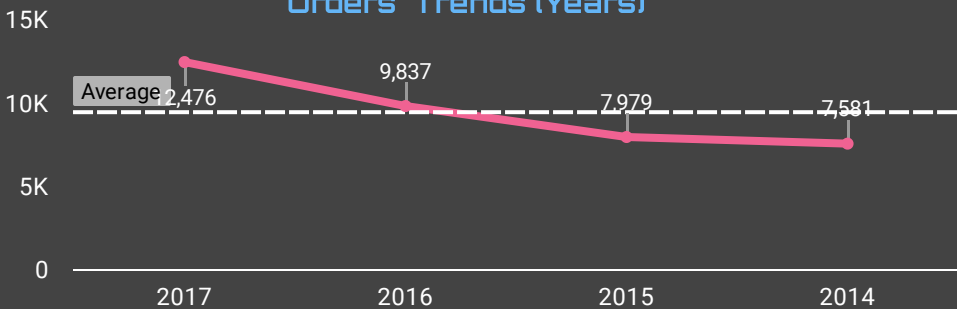
# Of Orders by Segment



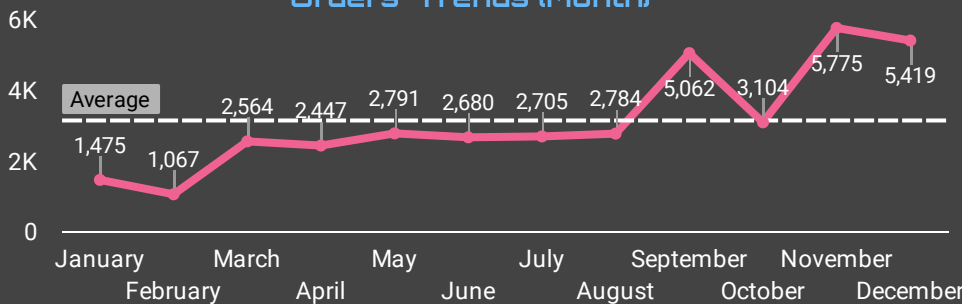
# Of Orders by City



Orders Trends (Years)



Orders Trends (Month)



Order Dat...	Order ID	Quantity	State	Region	Quantity	Customer ID	Quantity
Dec 30, 2017	CA-2017-1...	<div></div>	California	West	<div></div>	JD-15895	<div></div>
Dec 30, 2017	CA-2017-1...	<div></div>	New York	East	<div></div>	WB-21850	<div></div>
Dec 30, 2017	CA-2017-1...	<div></div>	Texas	Central	<div></div>	JL-15835	<div></div>
Dec 30, 2017	CA-2017-1...	<div></div>	Pennsylvania	East	<div></div>	PP-18955	<div></div>

1 - 100 / 5009



1 - 49 / 49



1 - 100 / 793

