

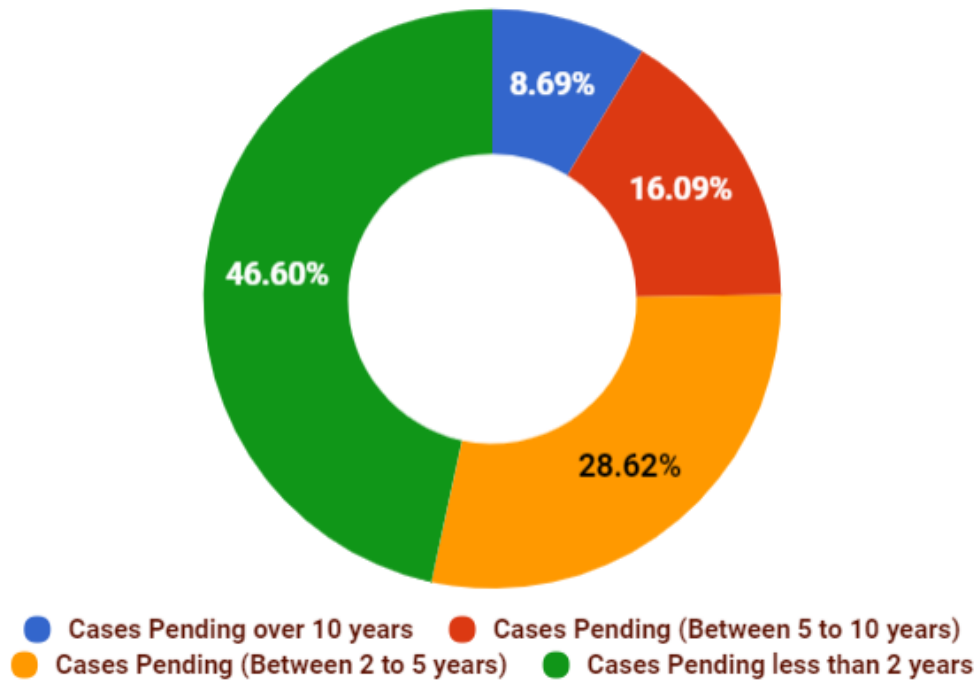
Case Study: Pending Law Cases(INDIA)

Niranjan Singh

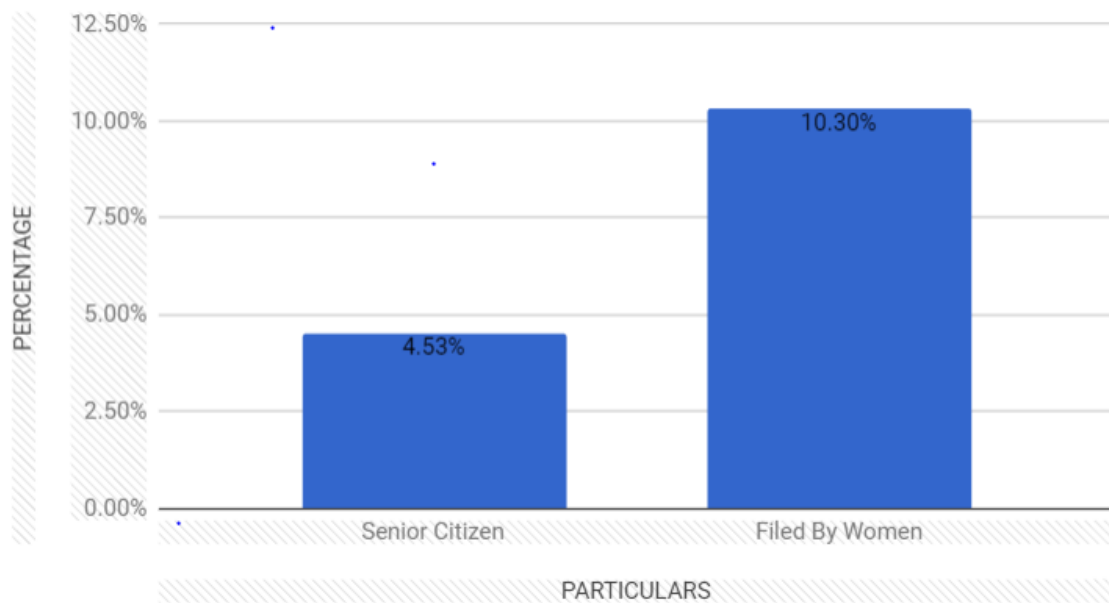
bnjan_raj@yahoo.co.in

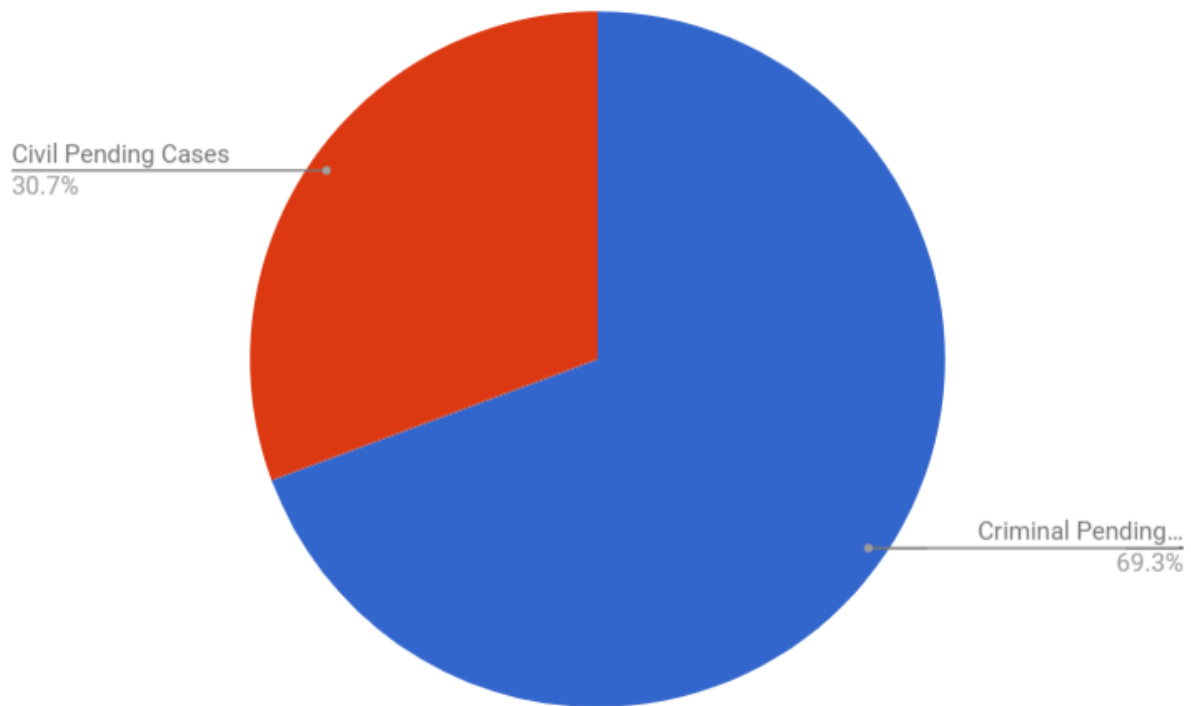
SUMMARY REPORT ON INDIAN COURT CASES				
PARTICULARS	CIVIL CASES	CRIMINAL CASES	TOTAL CASES	PERCENTAGE
Cases Disposed In Last Month	287540	831423	1118963	
Cases Filed In Last Month	270546	958290	1228836	
Cases Disposed In Last Month(more than 10 years old)	24863	33522	58385	
Pre-Registration				
Cases-Under Objection	7936	7930	15866	
Cases- Under Rejection	91	277	368	
Cases-Pending Registration	267457	467014	734425	
Pending Cases				
Cases Pending over 10 years	596363	1668728	2265091	8.69%
Cases Pending (Between 5 to 10 years)	1201408	2994058	4195466	16.09%
Cases Pending (Between 2 to 5 years)	2434542	5027788	7462330	28.62%
Cases Pending less than 2 years	3759043	8390845	12149888	46.60%
Total Pending Cases	7991356	18081419	26072775	100.00%
Category Wise Pending Cases				
Senior Citizen	917677	264680	1182353	4.53%
Filed By Women	1337671	1346708	2684377	10.30%
Monitoring Alert				
Cases Listed Today	71761	225289	297050	1.14%
Undated cases	316037	734506	1050543	4.03%
Excessive Dated Cases (More than 3 Months)	376379	2177515	2553894	9.80%
Total Judge / Court			18558	

Pending Cases

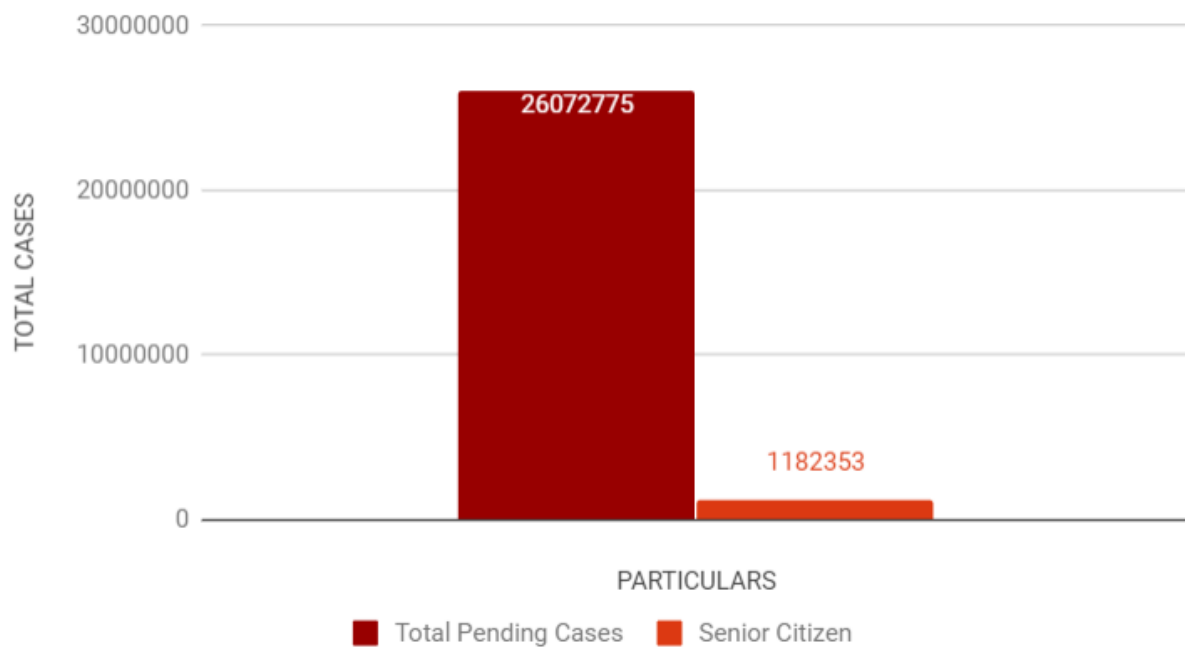


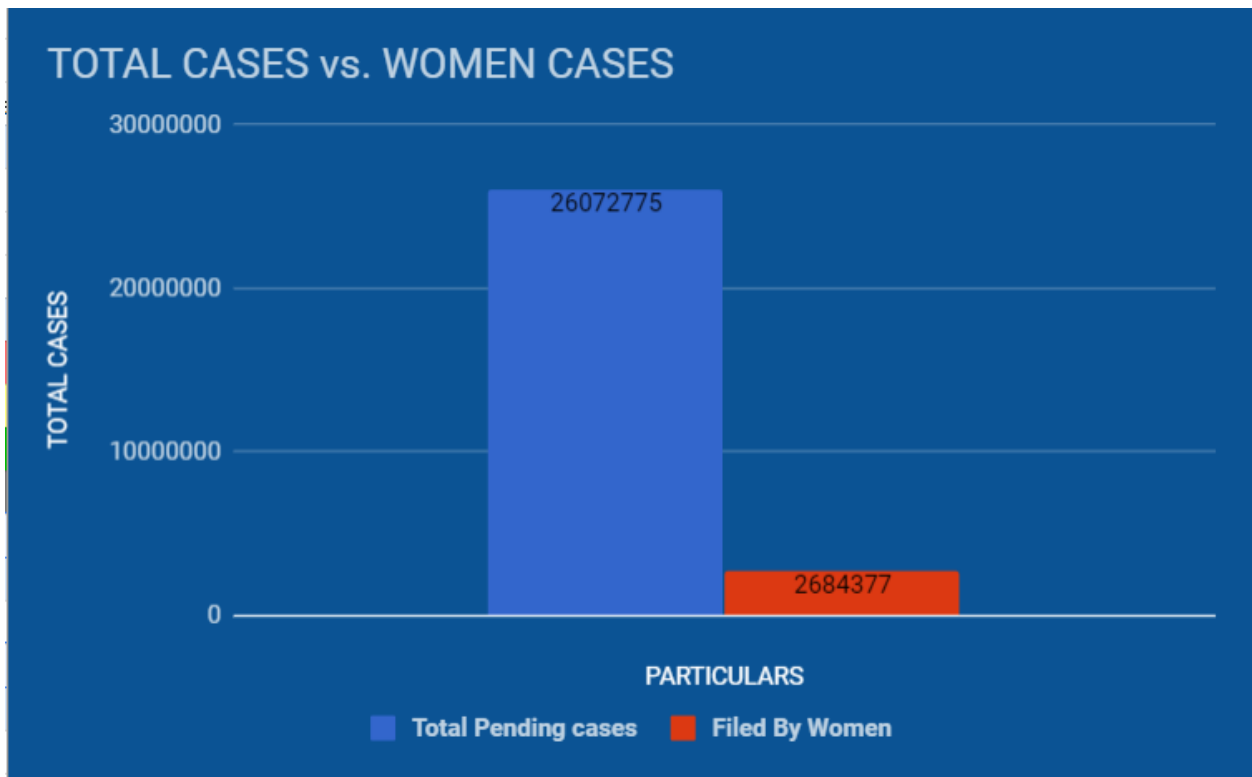
Category Wise Pending Cases





TOTAL PENDING CASES vs. SENIOR CITIZEN CASE





Analysis:

Pending Cases Facts:

1. **Data shows higher number of criminal cases filed.**
2. **Number of judges per pending case is .07117769397.**

An approach For Pending Cases Resolution :

1. **Fast track court required.**
2. **Number of pending cases per judge 1405.**
3. **Requirement:Atleast 10 times more judge(As per Date).**
4. **Clean signal for Law Enforcement Government Authorities to maintain the criminal activities.**

Note :Above figures are on the basis of available data

http://njdg.ecourts.gov.in/njdg_public/main.php