

# blinkit

India's Last Minute App

## Filter Panel

Outlet Location

All

Outlet Size

All

Item Type

All

\$1.20M

TOTAL SALES

\$141

AVERAGE SALES

8523

NO OF ITEMS

3.9

AVERAGE OF RATING

Total Sales

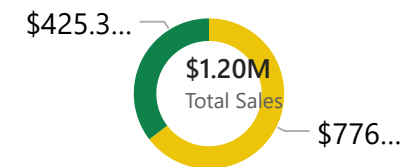
Avg Sales

No Of Items

Avg Rating

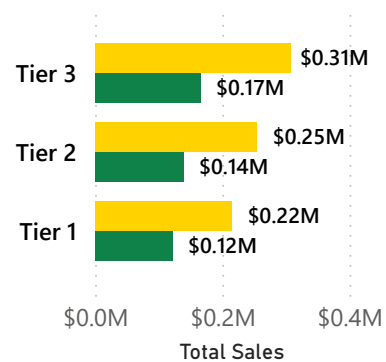
### Fat Content

Low Fat Regular

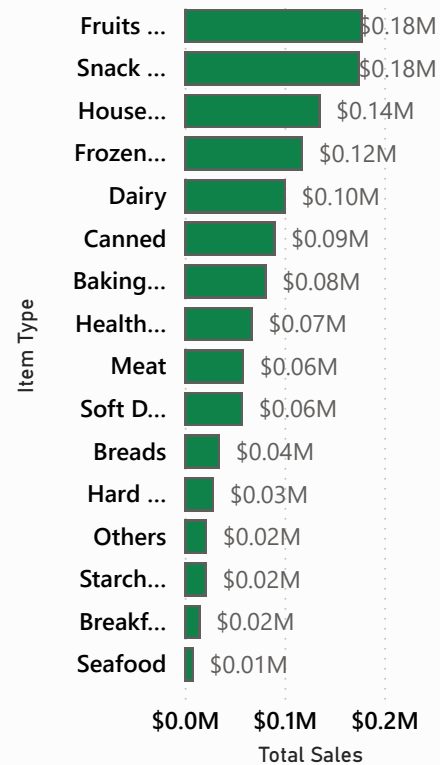


### Fat By Outlet

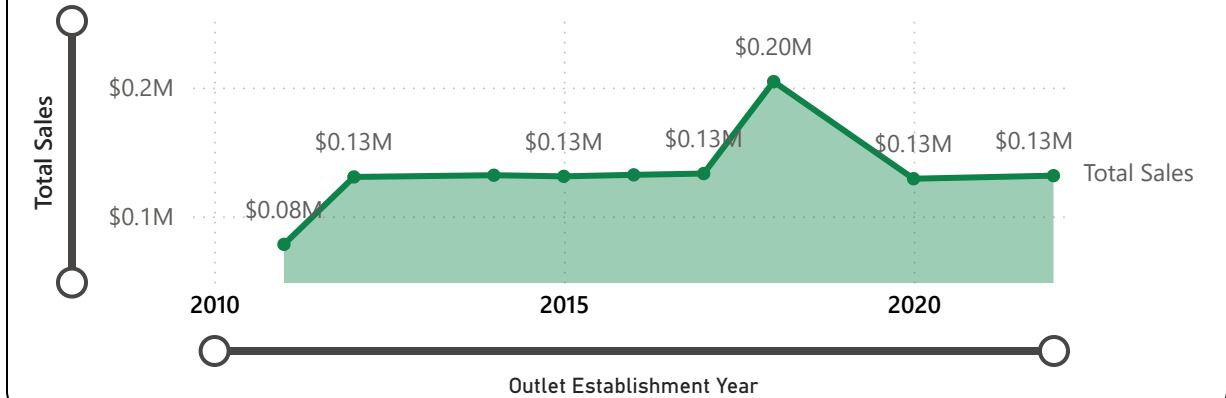
Ite... Low Fat Regular



### Item Type

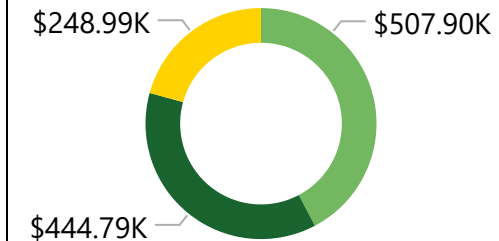


### Outlet Establishment

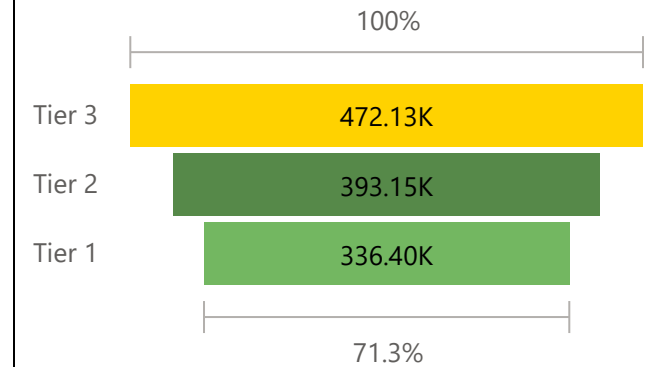


### Outlet Size

Medium Small High



### Outlet Location



### Outlet Type

Outlet Type	Total Sales	No Of Items	Avg Sales	Avg Rating
Grocery Store	\$151.94K	1083	\$140	3.9
Supermarket Type1	\$787.55K	5577	\$141	3.9
Supermarket Type2	\$131.48K	928	\$142	3.9
Supermarket Type3	\$130.71K	935	\$140	3.9