

Blinkit

India's Last Minute App

\$1.20M

TOTAL SALES



\$141

AVG SALES



8523

NO OF ITEMS



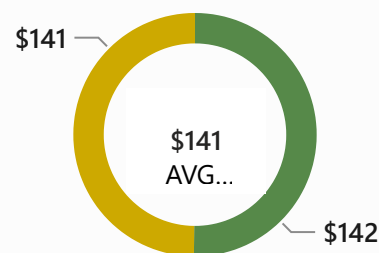
3.9

AVG RATINGS



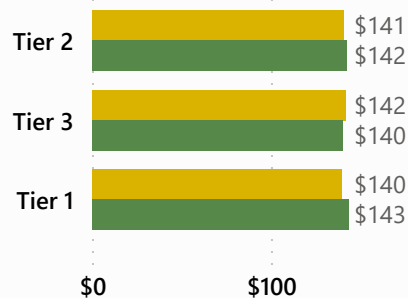
FAT CONTENT

Regular Low Fat

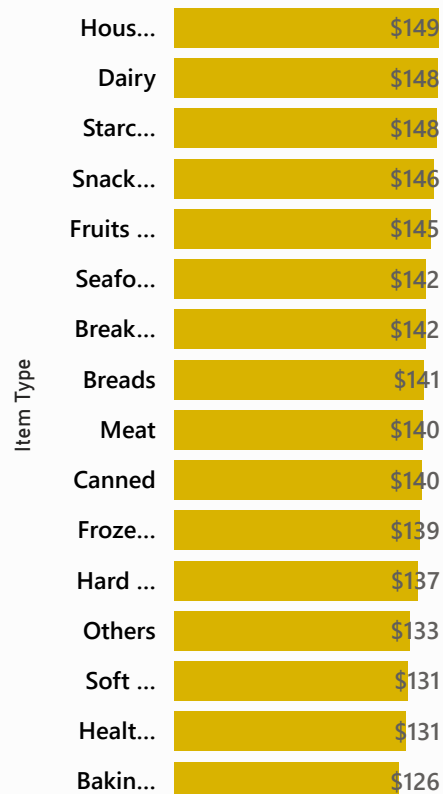


FAT by Outlet

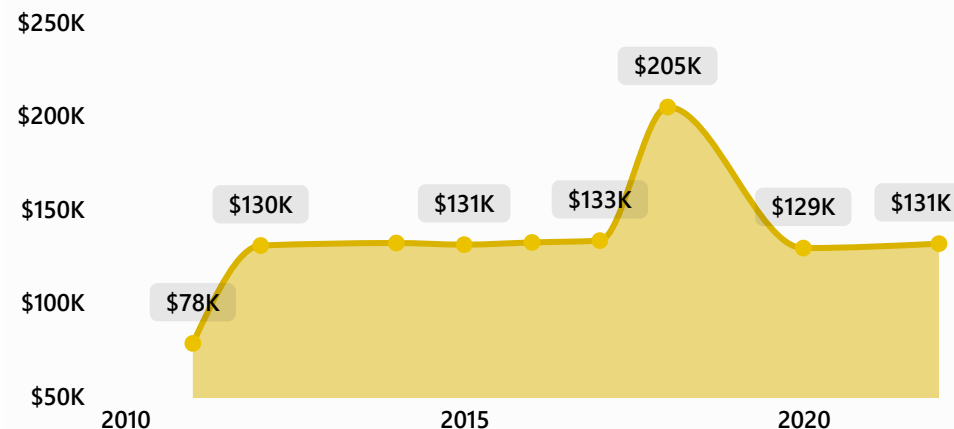
Low Fat Regular



ITEM TYPE

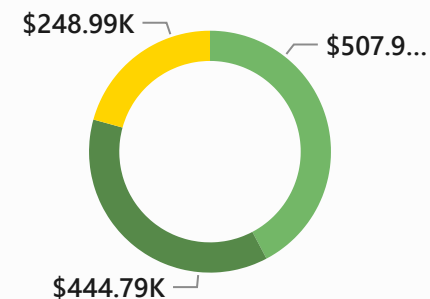


OUTLET ESTABLISHMENT

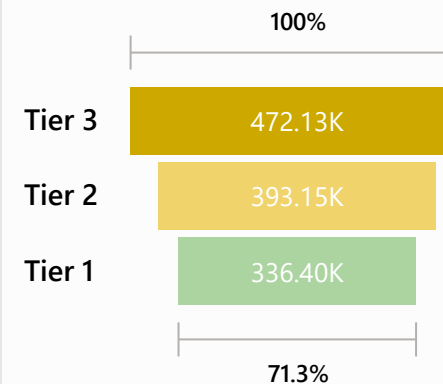


FAT CONTENT

Medium Small High



OUTLET LOCATION



Outlet Type	Total_Sales	NO_of_Items	AVG_Sales	Avg_Ra
Grocery Store	\$1,51,939.15	1083	\$140	
Supermarket Type1	\$7,87,549.89	5577	\$141	
Supermarket Type2	\$1,31,477.78	928	\$142	
Supermarket Type3	\$1,30,714.67	935	\$140	
Total	\$12,01,681.49	8523	\$141	