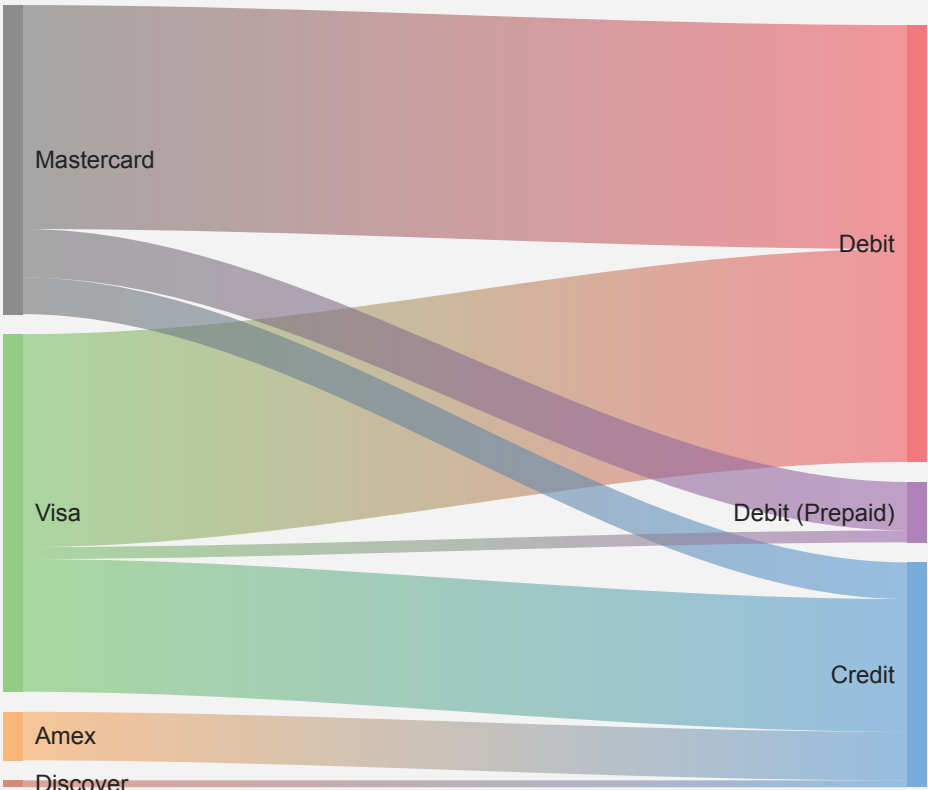
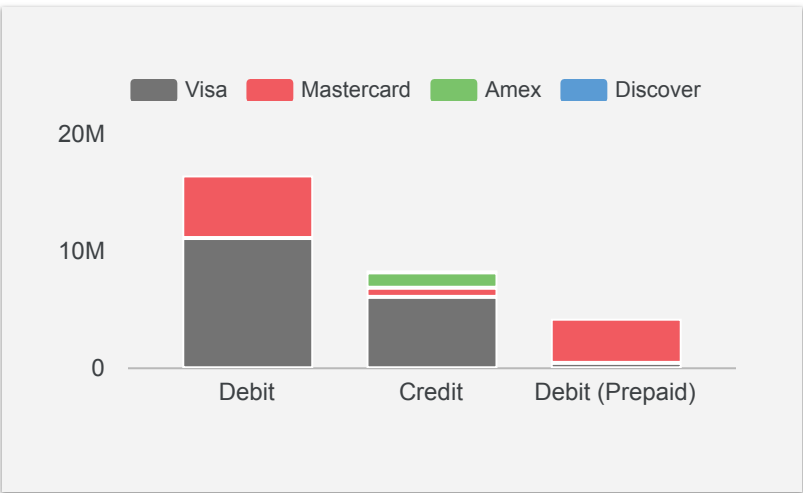
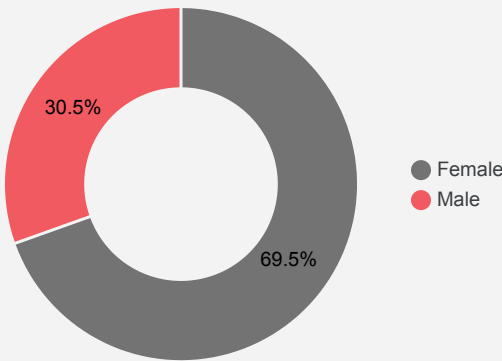


# Indonesian's User Behavior Tracker

Card Trends



Transaction Percentage by Gender



Transaction Details

Total Transaction

729

Total Unique User

76

Max Repeat

104

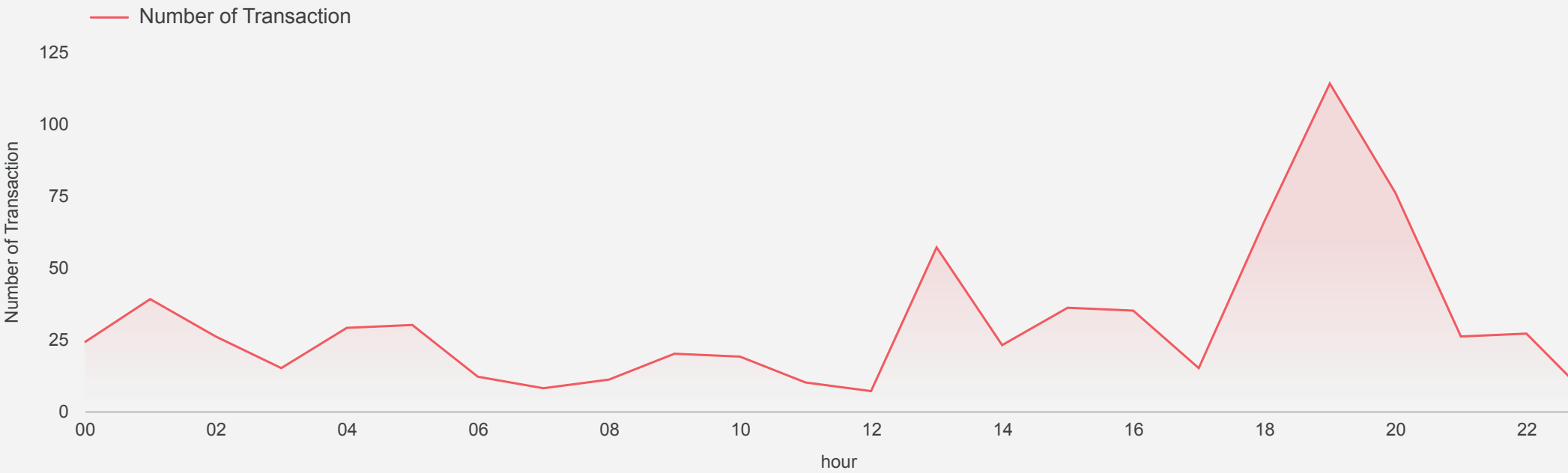
Min Repeat

0

Average Repeat

29

Transaction Pattern by Time



Brand	Type	Transaction Value ▾	Number of Transaction	Positive Transaction	Negative Transaction	Per Capita Income
1... Visa	Debit	34.38%	29.49%	13,700.47	-3,498	50,969.93
2... Mastercard	Debit	24.65%	31%	9,542.27	-2,226	23,660.47
3... Visa	Credit	16.4%	18.38%	6,205.61	-1,339	44,243.96
4... Amex	Credit	7.9%	6.72%	3,239.17	-896	26,797.8
5... Mastercard	Debit (Prepaid)	7.78%	6.72%	3,113.9	-804	77,105.65
6... Mastercard	Credit	5.79%	5.08%	2,282.48	-564	21,071.62
7... Visa	Debit (Prepaid)	2.43%	1.65%	931.47	-210	23,910
8... Discover	Credit	0.68%	0.96%	200.37	0	15,967.14