



### Sales Report

Selecione a data

01/09/2013

01/12/2014



118,73 Mi

Soma de Sales

1,13 Mi

Soma de Units Sold

9,21 Mi

Soma de Discounts

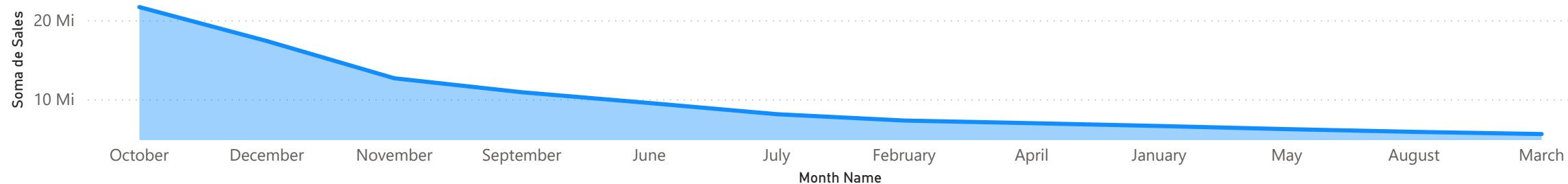
9,21 Mi

Soma de Discounts

101,83 Mi

Soma de COGS

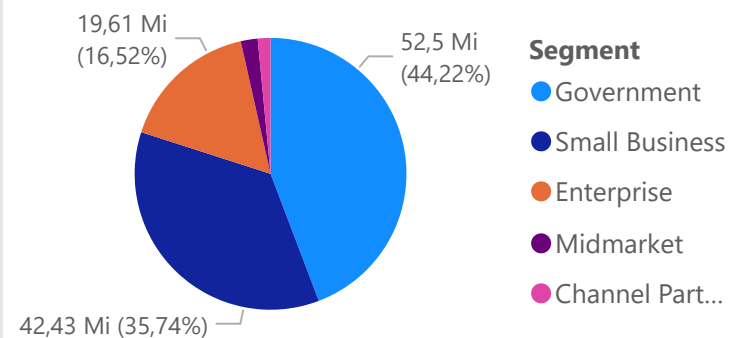
#### Soma de Sales por Month Name



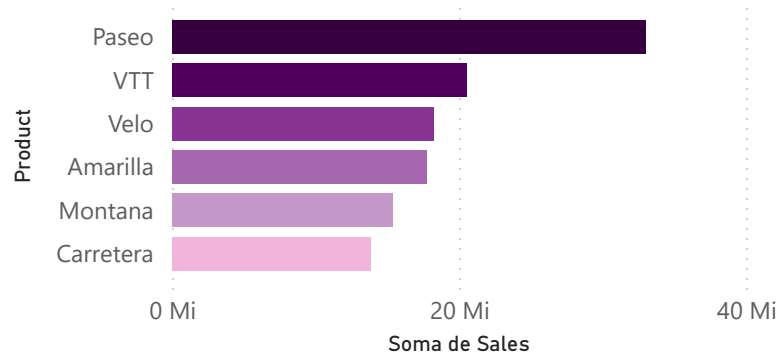
#### Sales x Segment

Bar Chart

Pie Chart




#### Sales x Product



#### Sales x Country Treemap

Treemap

Funil





### Report de Lucro Detalhado

2013

2014

Ano

2014

Country

**Soma de Profit**  
13.015.237,75

**2014**  
13.015.237,75

Canada  
2.725.557,11

France  
2.969.688,61

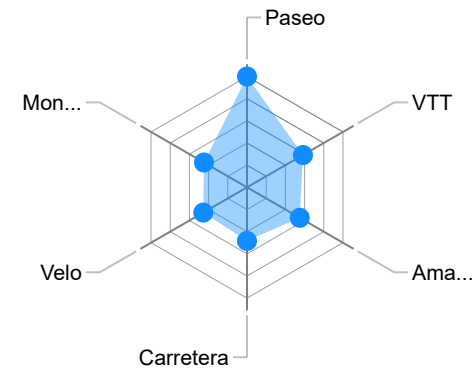
Germany  
2.562.169,35

Mexico  
2.314.852,85


United States of Ameri...  
2.442.969,84

#### Soma de Profit por Product

Axis ● Soma de Profit



#### Soma de Profit por Segment



#### Soma de Profit por Trimestre

● Aumentar ● Diminuir ● Total

